

A screenshot of a web browser window. The address bar at the top displays "http://bigbucks.com". The main content area has a white background and is enclosed in a black border. At the top center, the text "BigBucks" is displayed in a large, bold, black font. Below this, centered, is a white rectangular box with a black border. Inside this box is a login form consisting of five input fields, each with a label to its left: "First Name", "Last Name", "User Name", "Password", and "Re Password". Each input field is a simple white rectangle with a thin black border. Below the input fields is a black rectangular button with the word "Submit" in white text.

A screenshot of a web browser window. The title bar says "A Web Page". The address bar shows "https://bigbucks.com". The page content features the text "BigBucks" in a large, bold, black font. Below this text is a rectangular box containing a login form. The form has three elements: a text input field labeled "User name", a password input field labeled "Password", and a "Submit" button. Below the "Submit" button is a link that says "Sign Up".

The screenshot shows a web browser window with the address bar displaying 'https://bigbucks.com'. The page title is 'A Web Page'. The main content area features the 'BigBucks' logo, a greeting 'Hello John Smith', and a 'Sign Out' link. A sidebar on the left contains links to 'View Account Summary', 'View Recent Transactions', 'View Portfolio', 'View Charts', 'Transfer Fund', and 'Trade Stocks'. At the bottom, there are three buttons: 'View Account Details', 'Account number', and 'GO'.

The screenshot shows a web browser window titled "A Web Page". The address bar contains "https://bigbucks.com". The page has a navigation menu on the left with links: "View Account Summary", "View Recent Transactions", "View Portfolio", "View Charts", "Download Fund", and "Trade Stocks". The main header area displays "BigBucks" in large blue font, followed by the user name "Hello John Smith" and a "Sign Out" link. Below the header are four buttons: "After", "Before", "Fund", and "Cancel". A table follows with columns labeled "Transaction ID", "Transaction Time", "Account B", "Order", and "Amount". The table has five rows, all of which are greyed out.

http://bigbucks.com

Sign Off

BigBucks

View Charts


View Account Summary
View Recent Transactions
View Portfolio
View Charts
Transfer Fund
Trade Stocks


Choose Block Symbol

Choose Graph Type

Block Price Line Chart

Submit

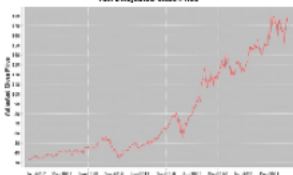



[Sign Off](#)

[View Account Summary](#)
[View Recent Transactions](#)
[View Portfolio](#)
[View Charts](#)
[Transfer Fund](#)
[Trade Alerts](#)

View Charts

APR Adjusted Close Price



The screenshot shows a web browser window with the address bar displaying "http://bigbucks.com". The page has a light gray header with the text "A Web Page". On the left is a sidebar with a white background and a gray border, containing a list of links: "View Account Summary", "View Research Transactions", "View Portfolio", "View Charts", "Transfer Fund", and "Trade Stocks". The main content area has a white background and a gray border. It features a large "BigBucks" logo, a "Sign Out" link, and a heading "Your Sharpe Ratio is". Below this is a section titled "Portfolio" containing a table with 4 columns: "Account ID", "Stock Symbol", "Stock Amount", and "Average Cost". The table has 5 rows, with the first row containing data and the subsequent rows being empty.

http://bigbucks.com

A Web Page

Sign Out

BigBucks

Your Sharpe Ratio is

Portfolio

Account ID	Stock Symbol	Stock Amount	Average Cost
1	GOOG	100	250
2	GOOG	100	250
3	GOOG	100	250
4	GOOG	100	250
5	GOOG	100	250

The screenshot shows a web browser window with the address bar displaying "http://www.bigbucks.com". The page has a white background with a blue header bar. On the left, a sidebar contains a list of navigation links: "View Account Summary", "View Recent Transactions", "View Portfolio", "View Charts", "Transfer Fund", and "Trade Stocks". The main content area features the "BigBucks" logo in a large, bold, serif font, with the tagline "Transfer Funds" below it. To the right of the logo is a "Sign Off" link. Below the logo is a login form with two input fields: "From Account:" and "To Account:". To the right of these fields are two "account number" labels, each followed by a small downward arrow icon. Below the "To Account:" field is a "Transfer" button. At the bottom of the form is a "Transfer History" link.

The screenshot shows a web browser window with the address bar displaying 'https://bigbucks.com'. The page title is 'BigBucks'. The main content area displays 'Transfer Funds' in a large, bold font, followed by 'Transfer Funds Success !' in a smaller font. On the right side, there is a 'Sign Out' link. On the left side, there is a vertical navigation menu with links: 'View Account Balance', 'View Recent Transactions', 'View Profile', 'View Charts', 'Transfer Fund', and 'Trade Stocks'. The browser's address bar also shows a search icon and a refresh icon.

A Web Page

https://bigbucks.cs.cmu.edu/

Sign Out

View Account Balance
View Recent Transactions
View Charts
Transfer Fund
Trade Stocks

BigBucks

Trade Stocks

Stock Symbol	Position	Amount
AAPL		

Submit

A screenshot of a web browser window. The address bar shows 'A Web Page' and the URL 'https://bigbucks.com'. The page content includes a sidebar with links: 'View Account Summary', 'View Recent Transactions', 'View Portfolio', 'View Charts', 'Transfer Fund', and 'Trade Stocks'. The main content area displays 'BigBucks' in large bold text, followed by 'Trade Stocks' and 'Trade Stocks Success!'. A 'Sign Out' link is visible in the top right corner.

A screenshot of a web browser displaying the "BigBucks" website. The browser's address bar shows the URL "https://bigbucks.com/". The page has a light blue header with the "BigBucks" logo and a "Sign Out" link. On the left, there is a vertical navigation menu with links: "View Account Summary", "View Rewards Transactions", "View Portfolio", "View Charts", "Download Excel", and "Enable Alerts". The main content area features the text "Hello John Smith" and a login section with two input fields labeled "After" and "Before", each followed by a "Submit" button. Below this is a table with five columns: "Transaction ID", "Transaction Time", "Amount \$", "Asset", and "Amount". The table contains several empty rows, suggesting a list of transactions.

A web browser window displaying a mockup of a personal finance application. The browser's address bar shows the URL `http://localhost:3000/`. The application interface includes a sidebar on the left with a dark blue header and a list of links: [View Account Summary](#), [View Recent Transactions](#), [View Portfolio](#), [View Charts](#), [Transfer Fund](#), and [Create Profile](#). The main content area has a light blue header with the text "Hello John Smith" and a "Sign Out" link. Below the header, there are two tables. The first table is titled "All Most Recent Transactions" and has columns for "Account Name", "Date", "Position", and "Balance". It contains 5 rows of placeholder data. The second table is titled "10 Most Recent Transactions" and has the same columns and placeholder data.