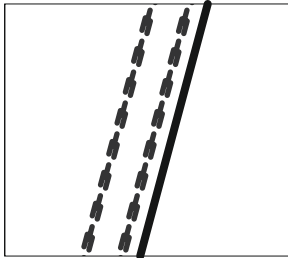


BRAND
BLUE BUDDHA

SEASON
SS-24

FABRIC	BHAGWAN	SORT NO.	MOLESKIN RFD	REMARK
FIT	SLIM FIT -915	INWARD	I-276	

CHAIN INSEAM



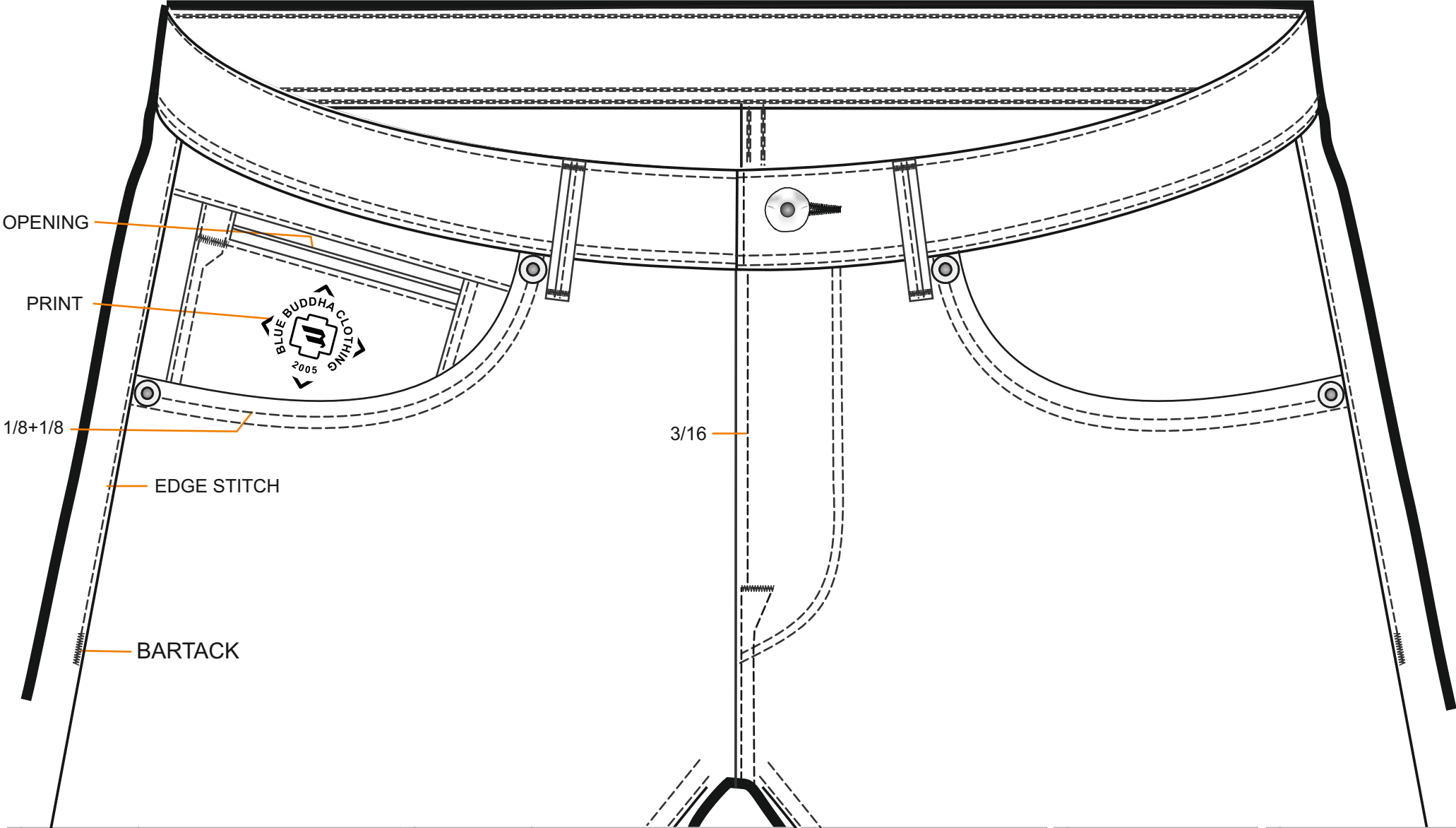
Thread # 1	RFD
Thread # 2	



BRAND
BLUE BUDDHA

SEASON
SS-24

FABRIC	BHAGWAN	SORT NO.	MOLESKIN RFD	REMARK
FIT	SLIM FIT -915	INWARD	I-276	

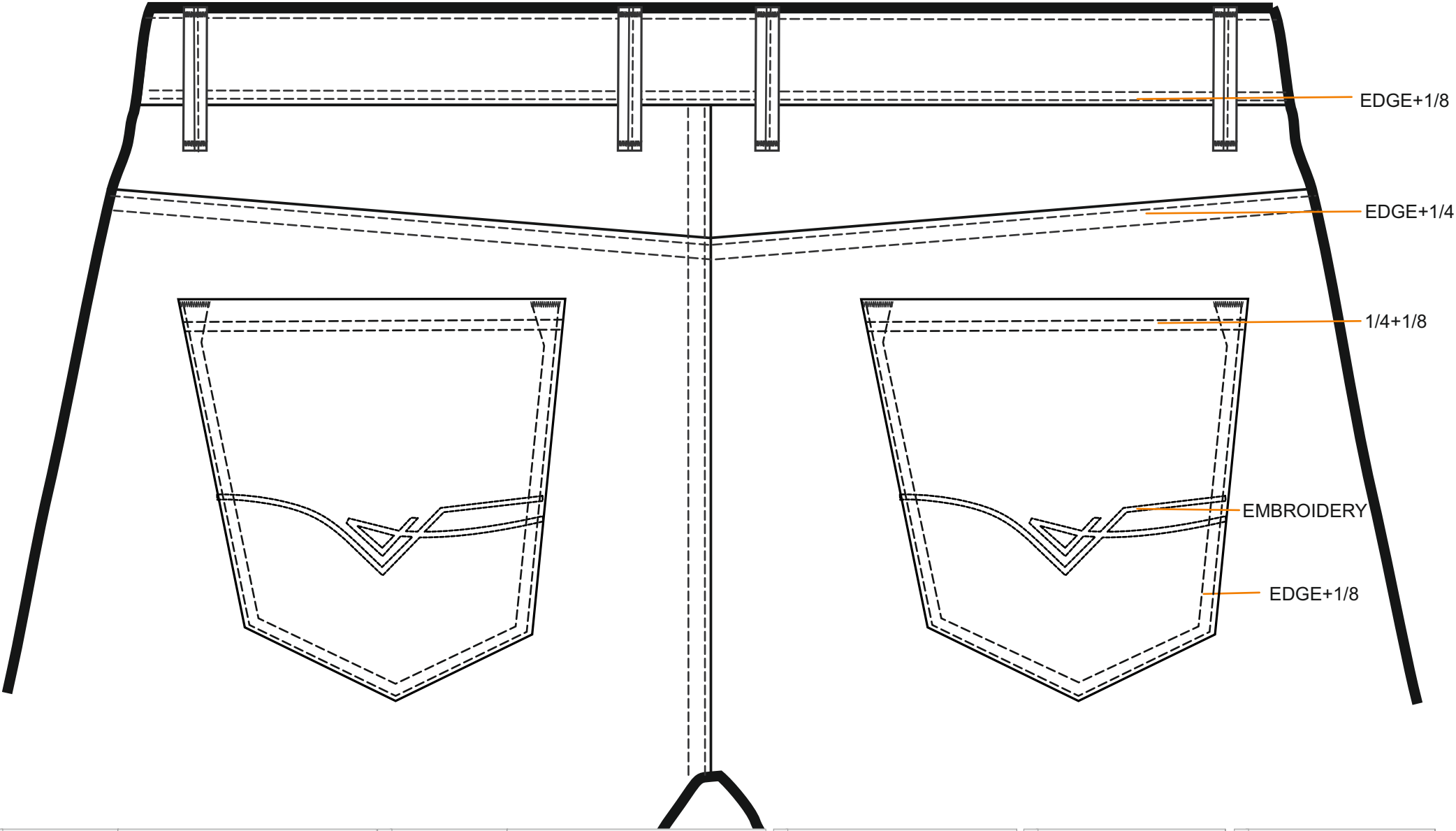















THREAD DETAILS	COMBO 1		COMBO 2	THREAD DETAILS	COMBO 1		COMBO 2	STITCH DETAILS	COMBO 1		COMBO 2	STITCH KEY	COMBO 1		COMBO 2
	Fabric / Wash tone														
	Thread # 1	RFD			Thread # 4				Lock stitch				SINGLE NEEDLE	SN	
	Thread # 2				Thread # 5				Saddle / thick stitch				DOUBLE NEEDLE	DN	
	Thread # 3				Bar tack Button hole Bottom Hem	As indicated			Space stitch				TRIPLE NEEDLE	TN	
								Bar-tack					EDGE STITCH	ES	
														EMBROIDERY	EMB
														BARTAK	BT

BRAND
BLUE BUDDHA












SEASON
SS-24

FABRIC	BHAGWAN	SORT NO.	MOLESKIN RFD	REMARK
FIT	SLIM FIT -915	INWARD	I-276	



		COMBO 1		COMBO 2				COMBO 1		COMBO 2				COMBO 1		COMBO 2				
THREAD DETAILS	Fabric / Wash tone					THREAD DETAILS	 Thread # 4					STITCH DETAILS	Lock stitch		STITCH KEY	SINGLE NEEDLE	SN	STITCH KEY	CHIAN STITCH	CS
	 Thread # 1	RFD			 Thread # 5								Saddle / thick stitch			DOUBLE NEEDLE	DN		SPLIT NEEDLE	SP
	 Thread # 2				 Bar tack		As indicated 						Space stitch			TRIPLE NEEDLE	TN		EMBROIDERY	EMB
	 Thread # 3				 Button hole								Bar-lack			EDGE STITCH	ES		BARTAK	BT
					 Bottom Hem															

BRAND BLUE BUDDHA	SEASON SS-24	FABRIC	BHAGWAN	SORT NO.	MOLESKIN RFD	REMARK
		FIT	SLIM FIT -915	INWARD	I-276	

STYLE	COMBO 1	COMBO 2	TRIMS		COMBO 1	COMBO 2	THREAD DETAILS		COMBO 1	COMBO 2
	INWARD	I-276		Button 1		.		Fabric / Wash tone		
	FIT	SLIM FIT-915		Button 2		.		 Thread # 1	RFD	
	FLY			Rivet 1		.		 Thread # 2		
	INNER BELT			Rivet 2		.		 Thread # 3		
	BELT PIPING			Rivet 3		.		 Thread # 4		
	INNER YOKE			Rivet 4		.		 Thread # 5		
	POCKETING			ID		.		Bar tack Button hole Bottom Hem		
	REMARK			BACK PATCH		.				
				OTHER		.				

ALL ARTWORK IN THIS PAGE ARE ACTUAL SIZE. (otherwise size is mentioned)

