

# blinkit

India's Last Minute App

Outlet Location Type

All

Outlet Size

All

Outlet Type

All

\$1.2M

Total Sales

9K

No Of Items

4

Avg Rating

\$141

Avg Sales

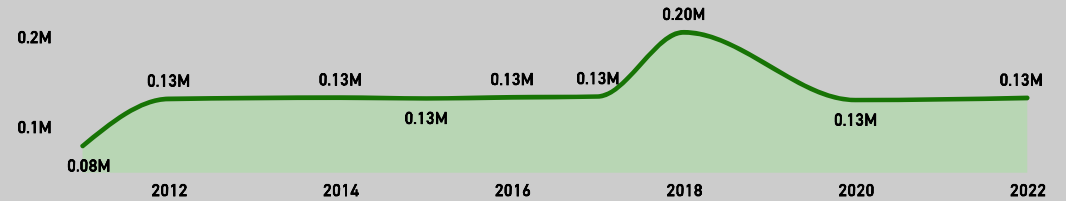
Total Sales

Avg Sales

No Of Items

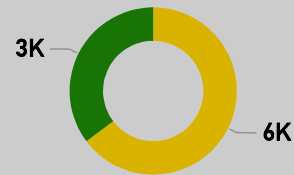
Avg Rating

Outlet Establishment



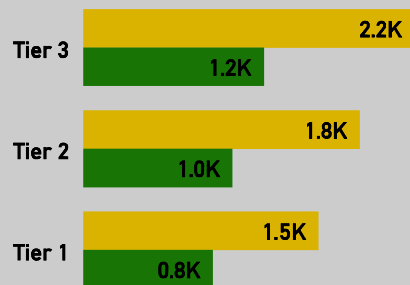
Fat Content

Low Fat Regular

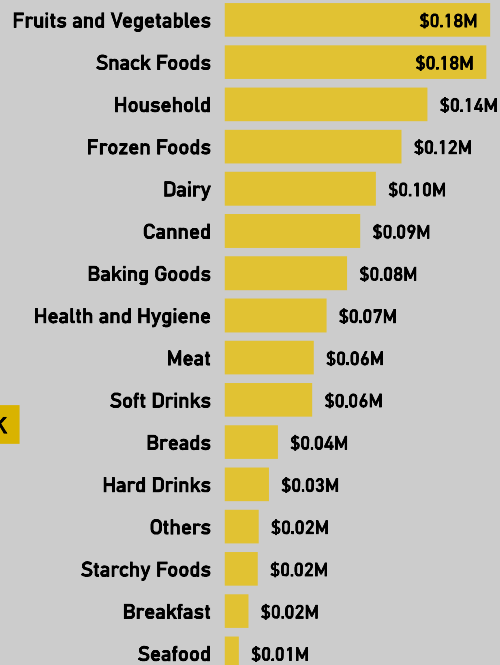


Fat By Outlet

Low Fat Regular

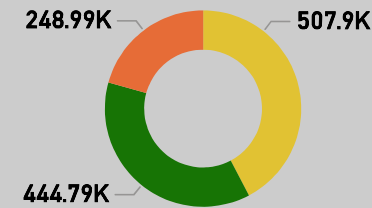


Item Type



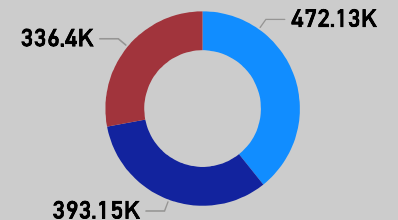
Fat Content

Medium Small High



Outlet Location

Tier 3 Tier 2 Tier 1



Outlet Type

Outlet Type	Total Sales	Avg Sales	No Of Items	Avg Rating	Item Visibility
Supermarket Type1	\$787.5K	\$141	5577	4	338.65
Grocery Store	\$151.9K	\$140	1083	4	113.57
Supermarket Type2	\$131.5K	\$142	928	4	56.62
Supermarket Type3	\$130.7K	\$140	935	4	54.80