

# Most Fuel-Efficient Cars from 2009 to 2023

Make

Model

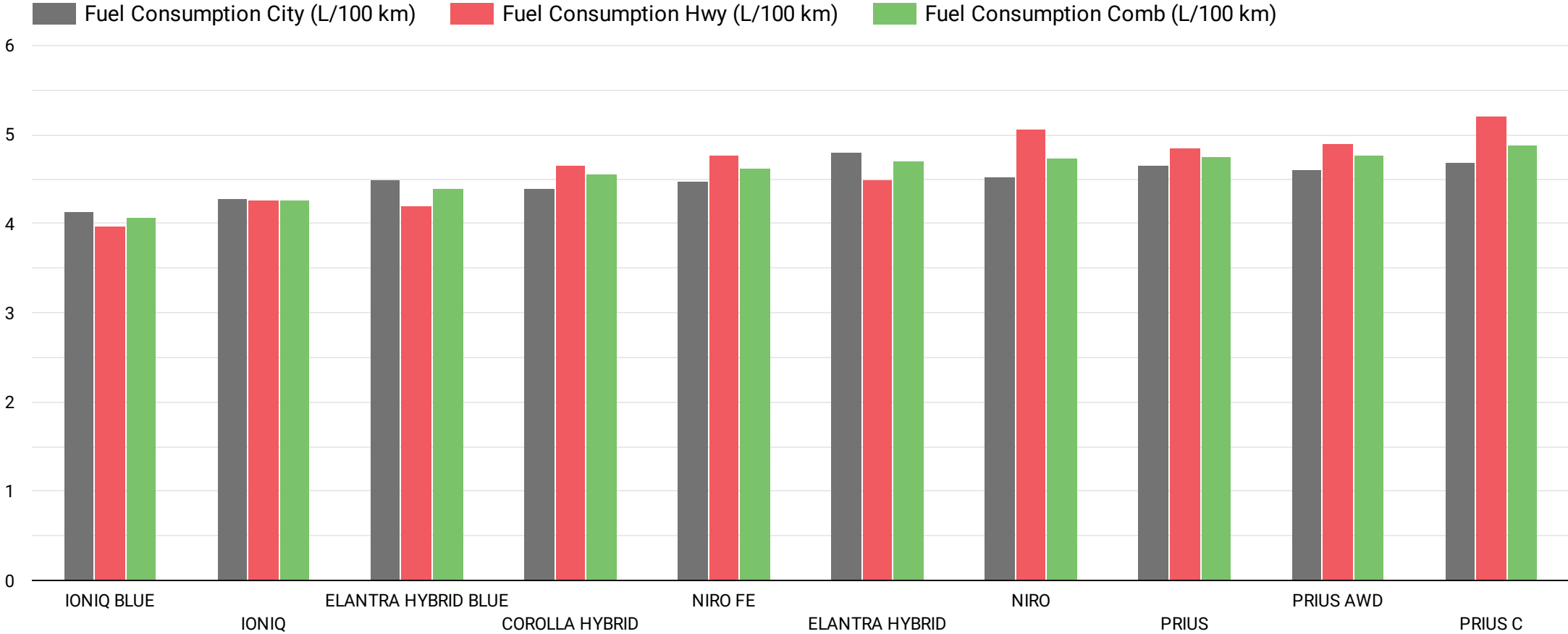
Vehicle Class

	Model	CO2 Emissio...	Smog Rating	CO2 Rating
1.	IONIQ BLUE	<div></div>	<div></div>	<div></div>
2.	IONIQ	<div></div>	<div></div>	<div></div>
3.	ELANTRA HYBRID BLUE	<div></div>	<div></div>	<div></div>
4.	PRIUS	<div></div>	<div></div>	<div></div>
5.	INSIGHT	<div></div>	<div></div>	<div></div>
6.	NIRO FE	<div></div>	<div></div>	<div></div>
7.	COROLLA HYBRID	<div></div>	<div></div>	<div></div>
8.	PRIUS C	<div></div>	<div></div>	<div></div>
9.	PRIUS AWD	<div></div>	<div></div>	<div></div>

1 - 100 / 3441

<

>



# EnerGuide for vehicles - A Looker Studio Dashboard


Model Year



Make



Model



Fuel Consumption Comb (L/100 km)

4.0

City

4.0

Highway

3.9

Fuel Consumption Comb (mpg)

11

Fuel Type

Premium gasoline




Annual Fuel Cost

0


For an annual distance of 20,000 km

**Fuel consumption** – This is a prominent combined fuel consumption rating and separate city and highway fuel consumption ratings in litres per 100 kilometres (L/100 km). The combined rating reflects 55% city and 45% highway driving.



CO2 Rating

9.0



Smog Rating

8.0

**CO2 and smog ratings** – Here are the vehicle's tailpipe emissions of carbon dioxide (CO2) and smog-forming pollutants rated on a scale from 1 (worst) to 10 (best). The CO2 emissions, in grams per km driven, are shown on the CO2 bar.