
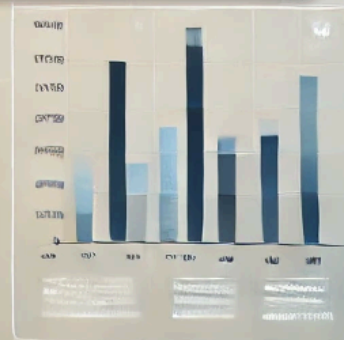


SHOPNEST STORE POWER-BI PROJECT

Product Overview

Sales Overview



71

Count of Product Category

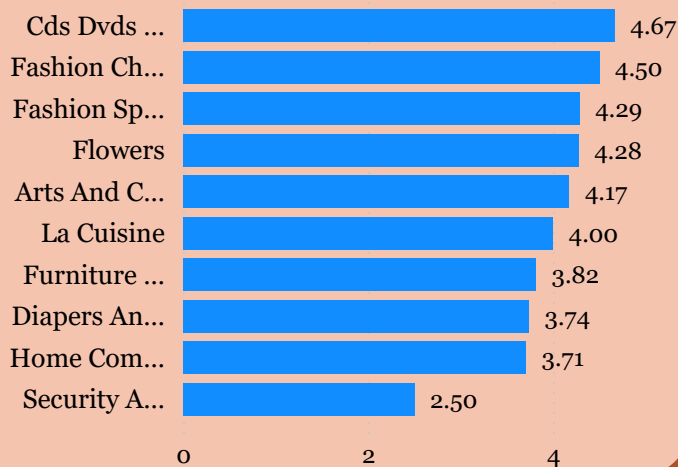
32.95K

Count of product_id

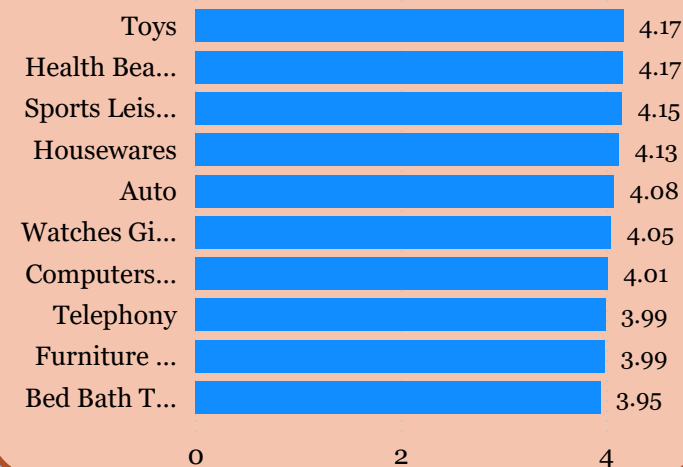
PRODUCT CATEGORY NAME

- ☐ Select all
- ☐ Agro Industry And Commerce
- ☐ Air Conditioning
- ☐ Art
- ☐ Arts And Craftmanship
- ☐ Audio
- ☐ Auto
- ☐ Baby
- ☐ Bed Bath Table

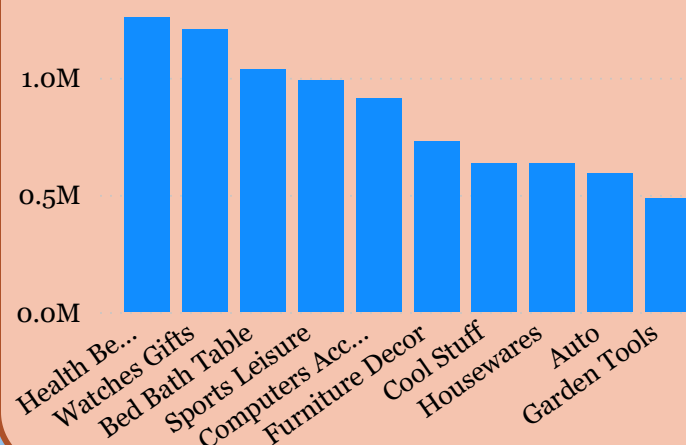
Lowest Rated Products



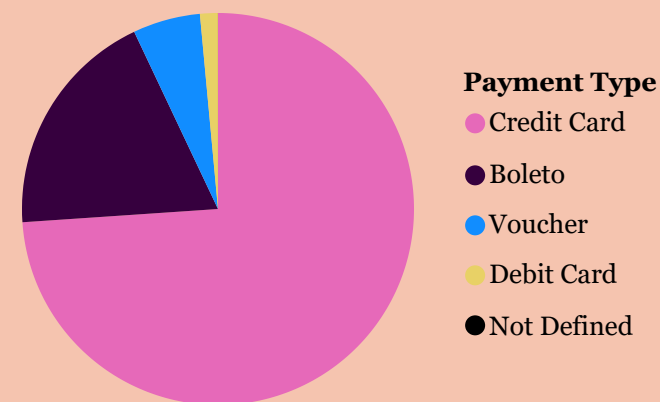
Highest Rated Products



Top Categories by Total Price



Top Categories by Total Price



Order Status

- ☐ On Time
- ☐ Delayed

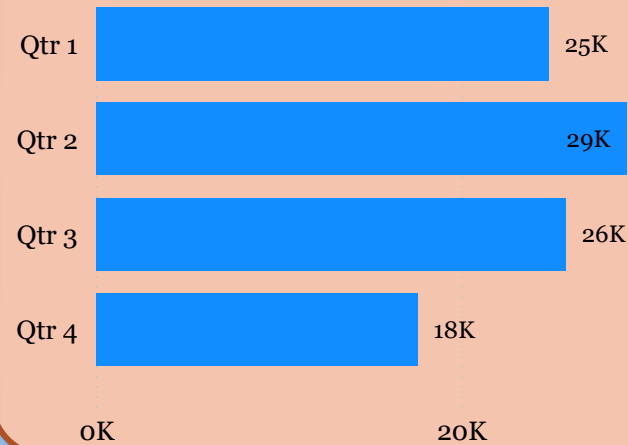
Year

All

15.40M

Sum of Revenue

Quarterly product sales



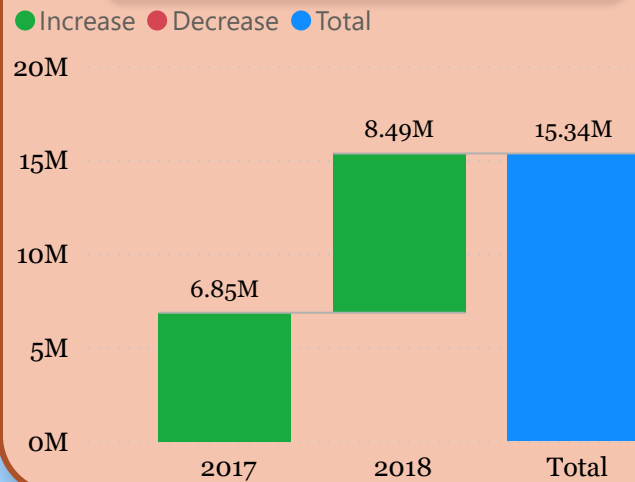
Customer State

Customer State	Total sales
SP	41746
RJ	12852
MG	11635
RS	5466
PR	5045
SC	3637
BA	3380
DF	2140

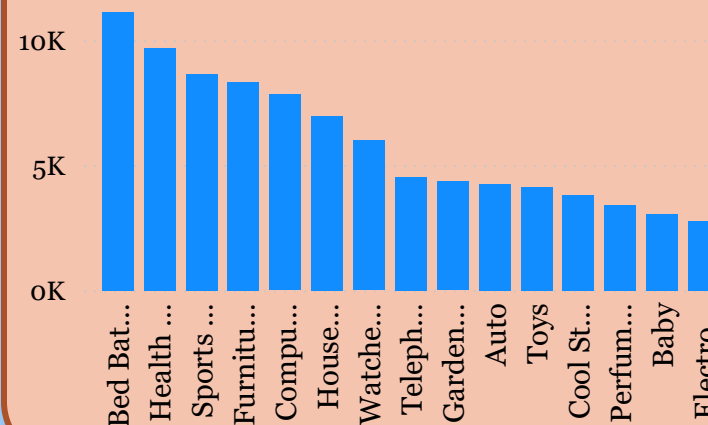
Customer State

Customer State	Total sales
GO	2020
ES	2033
DF	2140
BA	3380
SC	3637
PR	5045
RS	5466
MG	11635

Yearly Revenue



No. of delayed orders



No. of Delayed orders per month

