

# SN Corp Dashboard

Order Date

01-01-2017



31-12-2020



Ship Mode

All

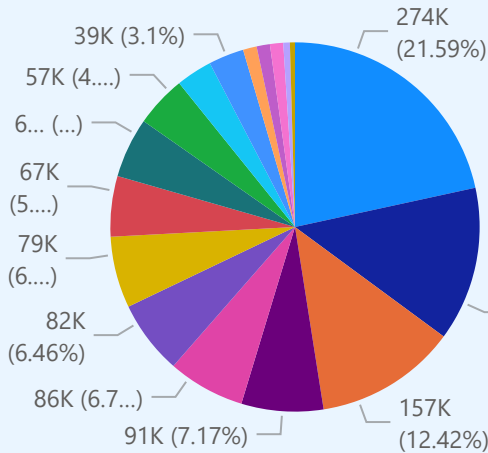
sales by sub-category as pie



Showing results for Sub-category and **total** sale as pie chart

Sub-Category

- Bookcases
- Chairs
- Appliances
- Copiers
- Storage
- Art
- Phones
- Machines
- Tables
- Furnishings



**1.3M**

Sales

**640.6K**

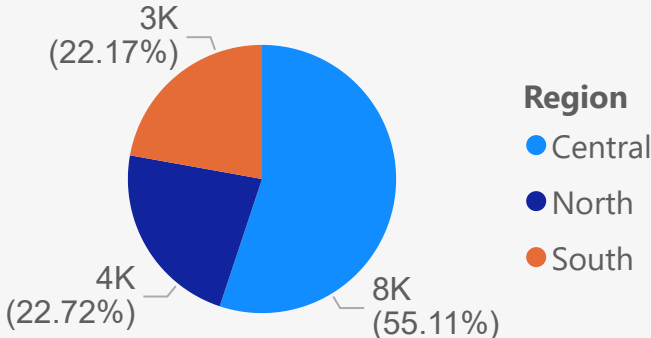
Cost

**627.0K**

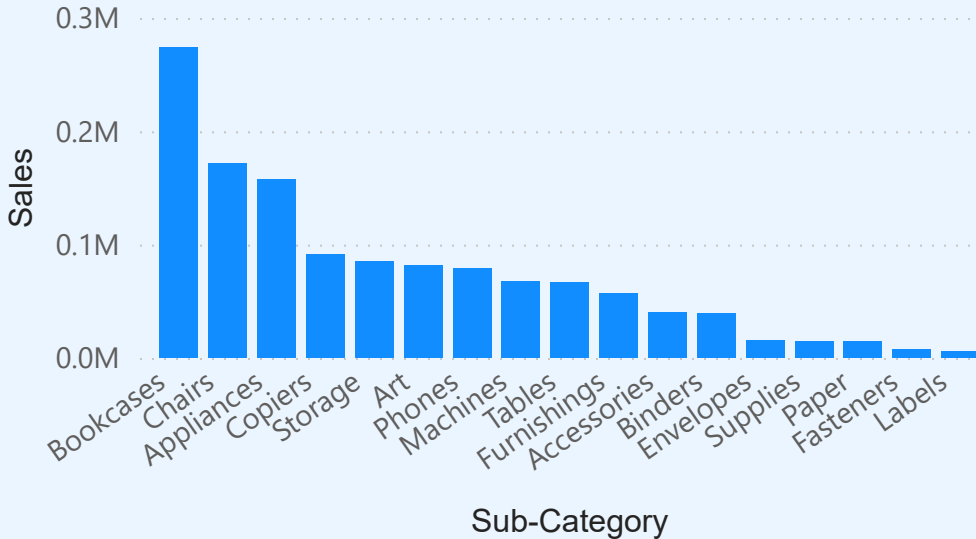
Profit

Customer Name	Sales	Cost	Profit
Aaron Bootman	1635	818	817
Aaron Cunningham	820	150	670
Aaron Davey	1862	1119	743
Aaron Macrossan	81	56	25
Abbie Perry	619	128	491
Abby Colebe	676	500	176
Abby Mei	1924	393	1531
Abby Muramats	1010	381	629
Total	1267564	640597	626967

Sum of Quantity and First Segment by Region



Sales, Profit and Quantity by Sub-Category



Count of Order ID by Year, Quarter and Ship Mode

