




$\alpha=145$
 $\beta=110$




$\alpha=140$
 $\beta=110$




$\alpha=135$
 $\beta=110$




$\alpha=130$
 $\beta=110$




$\alpha=125$
 $\beta=110$



$\alpha=120$
 $\beta=110$



$\alpha=115$
 $\beta=110$



$\alpha=100$
 $\beta=100$



(a)

(b) direct
component

(c) global
component

(d) B

(e) ξ_k

(f) M

(g) composition
pattern