

26,73

49,86

Average of BMI

Average Age

6,91

10,72K

Average of Hours\_of\_Sleep

Average of Daily\_Steps

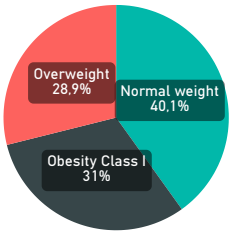
5,05

Average of Exercise\_Hours\_per\_Week

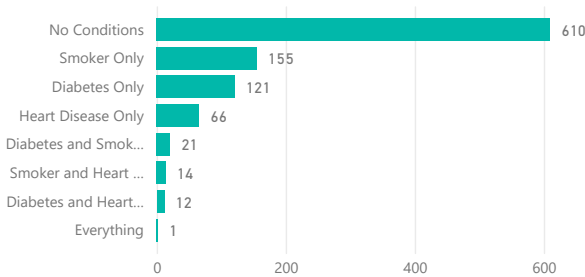
2,33K

Average of Calories\_Intake

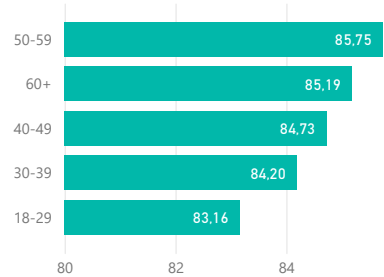
BMI Category in population



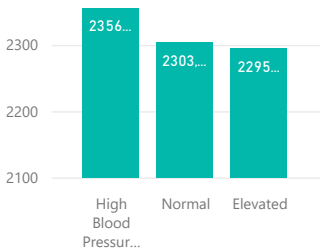
Heart disease-smoking-diabetes in population



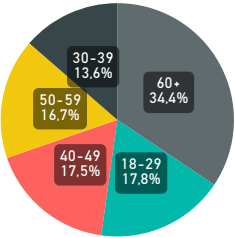
Average of Heart\_Rate by Age group



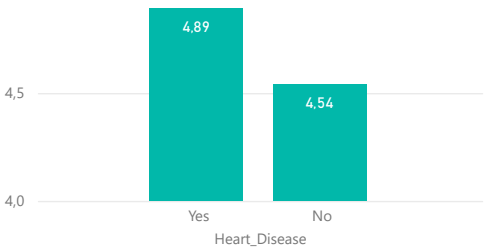
Average of Calories\_Intake by BP Range



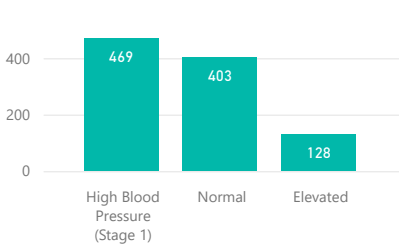
Age in population



Average of Alcohol\_Consumption\_per\_Week



Smokers by Blood Pressure Ranges



Average of Daily\_Steps by BMI Category

