


如何使用github创建一个个人网站


一、在github新建一个账号


创建一个新的账号，请务必牢记你的github账号名。

Join GitHub

The best way to design, build, and ship software.

**Step 1:**
Create personal account

**Step 2:**
Choose your plan

**Step 3:**
Tailor your experience

Create your personal account

There were problems creating your account.

Username

zhangsan

Username is already taken

Password

Use at least one lowercase letter, one numeral, and seven characters.

By clicking on "Create an account" below, you are agreeing to the [Terms of Service](#) and the [Privacy Policy](#).

Create an account

You'll love GitHub

Unlimited collaborators

Unlimited public repositories

✓ Great communication

✓ Frictionless development

✓ Open source community

育知同创作品请勿盗用

二、创建仓库

注意：下面的很重要！！

创建一个新的仓库，仓库名必须是你的 用户名.github.io.

比如你的用户名是 `zs`，则这个时候创建的仓库名应该是 `zs.github.io`

Search GitHub

Pull requests

Issues

Gist

+

Create a new repository

A repository contains all the files for your project, including the revision history.

Owner

Repository name

zhenchao125

/ zhenchao125.github.io

Great repository names are short and memorable. Need inspiration? How about `refactored-umbrella`.

Description (optional)

个人主页

☒ Public

Anyone can see this repository. You choose who can commit.

☐ Private

You choose who can see and commit to this repository.

☒ Initialize this repository with a README

This will let you immediately clone the repository to your computer. Skip this step if you're importing an existing repository.

Add .gitignore: None

Add a license: None

Creating repository...

育知同创作品请勿盗用

三、添加个人主页

在刚刚创建的仓库中添加一个文件，文件名必须是 `index.html`

注意：文件名不能有变化。而且主页只支持静态文件。不支持php, jsp, psp啥的。

个人主页

Add topics

Edit

1 commit

0 releases

1 contributor

Branch: master

New pull request

Create new file

Upload files

Find file

Clone or download

zhenchao125 Initial commit

Latest commit c512e5e 3 minutes ago

README.md

Initial commit

3 minutes ago

README.md

zhenchao125.github.io

个人主页

创建新的
文件，或
者在本地
推送也可
以

育知同创作品请勿盗用



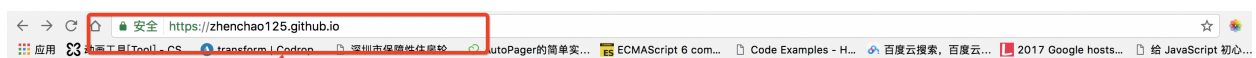
育知同创作品请勿盗用

四、访问你的主页

如果你刚才创建的仓库是: `zhenchao125.github.io`

则可以在地址栏输入如下地址来访问你的个人主页:

<https://zhenchao125.github.io/>



输入你的
主页地址

个人主页

育知同创作品请勿盗用