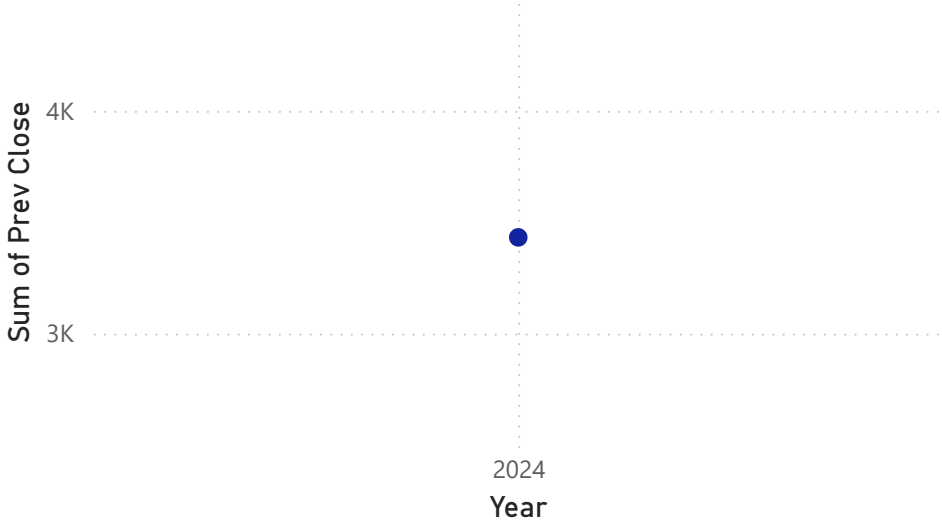
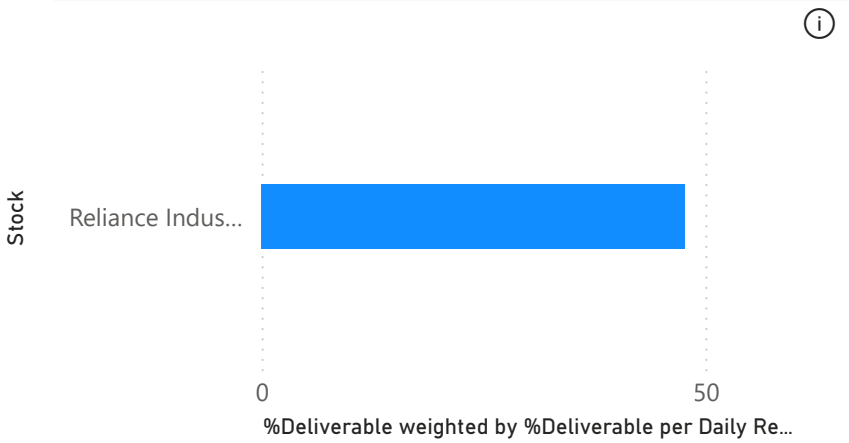


Sum of Prev Close by Year and Stock

Stock ● Reliance Industries

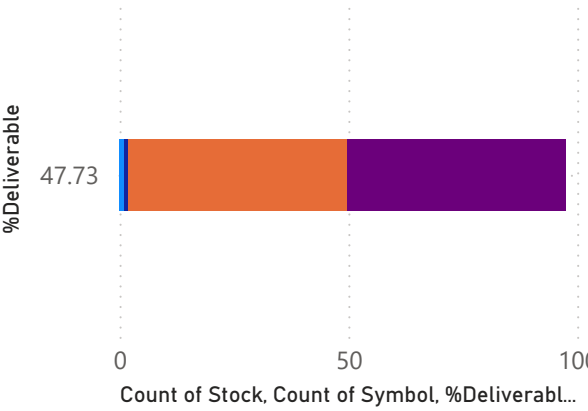


what is the %deliverable weighted by %deliverable per daily return by stock



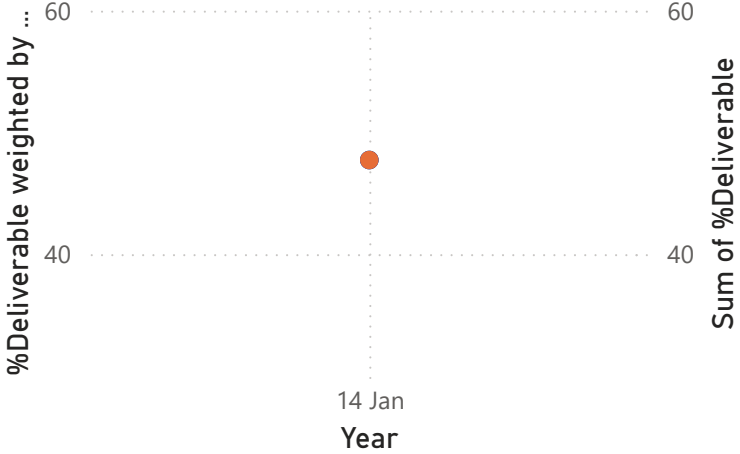
Count of Stock, Count of Symbol, %Deliverable weighted by %Deliverable per Daily Return and %...

● Count of St... ● Count of S... ● %Delivera...



%Deliverable weighted by %Deliverable per Daily Return, %Deliverable weighted by %Deliverable per Daily Return 2, Sum of %Deli...

● %Deliverable wei... ● %Deliverable ... ● Sum of %Deli...



Date

| | | |
|------------------|------------------|------------------|
| 02 January 20... | 05 January 20... | 10 January 20... |
| 12 January 20... | 14 January 20... | 15 January 20... |
| 16 January 20... | 18 January 20... | 20 January 20... |