

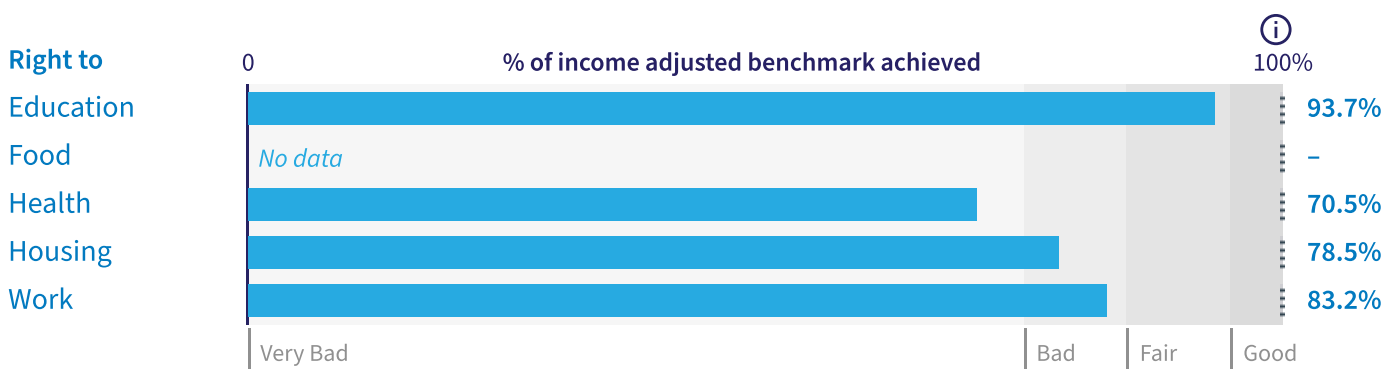
Fiji

Quality of Life

Economic and Social Rights (2017)

Summary score **N/A**

How well is Fiji doing compared to what is possible at its level of income?



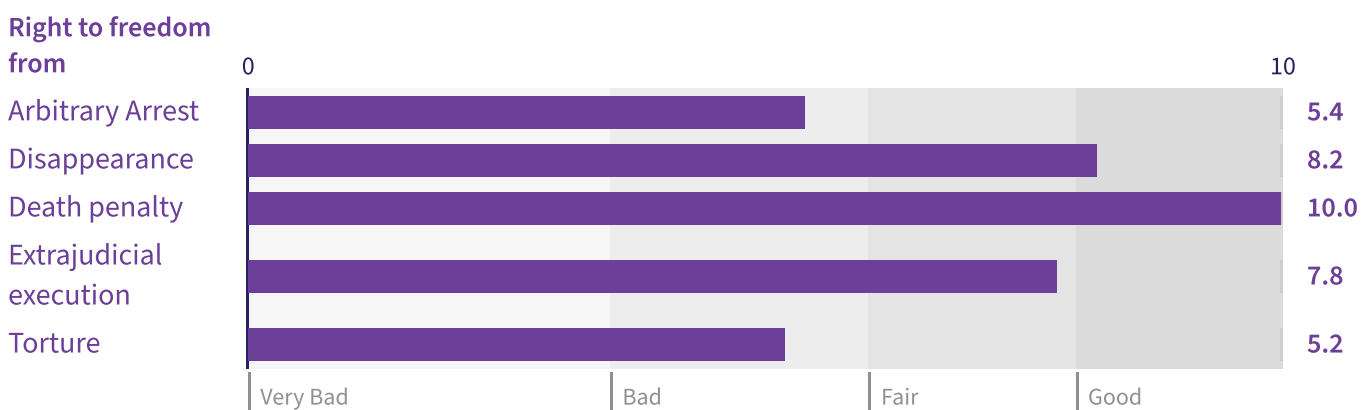
Compared with the other countries in the Pacific, Fiji is performing **better than average** when we look across the rights for which we have data (this comparison is calculated using the 'Income adjusted' benchmark).

Safety from the State

Civil and Political Rights (2019)

Summary score **7.9**

How well is Fiji's government respecting each right?



Fiji's Safety from the State score of **7.9** suggests that a significant number of people are not safe from one or more of the following: arbitrary arrest, torture, disappearance, execution or extrajudicial killing.

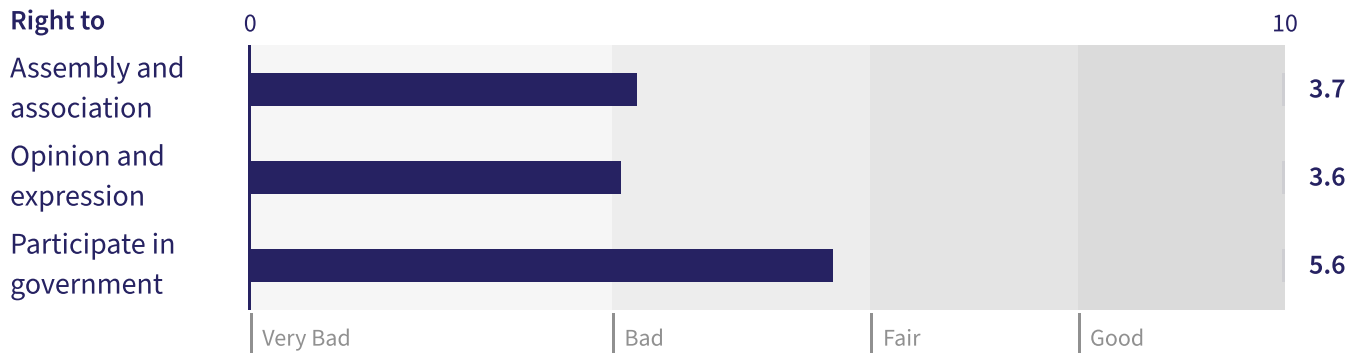
Compared with the other countries in the Pacific, Fiji is performing **close to average** on the right to be safe from the state.

Empowerment

Civil and Political Rights (2019)

Summary score **4.6**

How well is Fiji's government respecting each right?



Fiji's Empowerment score of **4.6** suggests that many people are not enjoying their civil liberties and political freedoms (freedom of speech, assembly and association, and democratic rights).

Compared with the other countries in the Pacific, Fiji is performing **worse than average** on empowerment rights.

Source: HRMI 2020 rightstracker.org

Country details	Population	GDP/capita	
	883.5k (2018)	\$6,267 (2018)	\$9,654 (2018)
		current US dollars	2011 PPP dollars

To explore this country's scores in more detail please go to rightstracker.org