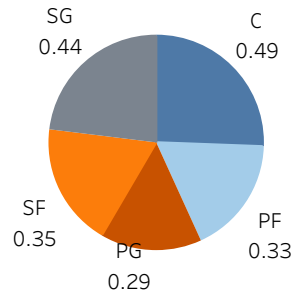


NBA Player Value Analysis Dashboard (2024-25 Season)

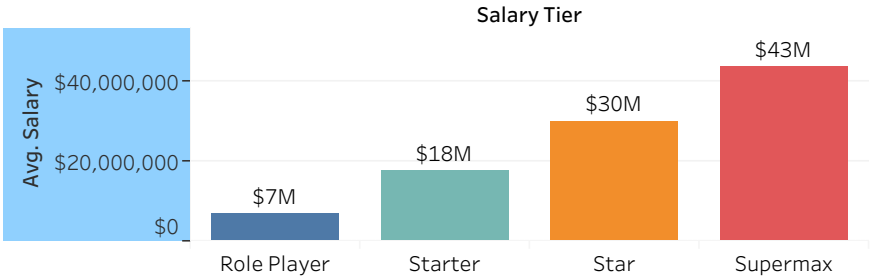
**Purpose:** Evaluate NBA players based on contract value and impact using Win Shares (WS) and Cost Efficiency (WS per \$1M Salary).  
**Goal:** Identify undervalued players, overpaid contracts, and true impact players to guide smarter roster decisions.

Player Value Insights

Best Positional Value (WS per 1M\$ Salary)

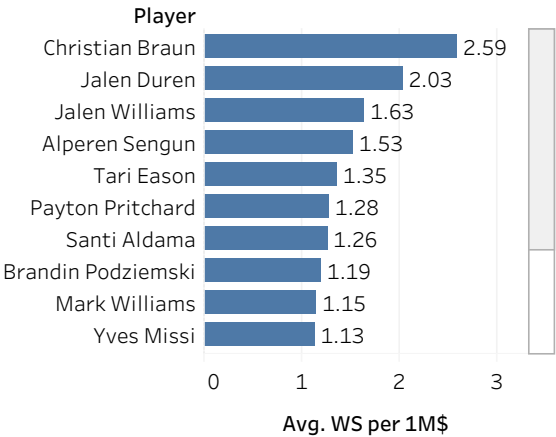


Average Salary by Tier

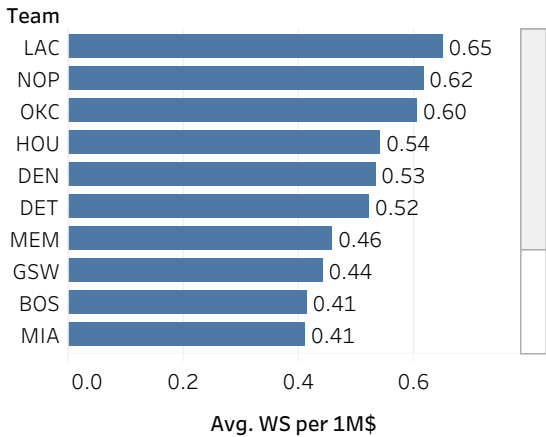


Contract Value Efficiency - Players and Teams

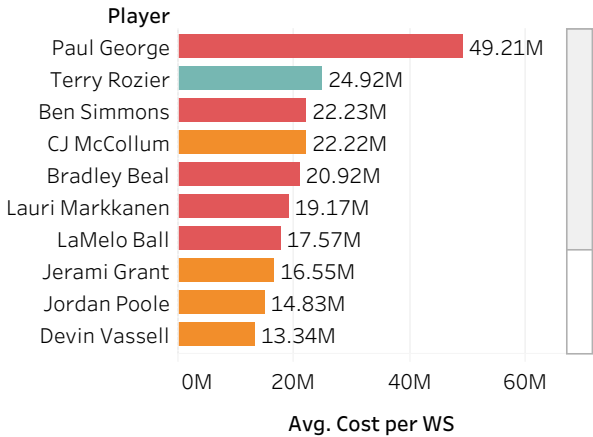
Top 15 Most Cost-Efficient Players



Top 15 Most Cost-Efficient NBA Teams



Bottom 15 Cost Efficient Players



**Key Insight:** Lower-tier players deliver the highest return on investment — role players and starters often outperform higher-paid stars in cost effici..

[View Advanced Metrics Dashboard ►](#)