

## Filters

## Year

2016

2018

## States

All

## Product Catogery

All

## Payment methods

All

## OLIST DASHBOARD

## Total Revenue



1.554bn

## Total Customers



99441

## Total delivered orders



96478

## Avg. Delivery Days



12

## No Of Products

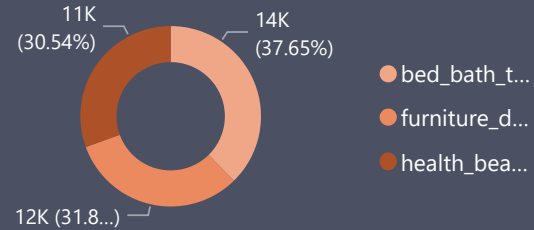


32951

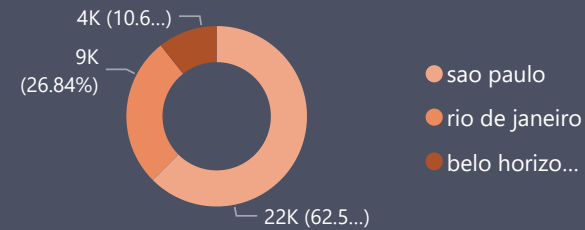
## Total Canceled Orders

625

## Top 3 Most Order Products



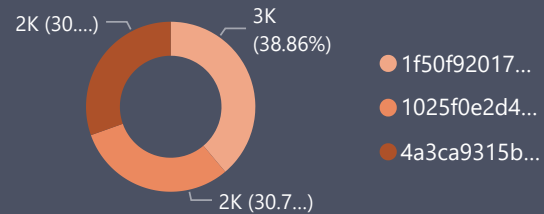
## Top 3 City Most Order



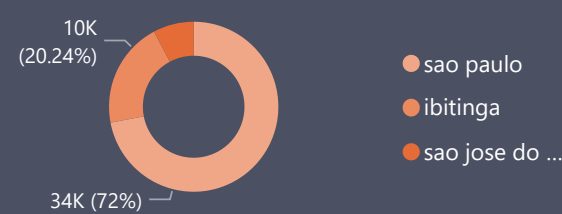
## Revenue by Order ID



## Top 3 Seller



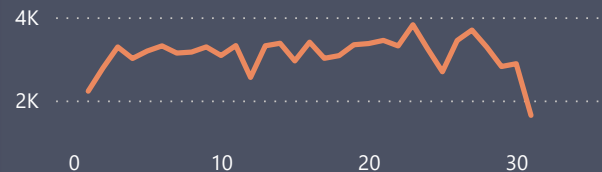
## Top 3 City Seller



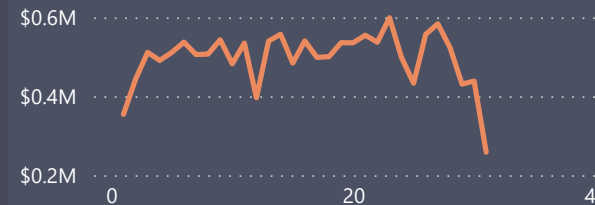
## States of Customers



## Total Delivered Odered Customer by Year, Month, Quater &amp;Days



## Total Revenue by Year, Month, Quater &amp;Days



## Revenue by Customer State

SP ▲ \$5,998,226.96