

# User Guide

*‘Provisions Du Sud’*

Web Application

Done by: Hussein SAAD

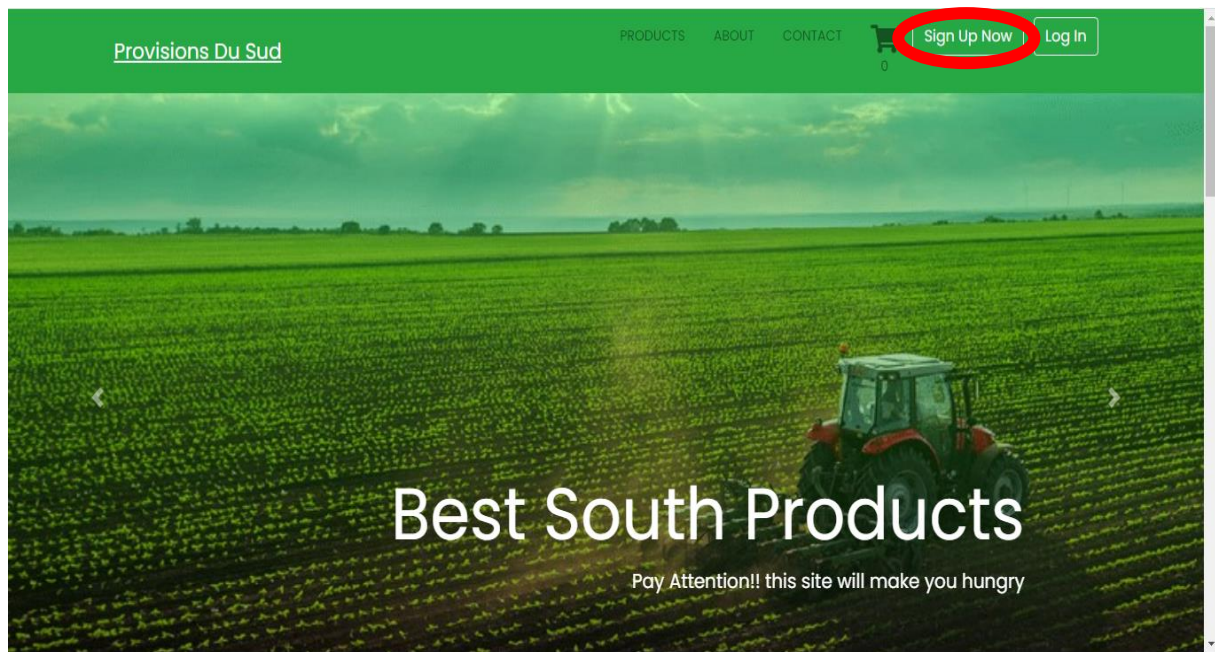
# Summary

## Table des matières

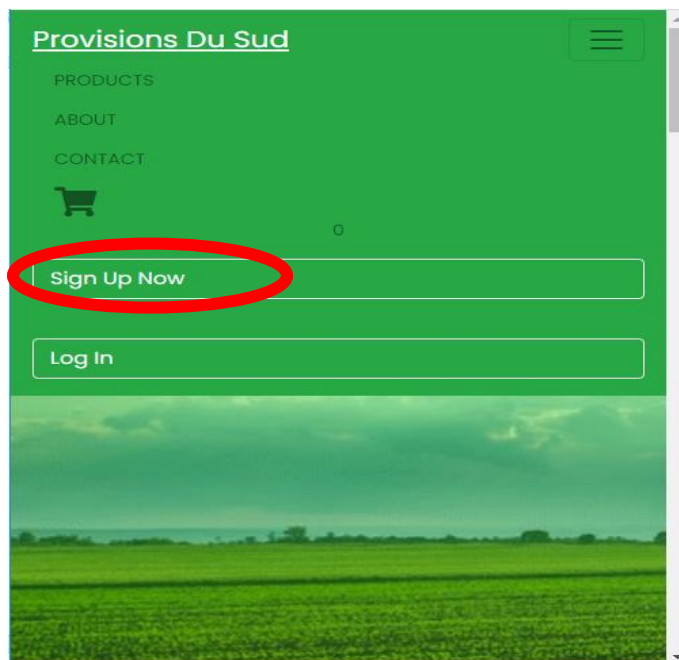
1.Sign Up.....	3
2.Log In and Log Out .....	4
2.Choosing Products .....	5
a. Go to the Products page first of all:.....	5
b. Scroll down to look for products you are searching for:..	6
c. Buying the Products: .....	6
3.Buying Products .....	7

## 1. Sign Up

Frist of all, have to create an account by pressing on Sign Up Now button

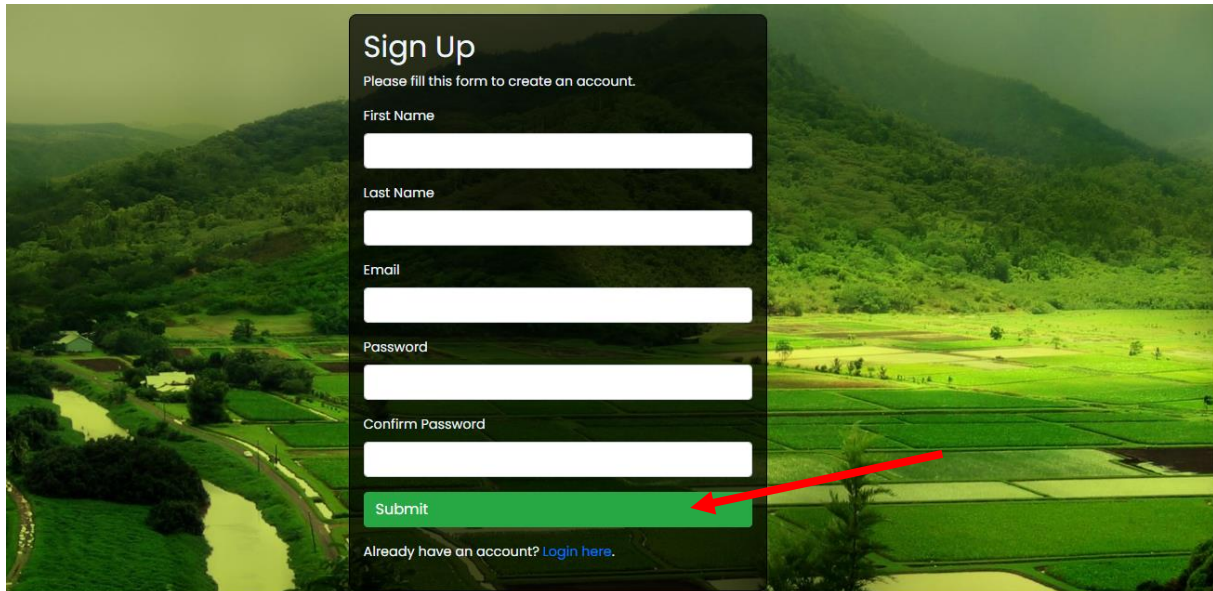


And if you are on a tablet or a phone the button will appear here



You have then to fill some information like your First and Last name, Email address and password and at after successfully filling the demanded information you hit submit button (the green button).

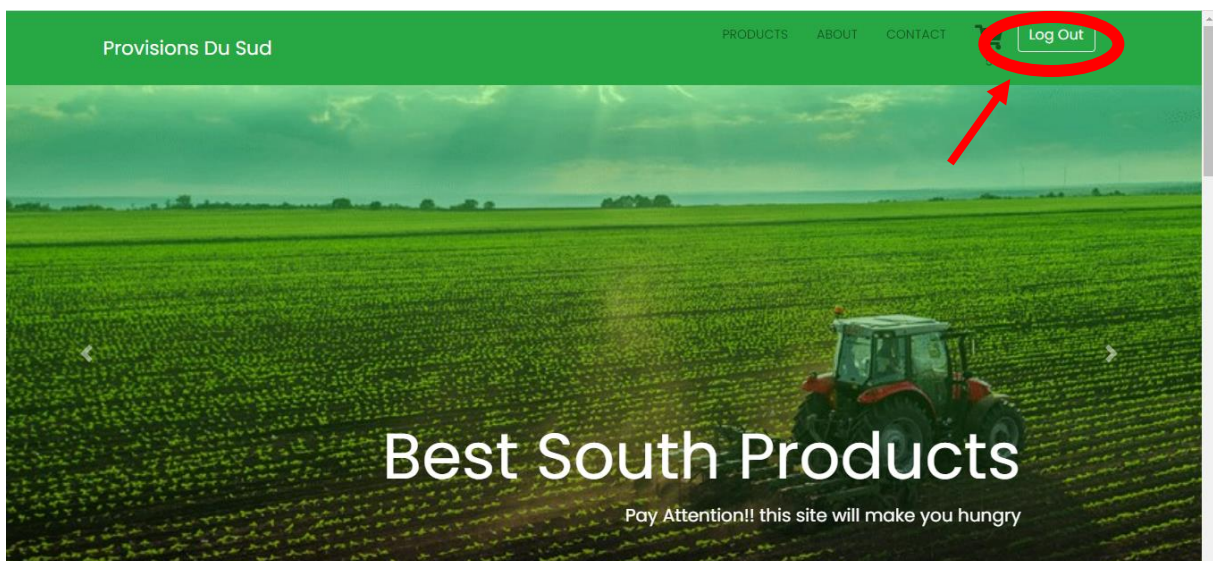
The password must be at least 6 characters and the email must be a valid email while you will be asked to confirm your password.



The image shows a 'Sign Up' form overlay on a scenic background of a river and green hills. The form is titled 'Sign Up' and includes the instruction 'Please fill this form to create an account.' It contains five input fields: 'First Name', 'Last Name', 'Email', 'Password', and 'Confirm Password'. Below these fields is a green 'Submit' button, which is highlighted by a red arrow. At the bottom of the form, there is a link that says 'Already have an account? [Login here.](#)'

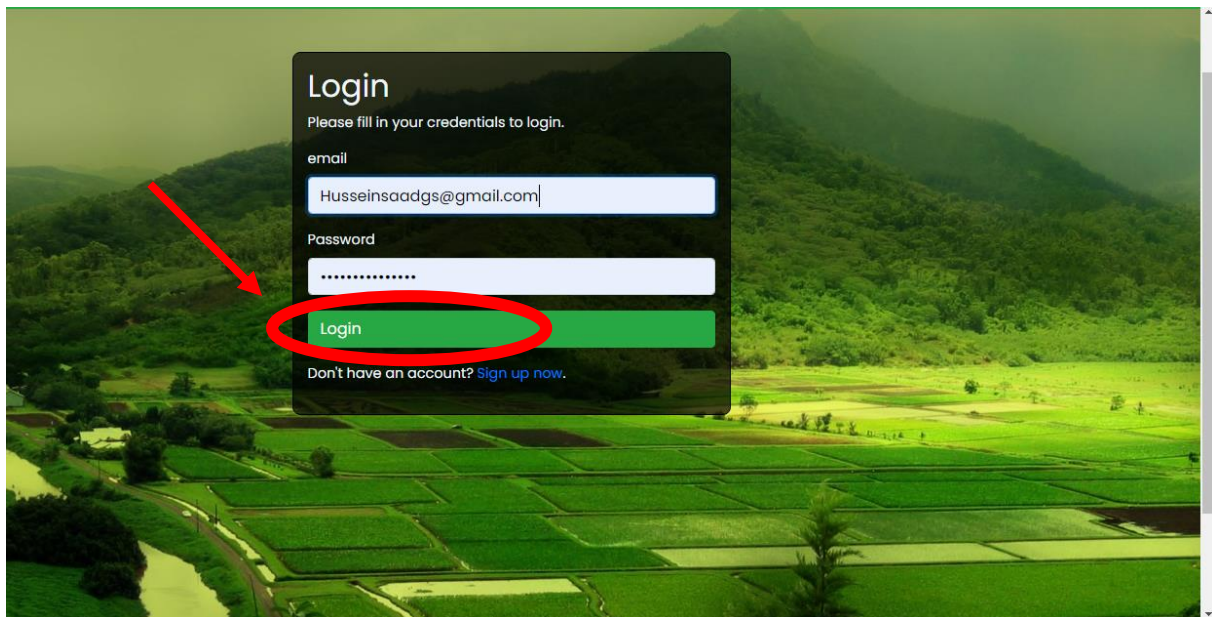
## 2.Log In and Log Out

After creating your account, you can log out from the site but hitting the log out button bellow



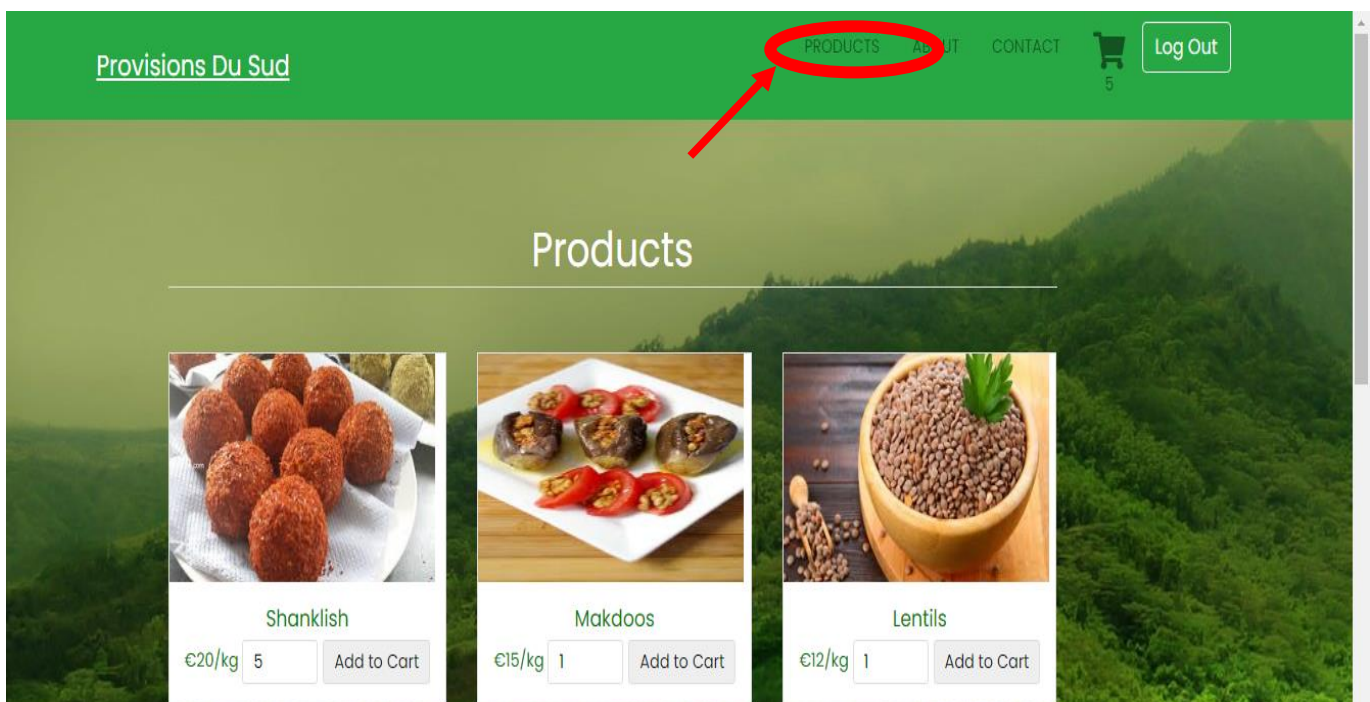


The next time you want to visit the site you can just log in using your email and password and then hit the log in button.

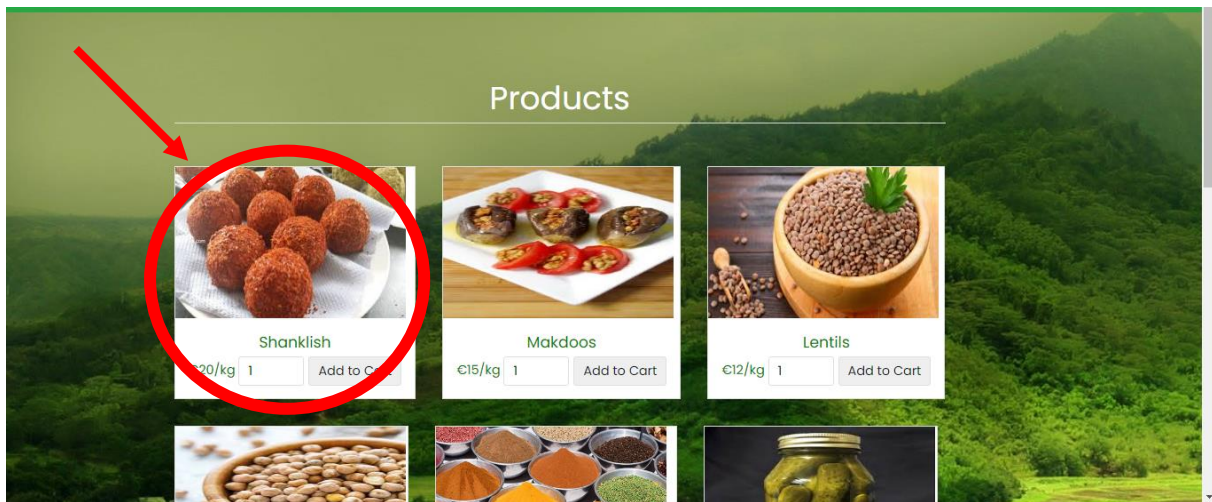


## 2.Choosing Products

- Go to the Products page first of all:



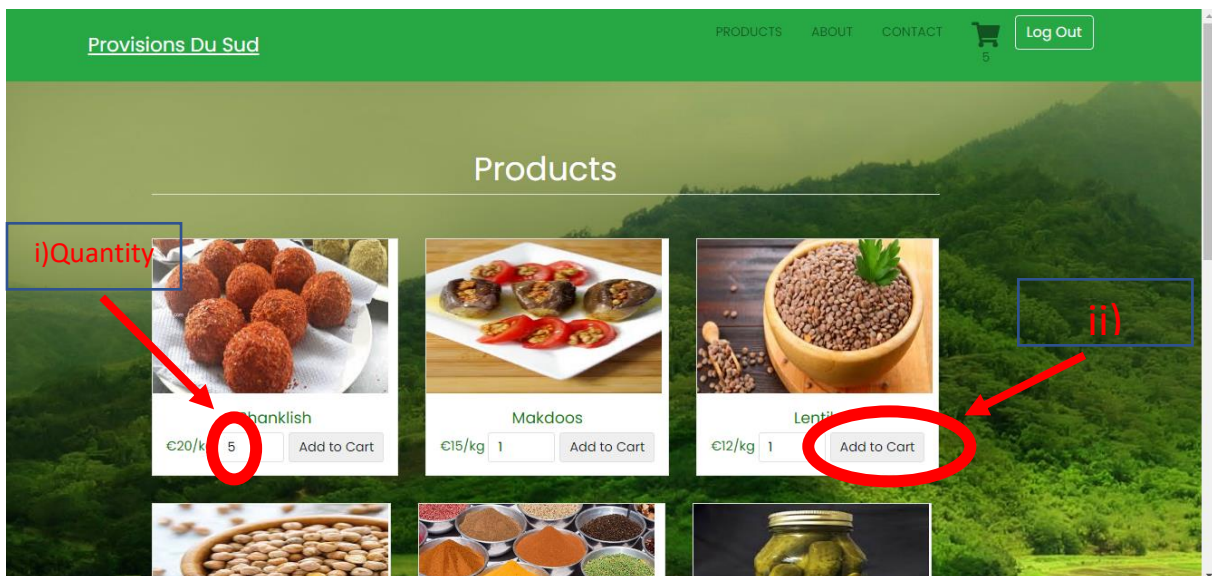
b. Scroll down to look for products you are searching for:



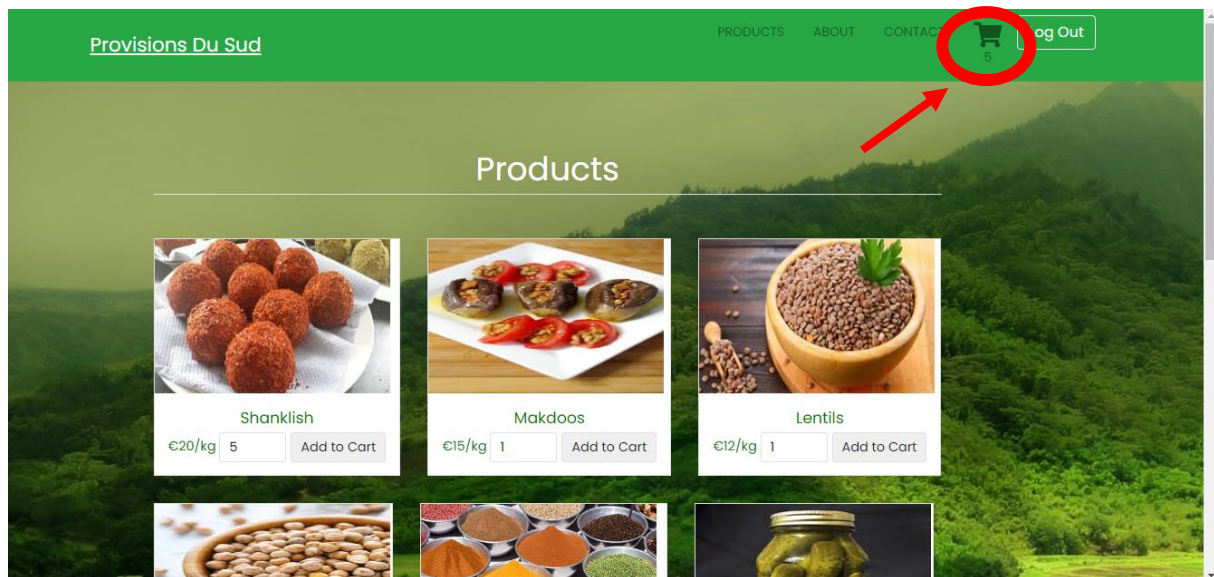
c. Buying the Products:

i) choose the quantity in Kilograms

ii) press on add to cart button

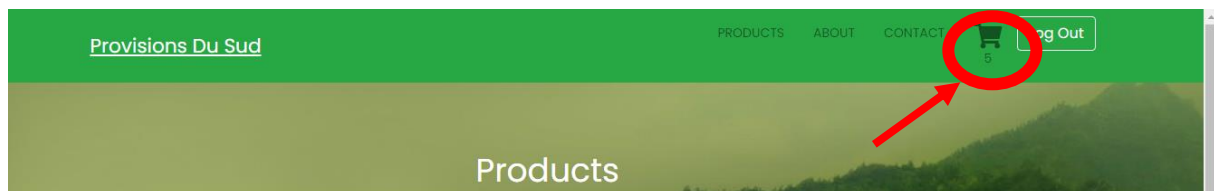


Here you can see the number of items you added to the shopping cart:



### 3. Buying Products

Now hit the Shopping cart icon to see what you have until now:






This is your shopping cart page now and it contains the products you want with their price

Provisions Du Sud







PRODUCTSABOUTCONTACT

5

Log Out

## Shopping Cart

Empty Cart







Title	Code	Quantity	Unit Price	Price	Remove
 Makdoos	ma15	3	€ 15	€ 45.00	
 Lentils	le12	1	€ 12	€ 12.00	
 Shanklish	sh20	1	€ 20	€ 20.00	
Total:		5		€ 77.00	

Buy

You can delete an item (by pressing the recycle bin icon) that you do not want or you can empty all the cart and start choosing products again.

## Shopping Cart

Empty Cart

Title	Code	Quantity	Unit Price	Price	Remove
 Makdoos	ma15	3	€ 15	€ 45.00	
 Lentils	le12	1	€ 12	€ 12.00	
 Shanklish	sh20	1	€ 20	€ 20.00	
Total:		5		€ 77.00	







Buy



Now after verifying that you added all products you want, you can hit the buy button

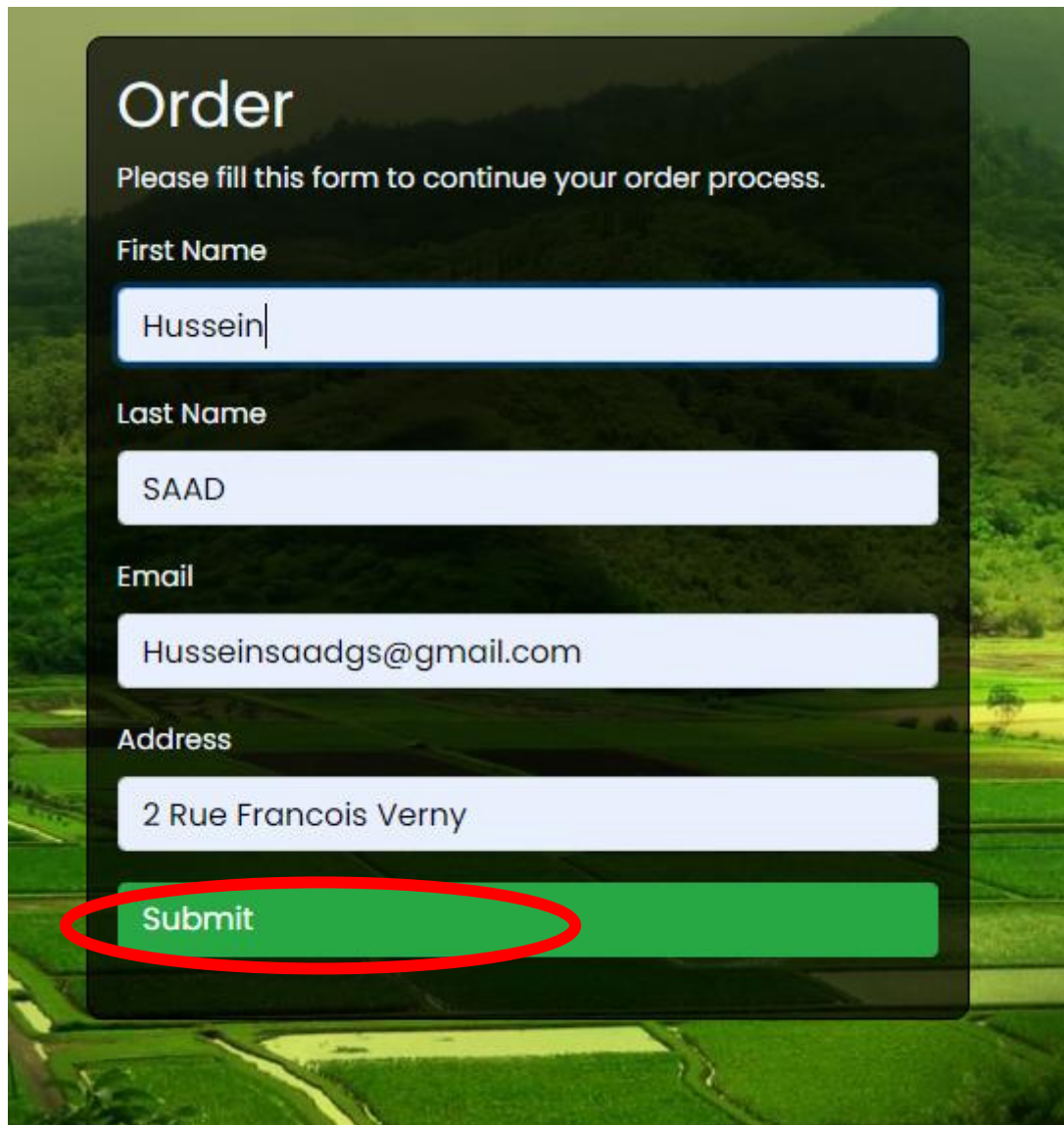
## Shopping Cart

Empty Cart

Title	Code	Quantity	Unit Price	Price	Remove
 Makdoos	ma15	3	€ 15	€ 45.00	
 Lentils	le12	1	€ 12	€ 12.00	
 Shanklish	sh20	1	€ 20	€ 20.00	
Total:		5		€ 77.00	

Buy

This will take you to fill a form containing the address of shipping and your name and email and after finishing click submit

A screenshot of a web application's 'Order' form. The form is dark-themed and overlaid on a background image of a green landscape. It contains several input fields for user information. The 'Submit' button is a green rectangle at the bottom, circled in red. The form fields are labeled 'First Name', 'Last Name', 'Email', and 'Address'. The input values are 'Hussein', 'SAAD', 'Husseinsaadgs@gmail.com', and '2 Rue Francois Verny' respectively. The title 'Order' is at the top left of the form, and a instruction 'Please fill this form to continue your order process.' is below it.

**Order**

Please fill this form to continue your order process.

**First Name**

Hussein

**Last Name**

SAAD

**Email**

Husseinsaadgs@gmail.com

**Address**

2 Rue Francois Verny

**Submit**

Now your order is sent to our database and we will send you an email including your invoice and shipping details.

**Thank you for your Visit!**