

Credit Card Transaction Report

Select all

Q1

Q2

Q3

Q4

Week_Number

All

57M

Revenue

8M

Total Interest

46M

Trans Amt

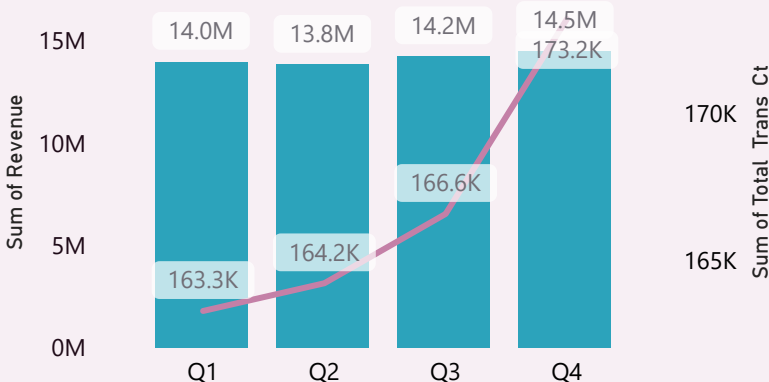
667K

Trans Cnt


Card_Category	Sum of Interest_Earned	Sum of Total_Trans_Amt	Sum of Revenue
Blue	66,14,172.62	37840749	4,71,88,611.62
Gold	3,84,755.16	2091362	25,33,682.16
Platinum	1,61,629.05	953314	11,35,608.05
Silver	8,21,922.98	4647596	56,59,108.98
Total	79,82,479.81	45533021	5,65,17,010.81

Revenue and Total_Trans_Ct by Qtr

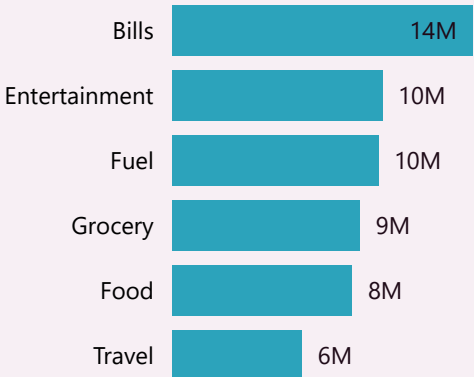
Sum of Revenue Sum of Total_Trans_Ct



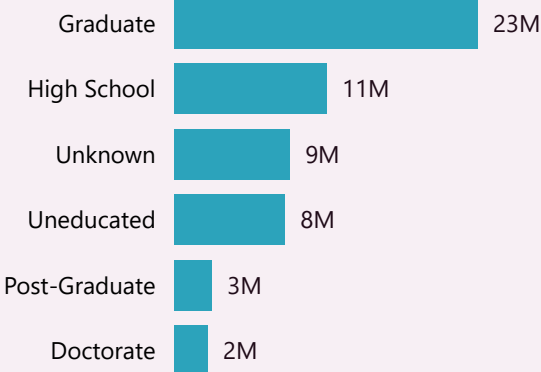
Revenue by chipMode



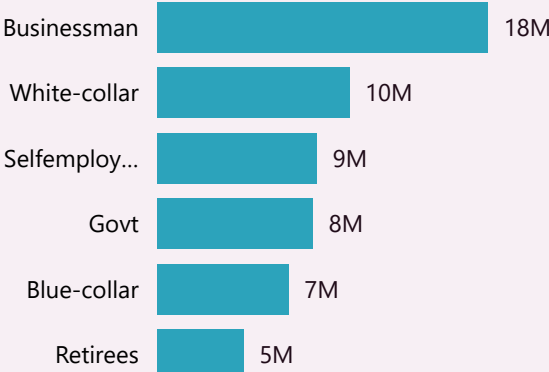
Revenue by Exp_Type



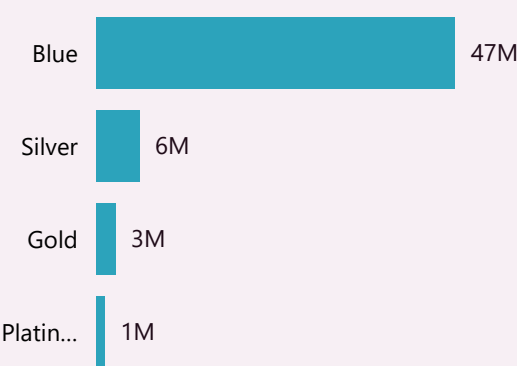
Revenue by Education



Revenue by Job



Revenue by Card



Credit Card Customer Report

Q1

Q2

Q3

Q4

Week_Number

All

57M

Revenue

46M

Trans Amt

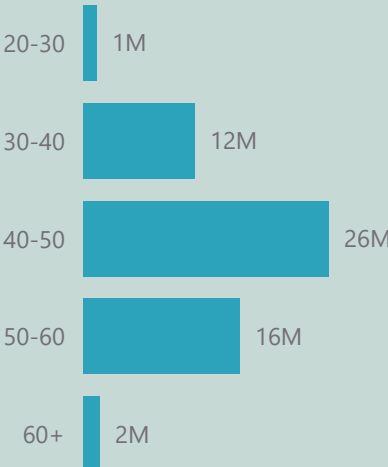
3.19

CSS

588M

Total Income

Revenue by Age Group



M

31M

F

26M

high

low

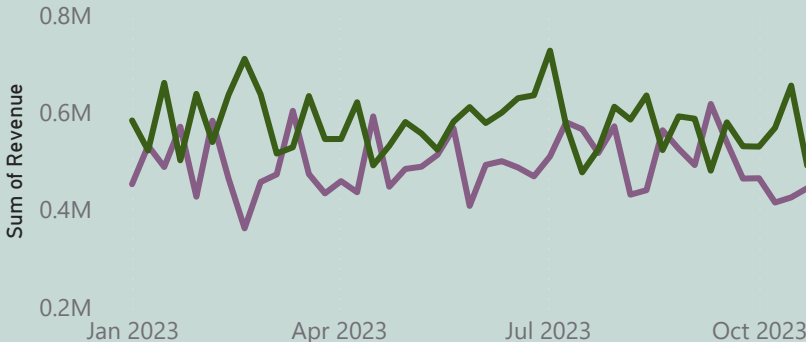
Medium

Blue

Gold

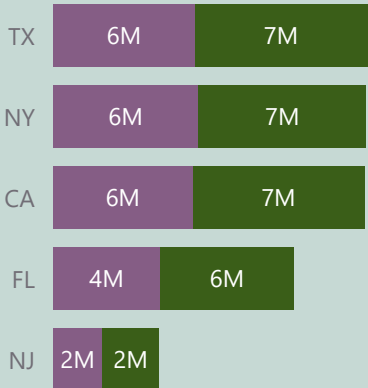
Platin...

Silver

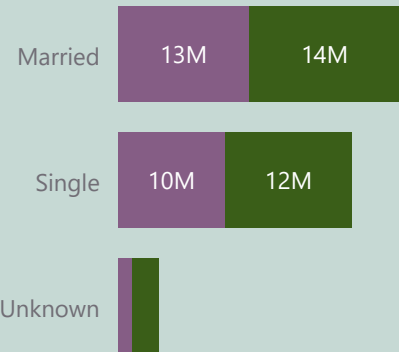


Customer_Job	Sum of Revenue	Sum of Interest_Earned	Sum of Income
Retirees	46,17,448.22	6,41,692.22	49619308
Blue-collar	70,40,606.42	9,67,751.42	73516911
Selfemployed	85,42,826.40	11,41,510.40	77659931
Govt	83,35,533.84	11,82,230.84	90834727
White-collar	1,02,83,123.92	14,64,690.92	105618475
Businessman	1,76,97,472.01	25,84,604.01	190350431
Total	5,65,17,010.81	79,82,479.81	587599783

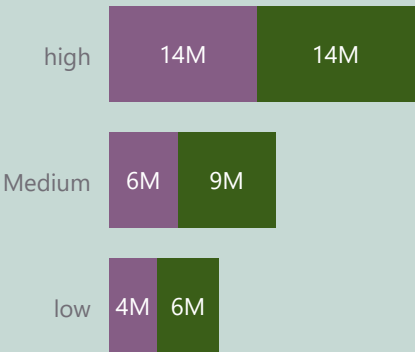
Top 5 States



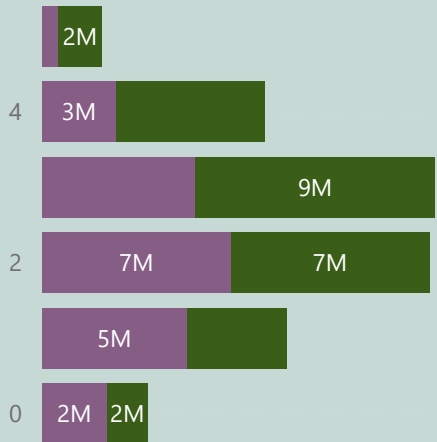
Revenue by Marital Status



Revenue by Income Group



Revenue by Dependent



Revenue by Education

