

# World Layoffs Analysis Dashboard

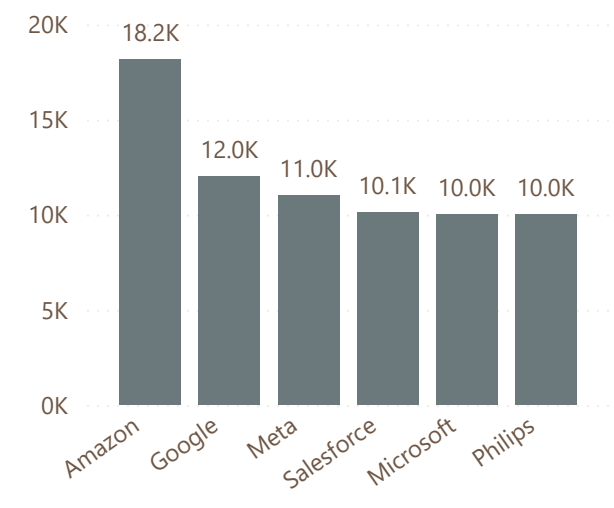
YEARS

Select all	2020	2021	2022	2023
------------	------	------	------	------

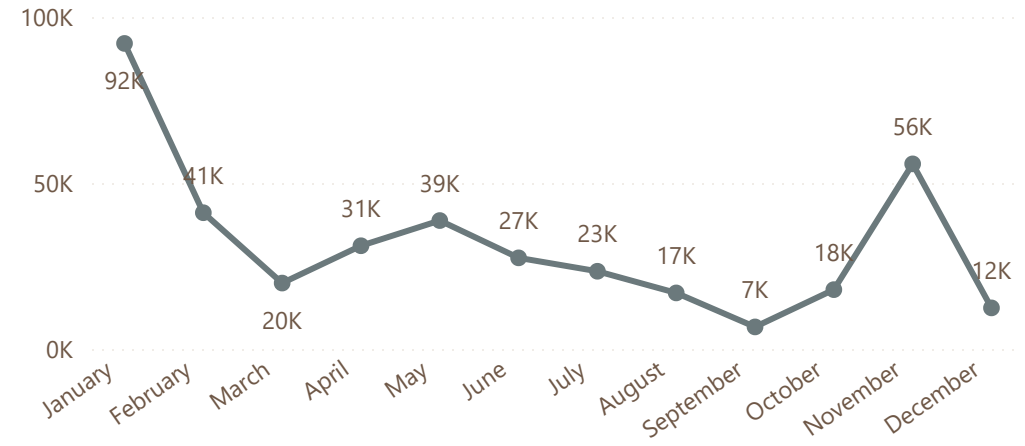
Total Laid\_Off  
383.7K

Maximum Laid\_Off  
12.0K

Laid\_Off by Top 5 Companies

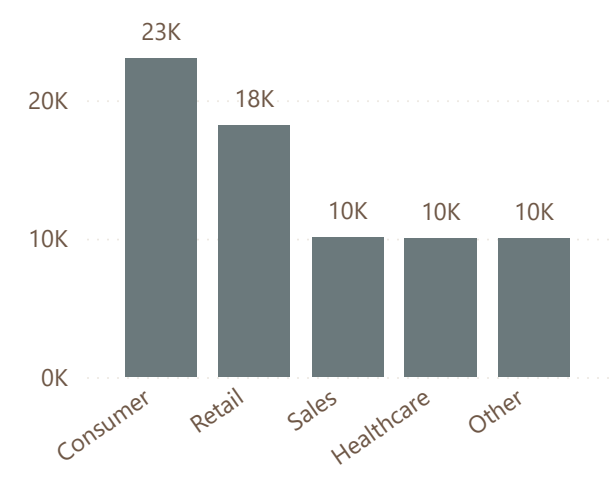


Laid\_Off by Months

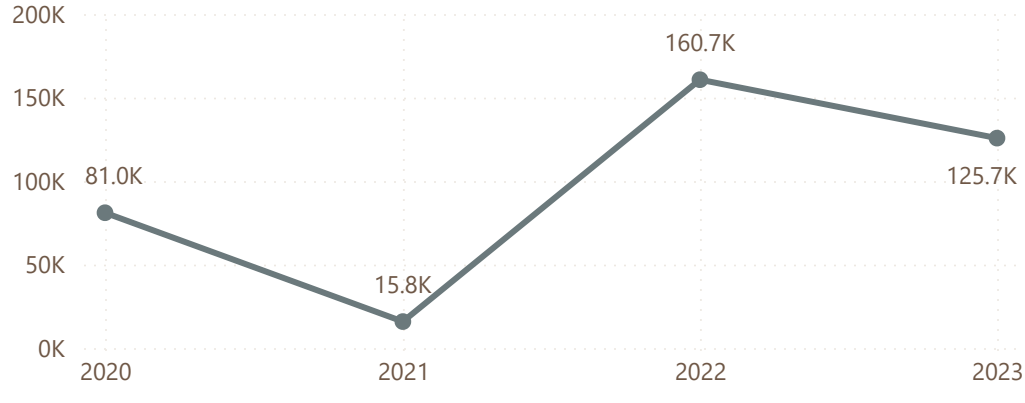


Top laid_off by company each year				
company	2020	2022	2023	Total
Amazon		10150	8000	18150
Google			12000	12000
Meta		11000		11000
Microsoft			10000	10000
Philips		4000	6000	10000
Salesforce	1000	1090	8000	10090

Laid\_Off by Top 5 Industries



Laid\_Off by Years



Top laid_off by industry each year				
industry	2020	2022	2023	Total
Consumer		11000	12000	23000
Retail		10150	8000	18150
Sales	1000	1090	8000	10090
Healthcare		4000	6000	10000
Other			10000	10000