

# Makeup

**Supervisor:** *LÊ THANH NHÂN*

**Semester:** *01*

**Batch No:** *T5.2309.E0*

**Group No:** *01*

Order:	Full name	Roll No.
<i>1.</i>	<i>Lê Minh Nhật</i>	<i>Student1515874</i>
<i>2.</i>	<i>Nguyễn Trung Kiên</i>	<i>Student1513403</i>
<i>3.</i>	<i>Phạm Đức Quỳnh</i>	<i>Student1513379</i>

**Month:** *12* **Year:** *2023*

This is to certify that

**Mr. LÊ MINH NHỰT**

**Mr. NGUYỄN TRUNG KIÊN**

**Ms. PHẠM ĐỨC QUỲNH**

Have successfully Designed & Developed

**MAKEUP**

Submitted by:

**Mr. LE THANH NHAN**

Date Of Issue:

Authorized Signature:

# Content

Content

Acknowledge

Synopsis

Review1 ..... 1-8

Review2 ..... 9-10

Review3 ..... 11-22

Testting Document .....23

Final Checklist .....24

Tasksheet .....25

# Acknowledge

In today's world, we have built many different learning and working environments, among them is eProject. E-project is a step-by-step learning environment, it accurately simulates the theoretical and practical content in the learning environment, so that students can apply individual Logic-based development into practice. An E-project is perfectly introduced not only in terms of expertise, but also in combination with many other soft skills.

- ✓ Practice step by step, full access to knowledge
- ✓ Usage of certain utilities in applications designed by user.
- ✓ Single program to unified code leading to a complete application.
- ✓ Learn and implement work in phased manner.
- ✓ Work on real life projects.
- ✓ Enhance skills and add value.
- ✓ Build a bigger and more powerful application
- ✓ Give a real life scenario and help to create applications more complicated and useful.
- ✓ Mentoring through email support.

We would like to send a great thank to our professor and others student for the addorable supports during the time in project.

Beside serveral mistakes we had made in the project, we hope to have more oppotunities to widen our knowndlege in web developing world.

We also thank you so much for your infomation and the “demo” project from India APTECH to help us get more reality experience in this project. Since we have

gained more experience from this project, we will not stop learning any thing as much as we can to be more successful in the future.

Your Sincerely,

Team Group 01

# Synopsis

The Objective of this program we aim is to give a sample project to work on real life projects. These applications help us build a larger more robust application.

The objective is not to teach us HTML/JavaScript but to provide us with a real life scenario and help us create basic applications using the tools.

Hence, we can revise the chapters before we start with the project.

This project is meant for students like us who have completed the module of HTML5. These programs should be done in the Lab sessions with assistance of the faculty if required.

The additional aim of this project is to develop our capability to conceptualize, design, and implement web solutions that address real-world problems and user needs. It's about bringing together the technicalities of coding with the creativity of design to produce work that stands out in the digital space. By doing so, we aim to not only understand but also contribute to the future of web development.

It is very essential for us that will have a clear understanding of the subject. We think we should go through the project and solve the assignments as per requirements given.

And get back ***eprojects@aptech.ac.in*** as the assigned schedule.

<b>Design Plan:</b> Makeup	<b>Document Name:</b> Problem Definition	<b>SWD/Form</b> No.01/PD/Ver1.0
<b>Effective Date:</b> 08-12-2023	<b>Version</b> 2.0	<b>Page No:</b> 1 of 31

## Problem Definition

In today's world, makeup is more than a means to cover skin imperfections. It is a way to enhance natural beauty and boost self-confidence. A professional makeup artist employs cosmetic techniques and products to create beauty, enhancing a person's appearance by highlighting features and concealing or smoothing out flaws. Globally, makeup is used in various ways to symbolize power, strength, and individuality, representing a source of pride, not embarrassment.

Despite the increasing demand for makeup services, finding and choosing the right makeup artist with specific services remains a challenge. Customers often struggle with gathering information, comparing prices and services, and scheduling appointments with makeup artists.

Therefore, there is an urgent need for an online platform where all makeup artists and their service details can be easily accessed under one roof.

	<b>Prepared by (Student)</b> Project Group No: 01	<b>Approved by (Faculty)</b> Lê Thanh Nhân
<b>Signature</b>		
<b>Date</b>		

<b>Design Plan:</b> Makeup	<b>Document Name:</b> Problem Definition	<b>SWD/Form</b> No.01/PD/Ver1.0
<b>Effective Date:</b> 08-12-2023	<b>Version</b> 2.0	<b>Page No:</b> 2 of 31

## Functional Requirements:

### • For Users:

1. Navigation and Search: Ability to easily navigate and search for makeup artists based on criteria like services, pricing, and reviews.
2. Service Selection: Options to choose from various services such as bridal makeup, groom makeup, family makeup, touch-up services, and makeup for friends and relatives.
3. Booking and Geolocation Integration: Scheduling appointments and choosing locations with Geolocation API support (e.g., Google Maps).
4. Viewing Sample Works: Access to view portfolios of makeup artists.
5. Review and Feedback: Capability to leave and read reviews for makeup artists.

### • For Webmaster:

1. Management of Listings: Managing information and listings of makeup artists.
2. Update Offers/Discounts: Updating special offers and discounts.
3. Maintain High-Quality Standards: Ensuring all content and images displayed meet high quality standards.

	<b>Prepared by (Student)</b>	<b>Approved by (Faculty)</b>
	<b>Project Group No: 01</b>	<b>Lê Thanh Nhân</b>
<b>Signature</b>		
<b>Date</b>		



<b>Design Plan:</b> Makeup	<b>Document Name:</b> Customer Requirements Specifications	<b>SWD/Form</b> No.02/CRS/Ver1.0
<b>Effective Date:</b> 08-12-2023	<b>Version</b> 2.0	<b>Page No:</b> 3 of 31

# Customer Requirements Specifications

## User:

### input:

- Open Menu and hover over a main service in the menu to view the list of main services and select.
- Click on the "Artists" link in the navigation bar
- User chooses an artist from the list to see details.
- Selects "Book" and provides personal information (full name, email, and phone number), chooses a makeup artist, selects the desired service type, chooses the appointment location, and specifies the date and timing
- User clicks to see demo session on artist's detail page
- When the user clicks the "Reivew" link on the navigation bar
- The user chooses the number of stars (five stars is best), writes the comment content and sends the content

### Process:

- The system retrieves the list of main services such as Bridal Make up, Groom make up, Family make up, etc., and extracts the specific service type from the selected main service.

	<b>Prepared by (Student)</b> Project Group No: 01	<b>Approved by (Faculty)</b> Lê Thanh Nhân
<b>Signature</b>		
<b>Date</b>		

<b>Design Plan:</b> Makeup	<b>Document Name:</b> Customer Requirements Specifications	<b>SWD/Form</b> No.02/CRS/Ver1.0
<b>Effective Date:</b> 08-12-2023	<b>Version</b> 2.0	<b>Page No:</b> 4 of 31

- The system retrieves a list of all makeup artists.
- The system retrieves detailed information about the selected artist, including the base charge and service options such as Bridal Make up (Matte, High definition, Standard bridal), Groom make up, Family make up (Only make up, Hair styling, Draping saree / Attire), Touch-up services, and Siders make up for friends and relatives at functions.
- The system queries the database for services and service types, utilizes GeoLocation API for the address of the selected location, retrieves a list of makeup artists, and processes user-submitted form data for confirmation and storage.
- The system retrieves demo session data
- Click on "See details" of the discounted service package.
- Retrieve and display detailed information about the selected service package.
- The system retrieves a list of artist information such as name, photo, comments, existing ratings, etc.
- User evaluation data is recorded and processed by the system

### **Output:**

- The system displays main services and submenus with specific service options corresponding to the selected service type.
- Present a page show a list of makeup artists, including

	<b>Prepared by (Student)</b>	<b>Approved by (Faculty)</b>
	<b>Project Group No: 01</b>	<b>Lê Thanh Nhân</b>
<b>Signature</b>		
<b>Date</b>		

<b>Design Plan:</b> Makeup	<b>Document Name:</b> Customer Requirements Specifications	<b>SWD/Form</b> No.02/CRS/Ver1.0
<b>Effective Date:</b> 08-12-2023	<b>Version</b> 2.0	<b>Page No:</b> 5 of 31

information such as names, images, and rating.

- The system displays a page with the comprehensive details of the selected artist and the available service options.
- The system displays a page featuring the information from the booking form and showcases a booking confirmation message, including details of the selected makeup artist, service type, location, and date/timing.
- Displays comprehensive details of the selected service package, including current and upcoming discounts.
- The system displays artist information, existing comments and reviews.
- The system displays user review information, including number of stars and comments.

	<b>Prepared by (Student)</b>	<b>Approved by (Faculty)</b>
	<b>Project Group No: 01</b>	<b>Lê Thanh Nhân</b>
<b>Signature</b>		
<b>Date</b>		

<b>Design Plan:</b> Makeup	<b>Document Name:</b> Customer Requirements Specifications	<b>SWD/Form</b> No.02/CRS/Ver1.0
<b>Effective Date:</b> 08-12-2023	<b>Version</b> 2.0	<b>Page No:</b> 6 of 31

## Webmaster:

### input:

- Manage Makeup Artist Information: Webmasters input and update makeup artist information, including images, personal details, services, and pricing.
- Update Offers and Discounts: Webmasters input information regarding available promotions and discounts.
- Manage Reviews: Webmasters can review and manage user reviews.

### Process:

- Update Makeup Artist Information: The system processes and updates makeup artist information when changes occur.
- Update Offers and Discounts: The system processes and updates information about promotions and discounts.
- Review Management: The system processes and manages user reviews, including approval and removal of inappropriate reviews.

### Output:

- Makeup Artist Information Display: The system displays updated makeup artist information for users.

	<b>Prepared by (Student)</b>	<b>Approved by (Faculty)</b>
	<b>Project Group No: 01</b>	<b>Lê Thanh Nhân</b>
<b>Signature</b>		
<b>Date</b>		

<b>Design Plan:</b> Makeup	<b>Document Name:</b> Customer Requirements Specifications	<b>SWD/Form</b> No.02/CRS/Ver1.0
<b>Effective Date:</b> 08-12-2023	<b>Version</b> 2.0	<b>Page No:</b> 7 of 31

- Offers and Discounts Display: Promotions and discounts are displayed for users on the "Service" page.
- Review Management: Webmasters can review and manage user reviews.

	<b>Prepared by (Student)</b>	<b>Approved by (Faculty)</b>
	<b>Project Group No: 01</b>	<b>Lê Thanh Nhân</b>
<b>Signature</b>		
<b>Date</b>		

<b>Design Plan:</b> Makeup	<b>Document Name:</b> Customer Requirements Specifications	<b>SWD/Form</b> No.02/CRS/Ver1.0
<b>Effective Date:</b> 08-12-2023	<b>Version</b> 2.0	<b>Page No:</b> 8 of 31

## Hardware / software requirement:

### Software:

- Notepad/HTML editor/CoffeeCup
- Angular / Angular JS / React / BootStrap
- Dreamweaver / Figma
- MS IE / Chrome / FireFox / Netscape /MS Edge

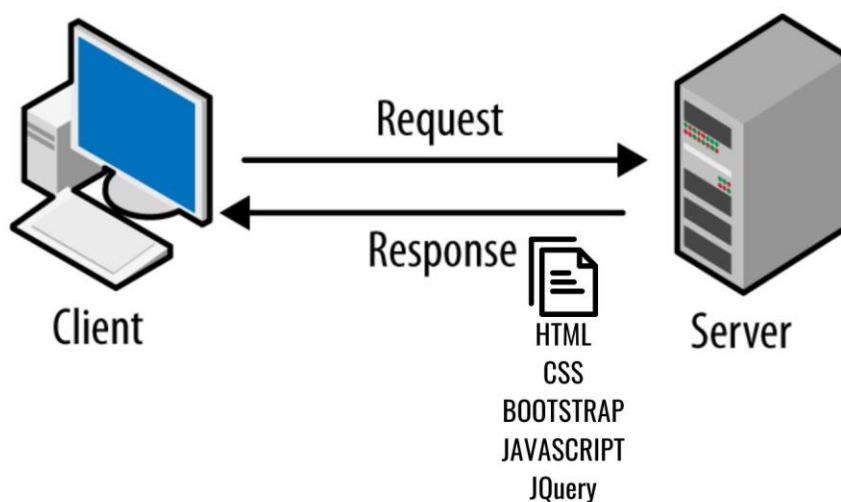
### Hardware:

- A minimum computer system that will help you access all the tools in the courses is a Pentium 166 or better
- 64 Megabytes of RAM or better

	<b>Prepared by (Student)</b>	<b>Approved by (Faculty)</b>
	<b>Project Group No: 01</b>	<b>Lê Thanh Nhân</b>
<b>Signature</b>		
<b>Date</b>		

<b>Design Plan:</b> Makeup	<b>Document Name:</b> Architecture and design of the project	<b>SWD/Form No.03/ARD/Ver1.0</b>
<b>Effective Date:</b> 08-12-2023	<b>Version</b> 3.0	<b>Page No: 9 of 31</b>

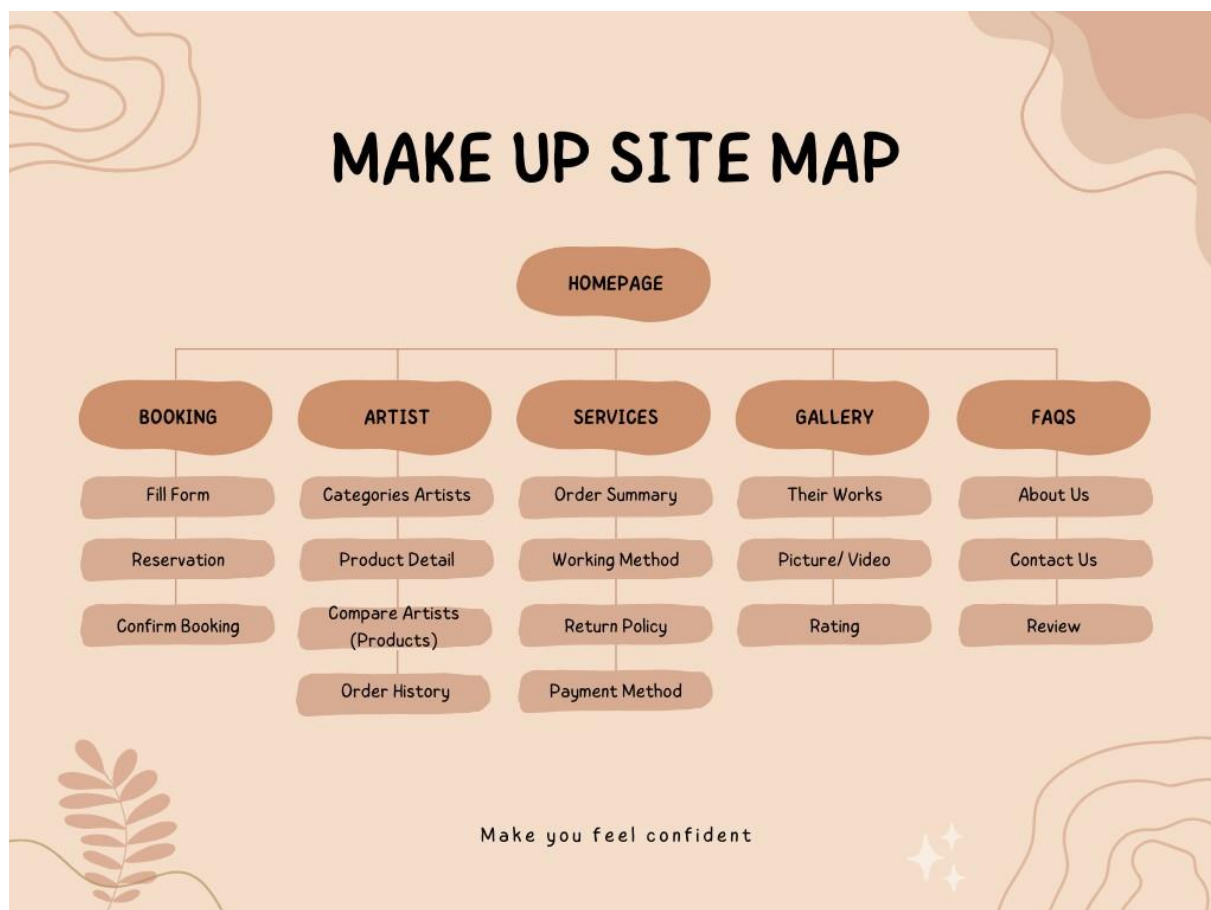
## Architecture and design of the project



	<b>Prepared by (Student)</b> Project Group No: 01	<b>Approved by (Faculty)</b> Lê Thanh Nhân
<b>Signature</b>		
<b>Date</b>		

<b>Design Plan:</b> Makeup	<b>Document Name:</b> SiteMap	<b>SWD/Form</b> No.04/SM/Ver1.0
<b>Effective Date:</b> 08-12-2023	<b>Version</b> 1.0	<b>Page No:</b> 10 of 31

## SiteMap



	<b>Prepared by (Student)</b> Project Group No: 01	<b>Approved by (Faculty)</b> Lê Thanh Nhân
<b>Signature</b>		
<b>Date</b>		

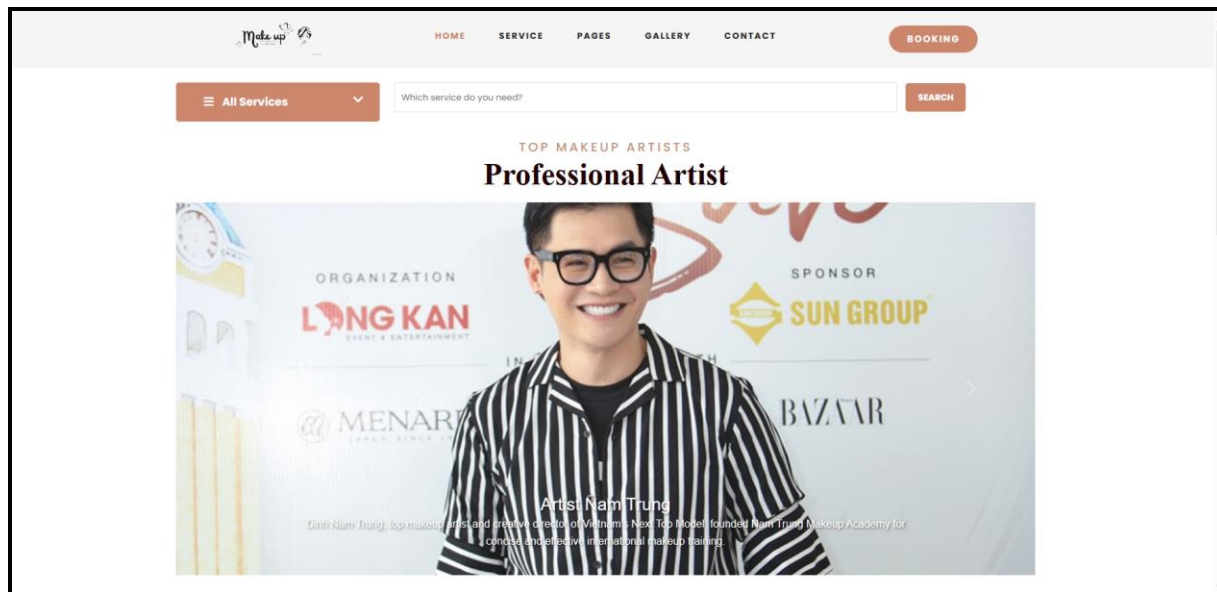


<b>Design Plan:</b> Makeup	<b>Document Name:</b> Screen shots	<b>SWD/Form No.05/SS/Ver1.0</b>
<b>Effective Date:</b> 08-12-2023	<b>Version</b> 2.0	<b>Page No:</b> 11 of 31

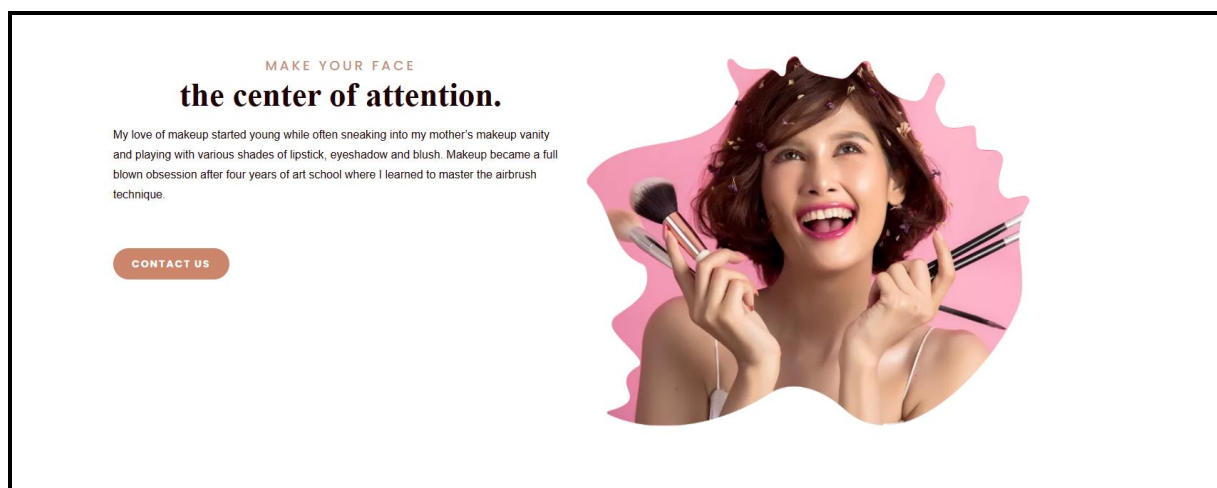
# Screen shots

## I. Homepage:

### I.1.



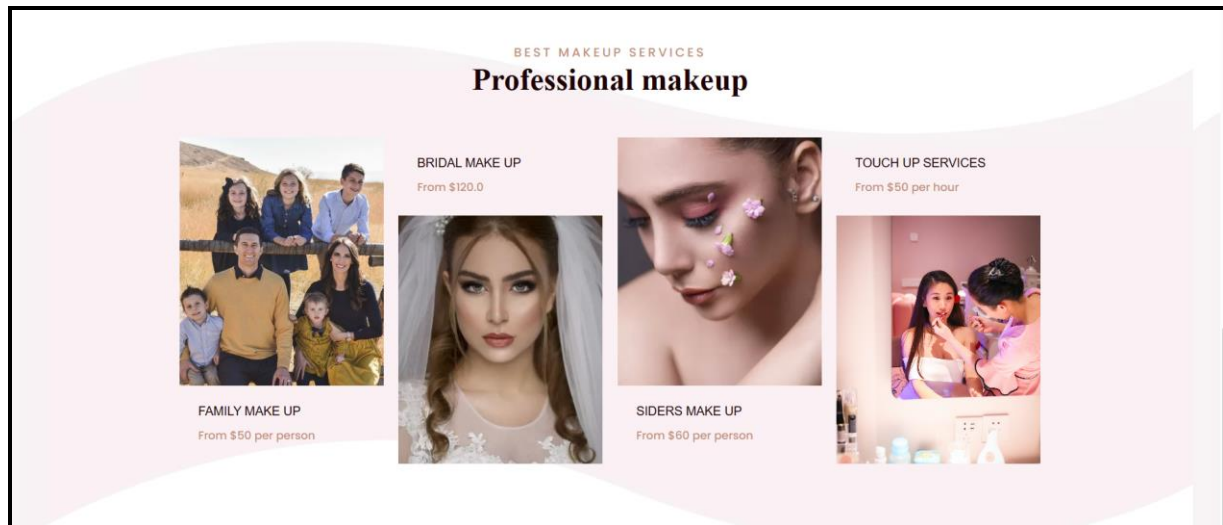
### I.2.



### I.3.

	<b>Prepared by (Student)</b> <b>Project Group No: 01</b>	<b>Approved by (Faculty)</b> <b>Lê Thanh Nhân</b>
<b>Signature</b>		
<b>Date</b>		

<b>Design Plan:</b> Makeup	<b>Document Name:</b> Screen shots	<b>SWD/Form</b> No.05/SS/Ver1.0
<b>Effective Date:</b> 08-12-2023	<b>Version</b> 2.0	<b>Page No:</b> 12 of 31



**Description** : The home page displays with a horizontal navigation menu that includes tags such as "Home", "Service", "Pages", "Gallery", "Contact", and "Booking" and displays the main information of the website

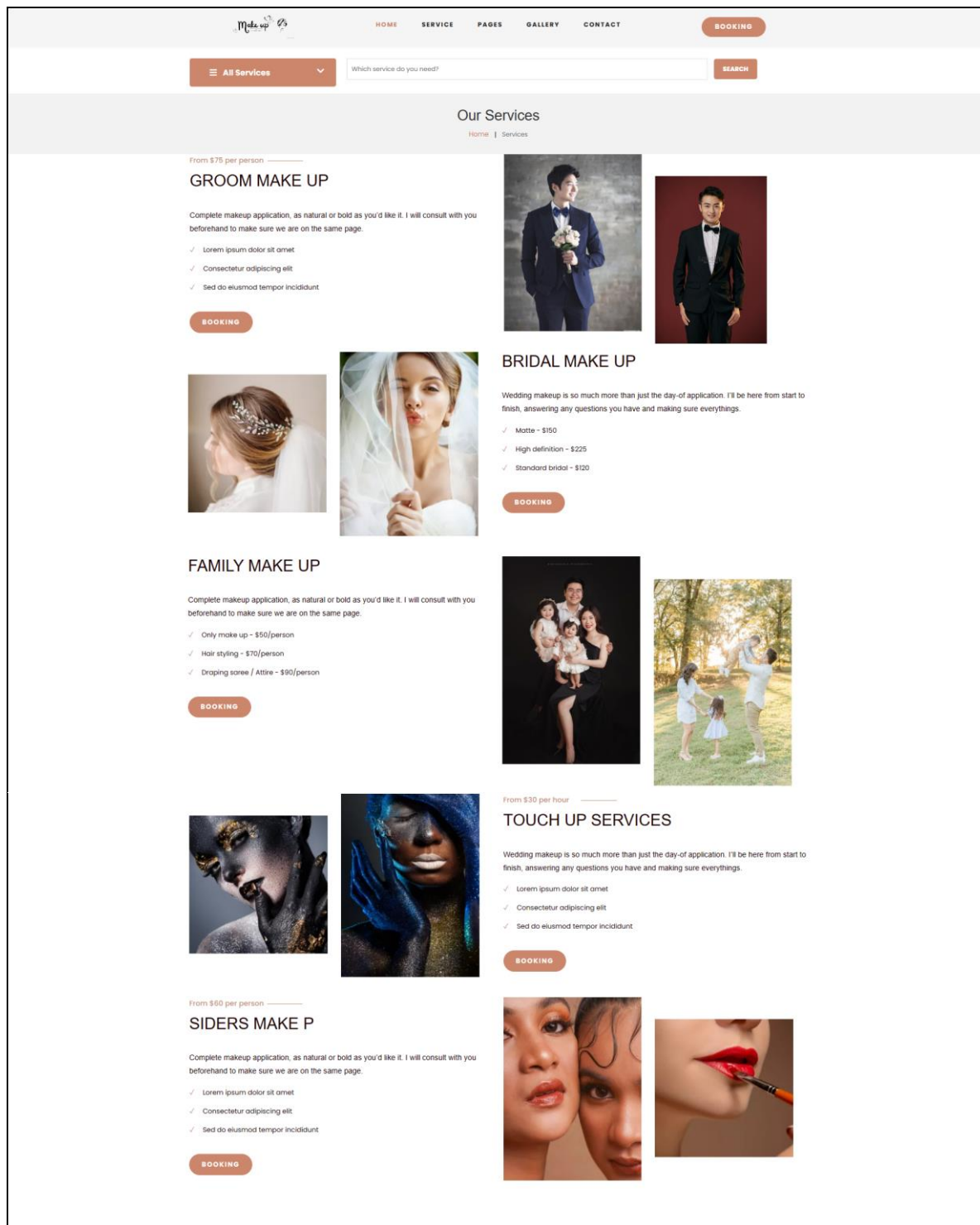
**From** : Opened on first launch and from a horizontal menu including logo and navigation named "Home"

**To** : You can reach pages like Home, Artist, Detail Artists, Services, Gallery, Contact, Booking.

	<b>Prepared by (Student)</b> Project Group No: 01	<b>Approved by (Faculty)</b> Lê Thanh Nhân
<b>Signature</b>		
<b>Date</b>		

<b>Design Plan:</b> Makeup	<b>Document Name:</b> Screen shots	<b>SWD/Form No.05/SS/Ver1.0</b>
<b>Effective Date:</b> 08-12-2023	<b>Version 2.0</b>	<b>Page No: 13 of 31</b>

## II. Service Page:



	<b>Prepared by (Student)</b> <b>Project Group No: 01</b>	<b>Approved by (Faculty)</b> <b>Lê Thanh Nhân</b>
<b>Signature</b>		
<b>Date</b>		

<b>Design Plan:</b> Makeup	<b>Document Name:</b> Screen shots	<b>SWD/Form</b> No.05/SS/Ver1.0
<b>Effective Date:</b> 08-12-2023	<b>Version</b> 2.0	<b>Page No:</b> 14 of 31

**Description** : This is service's page. This page will list all the service that we cooperated with

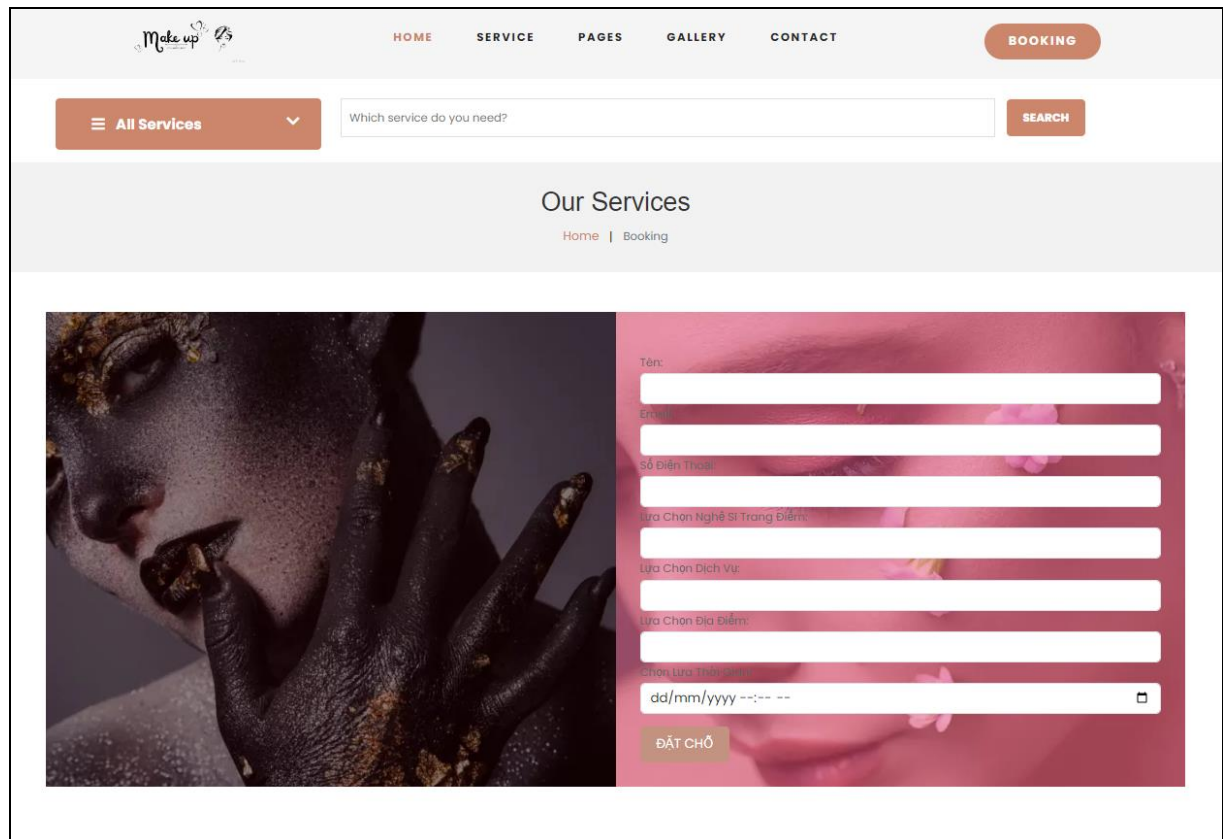
**From** : At the homepage, click on “Services” on the nav bar, at there you will see a drop down, and the page was put at there

**To** : To proceed with booking our services, please click on the “Booking” button associated with the service you desire. You will be redirected to our booking page, where you can select the date, time, and provide the necessary personal information.

	<b>Prepared by (Student)</b> Project Group No: 01	<b>Approved by (Faculty)</b> Lê Thanh Nhân
<b>Signature</b>		
<b>Date</b>		

<b>Design Plan:</b> Makeup	<b>Document Name:</b> Screen shots	<b>SWD/Form</b> No.05/SS/Ver1.0
<b>Effective Date:</b> 08-12-2023	<b>Version</b> 2.0	<b>Page No:</b> 15 of 31

### III. Booking Page



**Description** : This “Booking” page is designed for the utmost convenience of our clients looking to schedule beauty services. Featuring a user-friendly interface, you can quickly and easily input your personal information, select the desired service type, specific date and time, and any special requests.

**From** : On the homepage, click on the “Service” (or button “Booking) tab in the navigation bar. A drop-down menu will display a list of services. Select "Booking" from this menu to be redirected to this page.

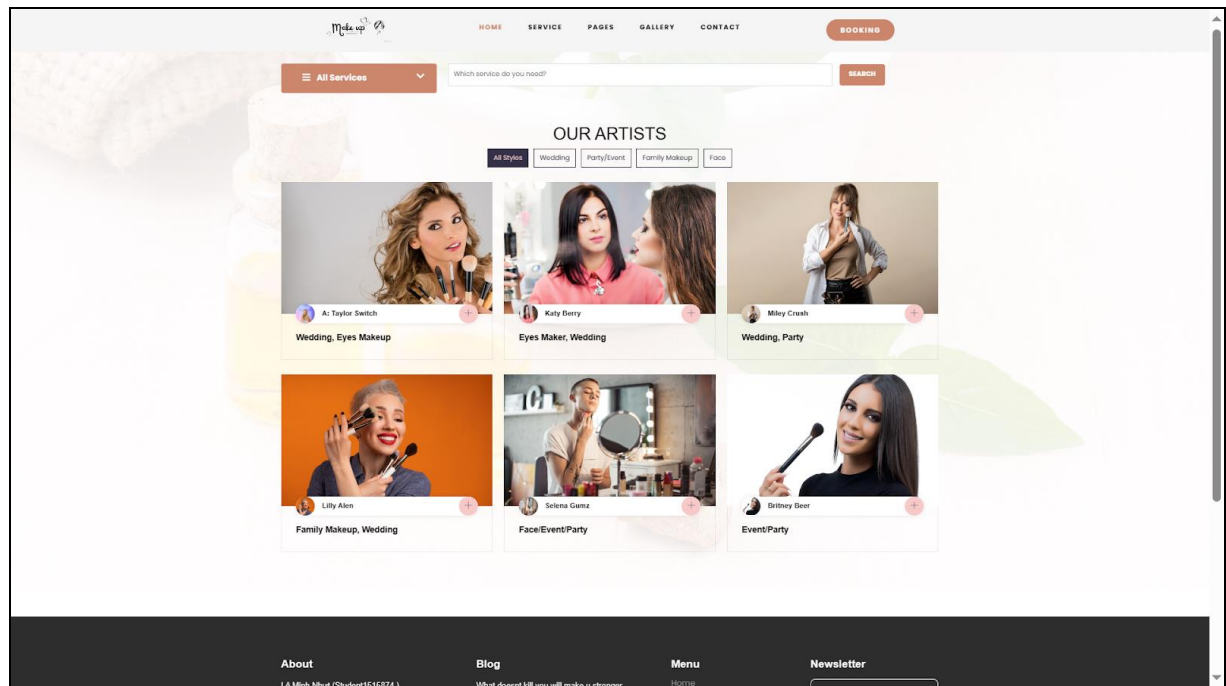
**To** : After filling in all required information and selecting your service, click the “Book Now” button to submit your booking request. A booking confirmation

	<b>Prepared by (Student)</b> <b>Project Group No: 01</b>	<b>Approved by (Faculty)</b> <b>Lê Thanh Nhân</b>
<b>Signature</b>		
<b>Date</b>		

<b>Design Plan:</b> Makeup	<b>Document Name:</b> Screen shots	<b>SWD/Form</b> No.05/SS/Ver1.0
<b>Effective Date:</b> 08-12-2023	<b>Version</b> 2.0	<b>Page No:</b> 16 of 31

will be sent to you via email or text message to finalize the process. Ensure that you have reviewed all information carefully before submitting so that we can provide you with the best possible service.

#### IV. Artists Page



**Description** : This is artist's page. This page will list all the artists that we cooperated with

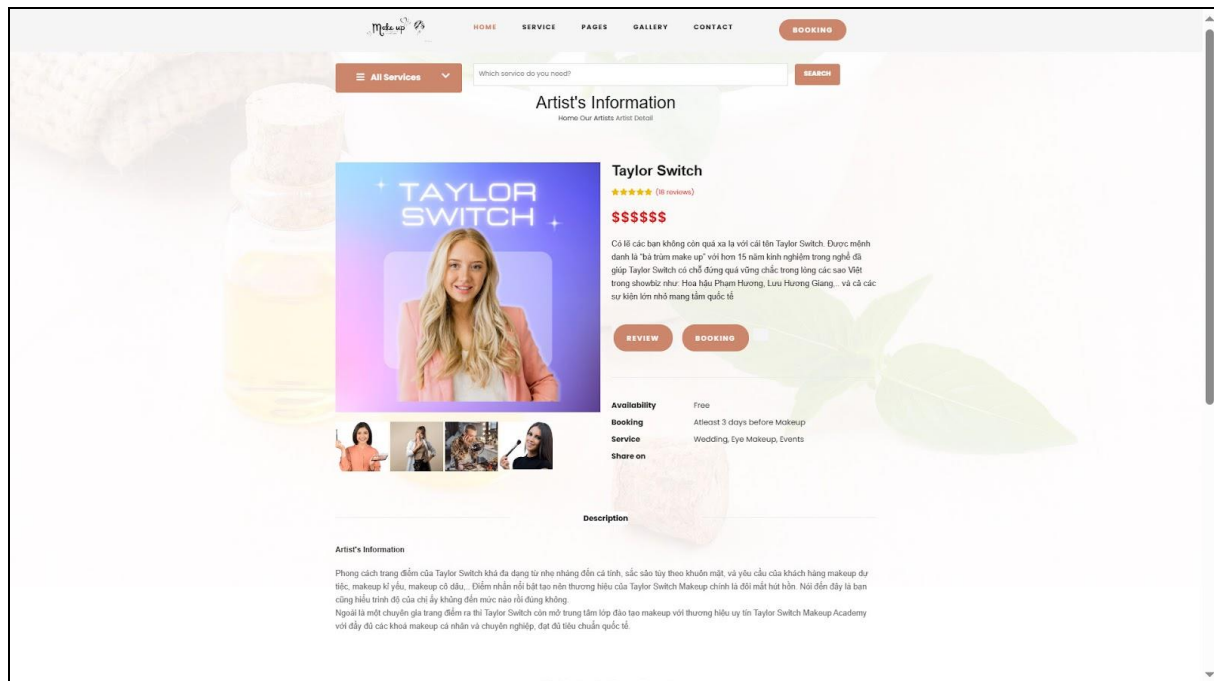
**From** : At the homepage, click on "PAGES" on the nav bar, at there you will see a drop down, and the page was put at there.

**To** : This page was link to "ARTIST DETAIL" page, "GALLERY" page, "SERVICES" page, and also "HOME"

	<b>Prepared by (Student)</b> Project Group No: 01	<b>Approved by (Faculty)</b> Lê Thanh Nhân
<b>Signature</b>		
<b>Date</b>		

<b>Design Plan:</b> Makeup	<b>Document Name:</b> Screen shots	<b>SWD/Form No.05/SS/Ver1.0</b>
<b>Effective Date:</b> 08-12-2023	<b>Version 2.0</b>	<b>Page No: 17 of 31</b>

## V. Artist Detail Page



**Description** : This is an artist detail page. This page will write about the artists such as their work, their style, ...

**From** : At the homepage, click on “PAGES” on the nav bar, at there you will see a drop down, and the artist detail page was put at there.

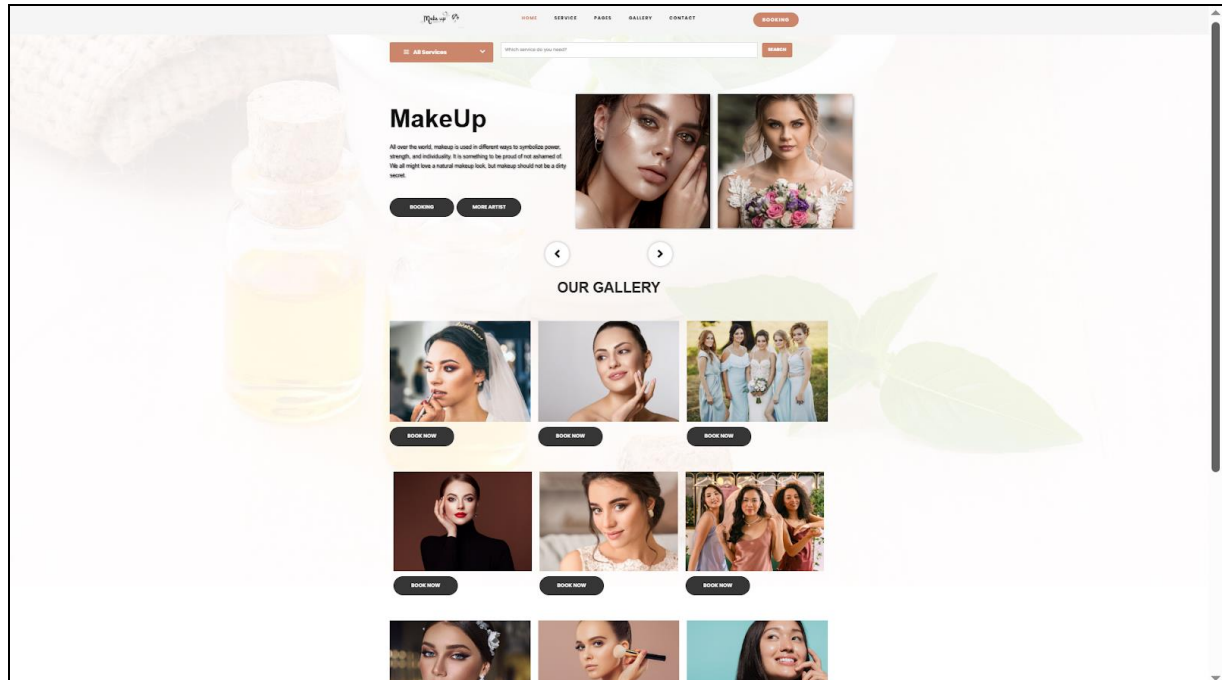
**To** : This page was link to “ARTIST” “GALLERY” page, “SERVICES” page, and also “HOME”

	<b>Prepared by (Student)</b> <b>Project Group No: 01</b>	<b>Approved by (Faculty)</b> <b>Lê Thanh Nhân</b>
<b>Signature</b>		
<b>Date</b>		



<b>Design Plan:</b> Makeup	<b>Document Name:</b> Screen shots	<b>SWD/Form</b> No.05/SS/Ver1.0
<b>Effective Date:</b> 08-12-2023	<b>Version</b> 2.0	<b>Page No:</b> 18 of 31

## VI. Gallery Page



**Description** : This is GALLERY page. This page will show some project' picture like: wedding, events.

**From** : At the homepage, click on “GALLERY” on the nav bar.

**To** : This page was link to “ARTIST DETAIL” and “HOME” page.

	<b>Prepared by (Student)</b> Project Group No: 01	<b>Approved by (Faculty)</b> Lê Thanh Nhân
<b>Signature</b>		
<b>Date</b>		



<b>Design Plan:</b> Makeup	<b>Document Name:</b> Screen shots	<b>SWD/Form</b> No.05/SS/Ver1.0
<b>Effective Date:</b> 08-12-2023	<b>Version</b> 2.0	<b>Page No:</b> 19 of 31

## VII. Review Page

**Artist Review**

Taylor Switch

**4.0** (18 reviews)

Excellent 10  
Good 4  
Average 3  
Poor 1  
Terrible 0

Full Name:  Name  
Email Address:  Email

Comment:  Write something...

**COMMENT** **UPLOAD**

Pictures of some customers

Comments:

**Comments:**

**Ricardo Lagosi** 10 Sept  
4.0 ★★★★★  
An artist with a very professional working style, I am very satisfied and I will come back next time

**Gordonro Brown** 27 Sept  
4.0 ★★★★★  
The makeup style is gentle and delicate, I feel more confident when going to parties, thank you.

**SEE MORE**

**Description** : This is the "Reviews" page. This page will see their previous customer reviews and ratings and customers can leave their reviews and ratings.

	<b>Prepared by (Student)</b> <b>Project Group No: 01</b>	<b>Approved by (Faculty)</b> <b>Lê Thanh Nhân</b>
<b>Signature</b>		
<b>Date</b>		

<b>Design Plan:</b> Makeup	<b>Document Name:</b> Screen shots	<b>SWD/Form</b> No.05/SS/Ver1.0
<b>Effective Date:</b> 08-12-2023	<b>Version</b> 2.0	<b>Page No:</b> 20 of 31

**From** : At the home page, click “PAGES” on the navigation bar, select "Reviews" page, OR at the “ArtistsDetail” page, select “Review” button.

**To** : On the review page and display notifications.

	<b>Prepared by (Student)</b>	<b>Approved by (Faculty)</b>
	<b>Project Group No:</b> 01	<b>Lê Thanh Nhân</b>
<b>Signature</b>		
<b>Date</b>		

<b>Design Plan:</b> Makeup	<b>Document Name:</b> Screen shots	<b>SWD/Form No.05/SS/Ver1.0</b>
<b>Effective Date:</b> 08-12-2023	<b>Version 2.0</b>	<b>Page No: 21 of 31</b>

## VIII. Contact Page

The screenshot shows a contact page for a business named 'make up'. The page has a navigation bar with links: HOME, SERVICE, PAGES, GALLERY, CONTACT, and a prominent BOOKING button. The main content area includes a 'Contact Us' form with fields for Full Name, Email Address, Subject, and Message, followed by a 'SEND MESSAGE' button. To the right of the form is a map of Houston, Texas, showing various locations like Pasadena, Strawberry Park, and Deer Park. Below the map and form, there are four circular icons representing different contact methods: Address, Phone, Email, and Website. The footer section is dark gray and contains four columns: About (listing three students), Blog (with a quote), Menu (listing Home, About, Service, Blog, Contact us), and Newsletter (with an email input field, a SUBSCRIBE button, and contact information).

	<b>Prepared by (Student)</b> <b>Project Group No: 01</b>	<b>Approved by (Faculty)</b> <b>Lê Thanh Nhân</b>
<b>Signature</b>		
<b>Date</b>		

<b>Design Plan:</b> Makeup	<b>Document Name:</b> Screen shots	<b>SWD/Form</b> No.05/SS/Ver1.0
<b>Effective Date:</b> 08-12-2023	<b>Version</b> 2.0	<b>Page No:</b> 22 of 31

**Description** : This is the "Contact Us" page. This page displays the information of the website, including: address, phone number, email, web address, and users can also leave information for support.

**From** : At the home page, click “Contact” on the navigation bar OR click "Contact" button in the content section of the homepage.

**To** : On the Contact Us page and displays, information and notifications

	<b>Prepared by (Student)</b>	<b>Approved by (Faculty)</b>
	<b>Project Group No: 01</b>	<b>Lê Thanh Nhân</b>
<b>Signature</b>		
<b>Date</b>		

<b>Design Plan:</b> Makeup	<b>Document Name:</b> Testing document	<b>SWD/Form</b> No.06/TD/Ver1.0
<b>Effective Date:</b> 08-12-2023	<b>Version</b> 1.0	<b>Page No:</b> 23 of 31

## Testing document

Sr.No	Features Tested	Remarks
1	Does the administrator have all the rights to create and delete the records?	OK
2	Are all the records properly fed into the appropriate database?	OK
3	Have all the Design and Coding Standards been followed and implemented?	OK
4	Is the GUI design consistent all over?	OK
5	Is the navigation sequence correct through all the forms/ screens in the application?	OK
6	Is exception handling mechanism implemented in all the screens?	OK
7	Are all the program codes working?	OK

	<b>Prepared by (Student)</b> Project Group No: 01	<b>Approved by (Faculty)</b> Lê Thanh Nhân
<b>Signature</b>		
<b>Date</b>		

<b>Design Plan:</b> Makeup	<b>Document Name:</b> Final checklist	<b>SWD/Form</b> No.07/FC/Ver1.0
<b>Effective Date:</b> 08-12-2023	<b>Version</b> 1.0	<b>Page No:</b> 24 of 31

## Final checklist

Sr.No	Aspected Tested	Yes	No	NA	Suggestion/ Remarks
1	Are all the users able to search for a particular Artist?	Yes			OK
2	Are all the galleries, record demo sessions saved and retrieved when required?	Yes			OK
3	Have all the modules been properly integrated and are completely functional?	Yes			OK
4	Are the GUI contents devoid of spelling mistakes?	Yes			OK
5	Is the application user-friendly?	Yes			OK
6	Is the project published properly into a setup file?	Yes			OK

	<b>Prepared by (Student)</b> Project Group No: 01	<b>Approved by (Faculty)</b> Lê Thanh Nhân
<b>Signature</b>		
<b>Date</b>		

<b>Design Plan:</b> Makeup	<b>Document Name:</b> Task Sheet	<b>SWD/Form</b> No.08/TS/Ver1.0
<b>Effective Date:</b> 08-12-2023	<b>Version</b> 3.0	<b>Page No:</b> 25 of 31

No	Member	Contents	Page Name	Activity Plan	Date of Preparation of Activity Plan		
				Planed Start Date	Actual Start Date	Actual Days	Status
1	Lê Minh Nhựt	Homepage	homepage.html	08-12-2023	15-12-2023	7	OK
2		Booking	booking.html	08-12-2023	15-12-2023	7	OK
3		Service	service.html	08-12-2023	15-12-2023	7	OK
1	Nguyễn Trung Kiên	Review Page	review.html	08-12-2023	15-12-2023	7	OK
2		Contact	contact.html	08-12-2023	15-12-2023	7	OK
1	Phạm Đức Quỳnh	Artist Grid Page	artist-grid.html	08-12-2023	15-12-2023	7	OK
2		Artist Detail Page	artist-detail.html	08-12-2023	15-12-2023	7	OK
		Gallery Page	gallery.html	08-12-2023	15-12-2023	7	OK

	<b>Prepared by (Student)</b>	<b>Approved by (Faculty)</b>
	<b>Project Group No:</b> 01	<b>Lê Thanh Nhân</b>
<b>Signature</b>		
<b>Date</b>		