



Relatório de Vendas

Selecione a data

01/09/2013

01/12/2014



118,73 Mi

Soma de vendas

1,13 Mi

Unidades vendidas

9,21 Mi

Soma de Descontos

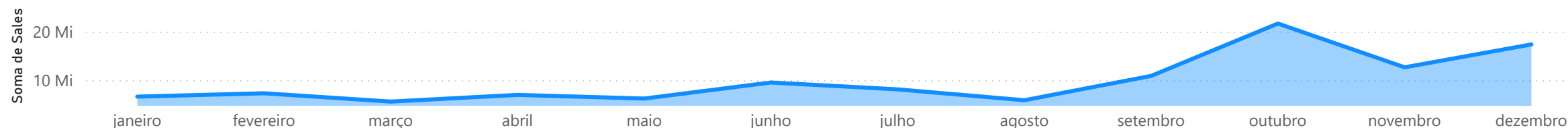
127,93 Mi

Soma de Vendas Brutas

101,83 Mi

Soma de COGS

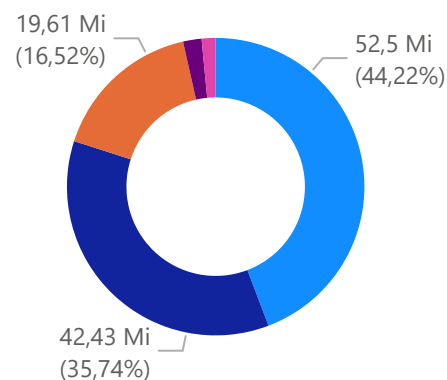
Soma de Vendas por Mês



Vendas x Segmentos

Bar Chart

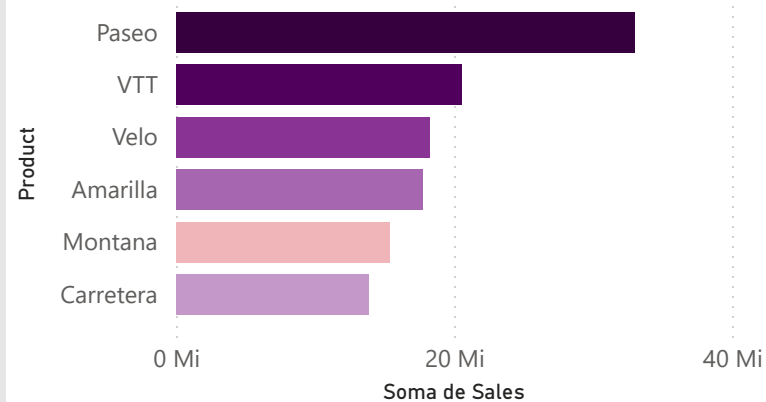
Pie Chart



Segment

- Government
- Small Business
- Enterprise
- Midmarket
- Channel Part...

Vendas x Produtos



Vendas x Países - map

Tree Map

Map Chart





Relatório de Lucro

2013

2014

Ano

2013

Country

2013

3.878.464,51

2014

13.015.237,75

Soma de Profit
16.893.702,26

Canada
803.671,78

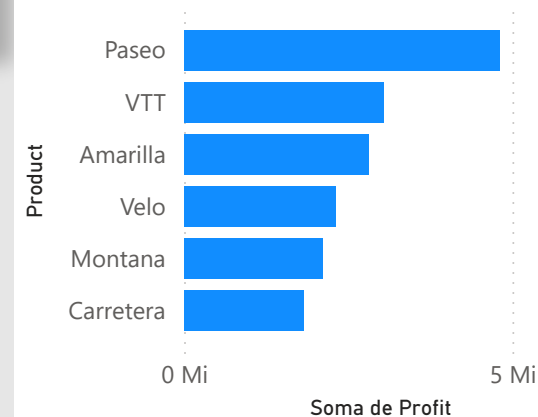
France
811.332,17

Germany
1.118.219,47


Mexico
592.670,26

United States of Ameri...
552.570,83

Soma de Profit por Product



Soma de Profit por Segment



Soma de Profit por Trimestre

