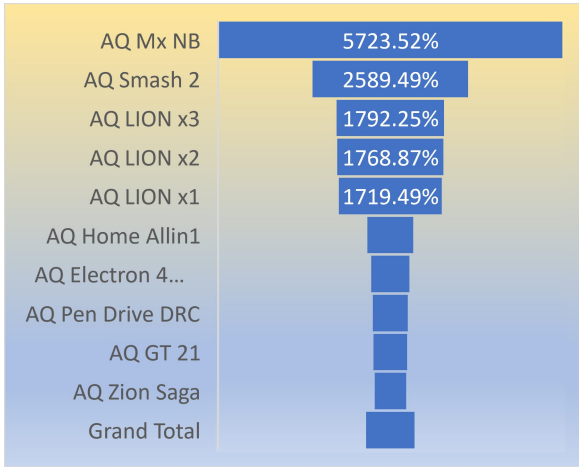


| Filters  |     |
|----------|-----|
| Region   | All |
| market   | All |
| Customer | All |

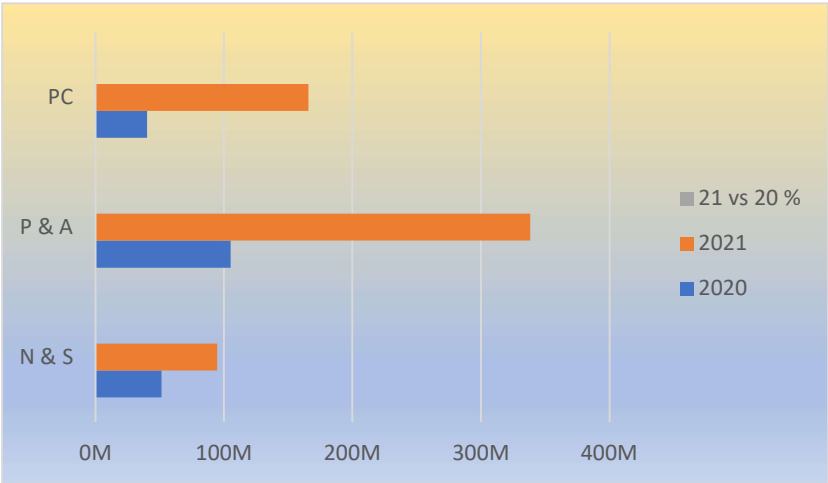
| Products Name      | 21 vs 20 %     |
|--------------------|----------------|
| AQ Mx NB           | 5723.52%       |
| AQ Smash 2         | 2589.49%       |
| AQ LION x3         | 1792.25%       |
| AQ LION x2         | 1768.87%       |
| AQ LION x1         | 1719.49%       |
| AQ Home Allin1     | 768.99%        |
| AQ Electron 4 36   | 641.26%        |
| AQ Pen Drive DR    | 587.66%        |
| AQ GT 21           | 561.14%        |
| AQ Zion Saga       | 528.55%        |
| <b>Grand Total</b> | <b>808.04%</b> |



## Top 10 Products/Percentage Growth, All Values in GBP

| Filters  |     |
|----------|-----|
| region   | All |
| customer | All |

| Row Labels         | 2020        | 2021        | 21 vs 20 %     |
|--------------------|-------------|-------------|----------------|
| N & S              | 51M         | 95M         | 184.38%        |
| P & A              | 105M        | 338M        | 321.53%        |
| PC                 | 40M         | 166M        | 413.70%        |
| <b>Grand Total</b> | <b>197M</b> | <b>599M</b> | <b>304.48%</b> |



## Division Level Report, All Values in GBP

| Filters  |     |
|----------|-----|
| region   | All |
| market   | All |
| customer | All |


| Row Labels         | Total_Qty  |
|--------------------|------------|
| AQ Master wired    | 4M         |
| AQ Master wirele   | 4M         |
| AQ Gamers Ms       | 4M         |
| AQ Gamers          | 3M         |
| AQ Master wirele   | 3M         |
| <b>Grand Total</b> | <b>19M</b> |



**Top 5 Products/Qty**

| Filters  |     |
|----------|-----|
| region   | All |
| market   | All |
| customer | All |

| Row Labels         | Total_Qty     |
|--------------------|---------------|
| AQ GEN Z           | 63059         |
| AQ Gamer 1         | 51721         |
| AQ Smash 2         | 36029         |
| AQ Home Allin1     | 15224         |
| AQ HOME Allin1     | 8854          |
| <b>Grand Total</b> | <b>174887</b> |



**Bottom 5 Products/Qty**

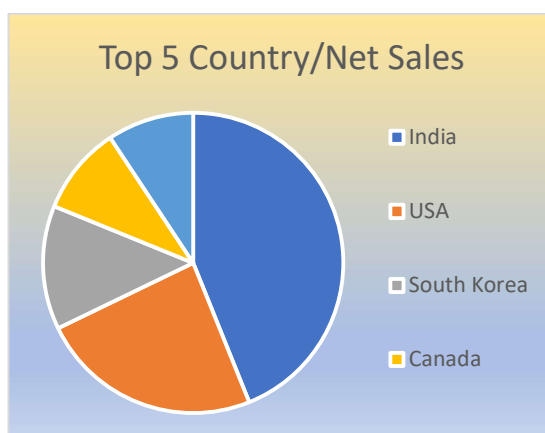
| Filters  |     |
|----------|-----|
| region   | All |
| market   | All |
| customer | All |

| Product Name                      | 20_qty | 21_Qty     |
|-----------------------------------|--------|------------|
| AQ Maxima Ms                      |        | 2M         |
| AQ Trigger Ms                     |        | 2M         |
| AQ Qwerty Ms                      |        | 2M         |
| AQ Qwerty                         |        | 2M         |
| AQ Trigger                        |        | 1M         |
| AQ Wi Power Dx3                   |        | 1M         |
| AQ Lumina Ms                      |        | 0M         |
| AQ Clx3                           |        | 0M         |
| AQ Marquee P3                     |        | 0M         |
| AQ MB Lito                        |        | 0M         |
| AQ Electron 3 3600 Desktop Proces |        | 0M         |
| AQ Gen Y                          |        | 0M         |
| AQ MB Lito 2                      |        | 0M         |
| AQ Marquee P4                     |        | 0M         |
| AQ GEN Z                          |        | 0M         |
| AQ HOME Allin1 Gen 2              |        | 0M         |
| <b>Grand Total</b>                |        | <b>11M</b> |

## New Products 2021, All Values in GBP

| Filters  |     |
|----------|-----|
| region   | All |
| customer | All |

| Country            | 2021_Net_Sales |
|--------------------|----------------|
| India              | 161M           |
| USA                | 88M            |
| South Korea        | 49M            |
| Canada             | 35M            |
| United Kingdom     | 34M            |
| <b>Grand Total</b> | <b>367M</b>    |



## Top 5 Countries by 2021 Net Sales, All Values in GBP