

SETTING UP THE APPLICATION ENVIRONMENT

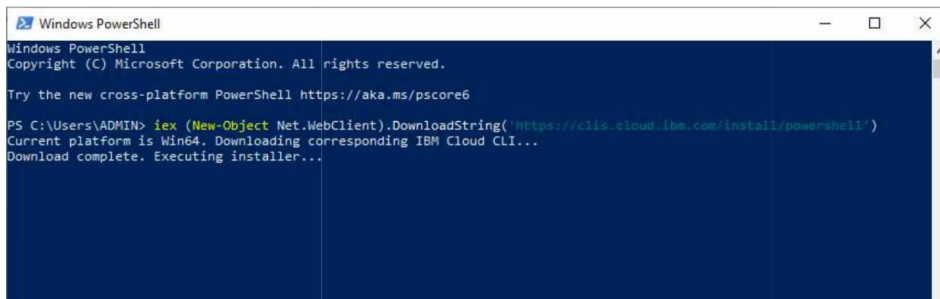
IBM CLOUD CLI INSTALLATION

DATE	27 October 2022
TEAM ID	PNT2022TMID00415
PROJECT NAME	Inventory Management System for Retailers

RUN THE FOLLOWING COMMAND AS ADMINISTRATOR IN POWERSHELL:

Command :

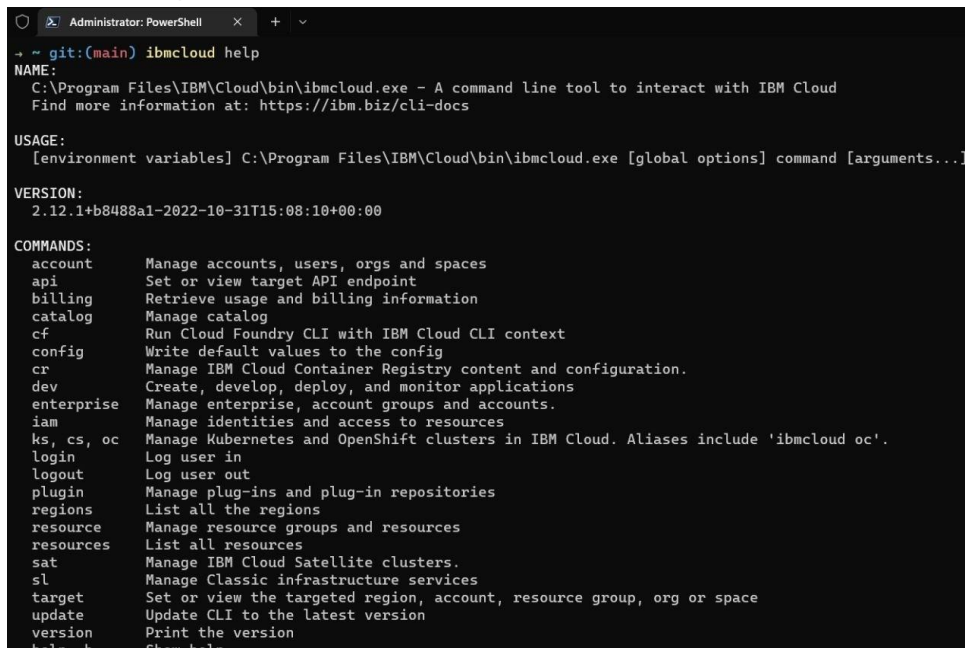
```
iex(New-Object Net.WebClient).DownloadString('https://clis.cloud.ibm.com/install/powershell')
```



CHECK IF IBM CLOUD CLI IS CORRECTLY INSTALLED:

Command :

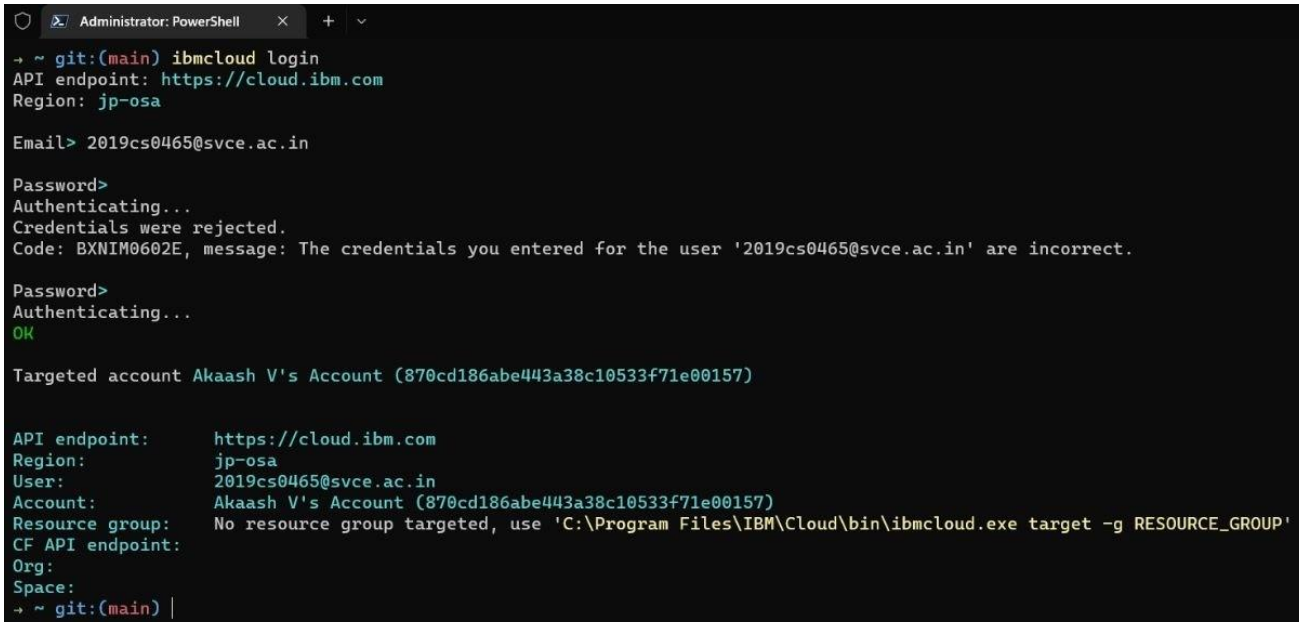
```
ibmcloud help
```



CONFIGURE OUR ENVIRONMENT:

Command :

ibmcloud login



```
Administrator: PowerShell
→ ~ git:(main) ibmcloud login
API endpoint: https://cloud.ibm.com
Region: jp-osa

Email> 2019cs0465@svce.ac.in

Password>
Authenticating...
Credentials were rejected.
Code: BXNIM0602E, message: The credentials you entered for the user '2019cs0465@svce.ac.in' are incorrect.

Password>
Authenticating...
OK

Targeted account Akaash V's Account (870cd186abe443a38c10533f71e00157)

API endpoint:      https://cloud.ibm.com
Region:           jp-osa
User:             2019cs0465@svce.ac.in
Account:          Akaash V's Account (870cd186abe443a38c10533f71e00157)
Resource group:   No resource group targeted, use 'C:\Program Files\IBM\Cloud\bin\ibmcloud.exe target -g RESOURCE_GROUP'
CF API endpoint:
Org:
Space:
→ ~ git:(main) |
```