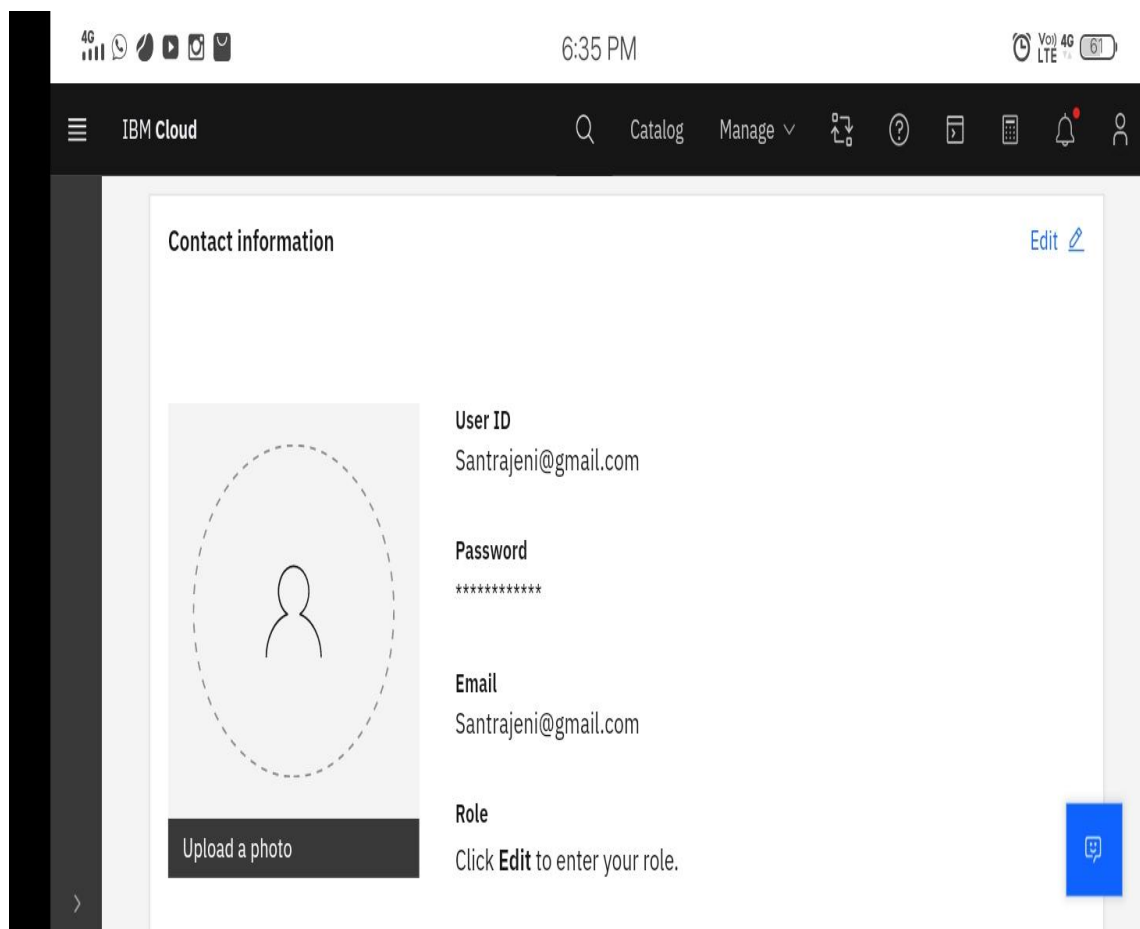


## Project Name : Retail Store Stock Inventory Analytics

Team ID :PNT2022TMID34348

### Team Leader

- NAME : Jenifa Thires U
- REG.NO : 960519106033
- BRANCH : Electronics & Communication Engineering



The screenshot displays the IBM Cloud user interface. At the top, the status bar shows 4G connectivity, signal strength, and battery level. The time is 6:35 PM. The header bar includes the IBM Cloud logo, a search icon, and navigation links for Catalog, Manage, and a dropdown menu. The main content area is titled "Contact information" and features an "Edit" link. Below the title, there is a large dashed oval placeholder for a profile picture with a person icon and a button labeled "Upload a photo". To the right of the photo placeholder, the following fields are visible: "User ID" with the value "Santrajeni@gmail.com", "Password" with masked characters "\*\*\*\*\*", "Email" with the value "Santrajeni@gmail.com", and "Role" with the instruction "Click Edit to enter your role." A blue chat bubble icon is located in the bottom right corner of the page.

4G 6:35 PM 4G LTE 61

IBM Cloud Q Catalog Manage ? ? ? ? ? ? ? ?

Contact information Edit

Upload a photo

User ID  
Santrajeni@gmail.com

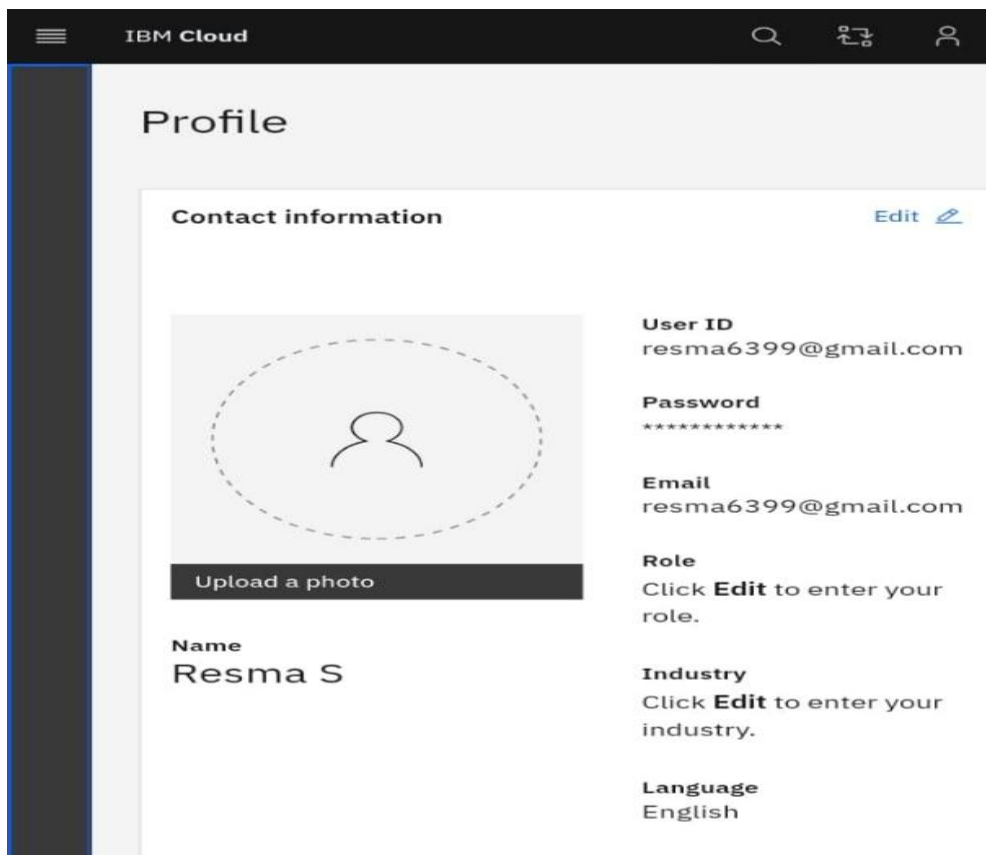
Password  
\*\*\*\*\*

Email  
Santrajeni@gmail.com

Role  
Click Edit to enter your role.

### Team Member - 1

- **NAME** : Resma S
- **REG.NO** : 960519106053
- **BRANCH** : Electronics & Communication Engineering






The screenshot shows the IBM Cloud user profile interface. At the top, there is a dark header with the IBM Cloud logo, a search icon, a language icon, and a user icon. Below the header, the page title "Profile" is displayed. The main content area is titled "Contact information" and includes an "Edit" link with a pencil icon. On the left, there is a placeholder for a profile picture with a dashed oval and a person icon, and a button labeled "Upload a photo". Below this, the "Name" is listed as "Resma S". On the right, several fields are displayed: "User ID" (resma6399@gmail.com), "Password" (masked with asterisks), "Email" (resma6399@gmail.com), "Role" (with a prompt to click "Edit" to enter a role), "Industry" (with a prompt to click "Edit" to enter an industry), and "Language" (English).

Field	Value
Name	Resma S
User ID	resma6399@gmail.com
Password	*****
Email	resma6399@gmail.com
Role	Click <b>Edit</b> to enter your role.
Industry	Click <b>Edit</b> to enter your industry.
Language	English

## Team Member - 2


- **NAME** : Pushpa K
- **REG.NO** : 960519106050
- **BRANCH** : Electronics & Communication Engineering


**IBM Cloud**



## Profile

**Contact information**

Edit 



Upload a photo

**Name**  
Pushpa K

**User ID**  
hps284126@gmail.com

**Password**  
\*\*\*\*\*

**Email**  
hps284126@gmail.com

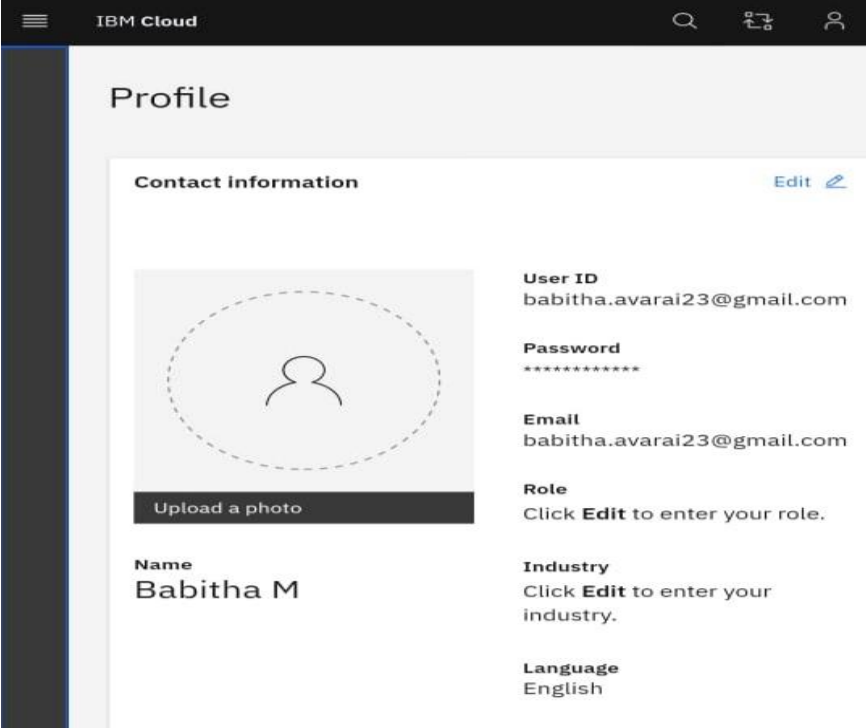
**Role**  
Click **Edit** to enter your role.

**Industry**  
Click **Edit** to enter your industry.

**Language**  
English

### Team Member - 3

- **NAME** : Babitha M
- **REG.NO** : 960519106024
- **BRANCH** : Electronics & Communication Engineering




The screenshot shows the IBM Cloud user profile interface. At the top, there's a dark header with the IBM Cloud logo and navigation icons. Below the header, the page is titled "Profile". The main content area is divided into two columns. The left column contains a "Contact information" section with a dashed circle placeholder for a profile picture and a button labeled "Upload a photo". Below this, the "Name" is listed as "Babitha M". The right column contains several fields: "User ID" (babitha.avarai23@gmail.com), "Password" (masked with asterisks), "Email" (babitha.avarai23@gmail.com), "Role" (with a note to click "Edit" to enter a role), "Industry" (with a note to click "Edit" to enter an industry), and "Language" (English). An "Edit" button with a pencil icon is located at the top right of the contact information section.

IBM Cloud

## Profile

**Contact information** [Edit](#)



[Upload a photo](#)

**Name**  
Babitha M

**User ID**  
babitha.avarai23@gmail.com

**Password**  
\*\*\*\*\*

**Email**  
babitha.avarai23@gmail.com

**Role**  
Click **Edit** to enter your role.

**Industry**  
Click **Edit** to enter your industry.

**Language**  
English