

DHL Logistics Facilities

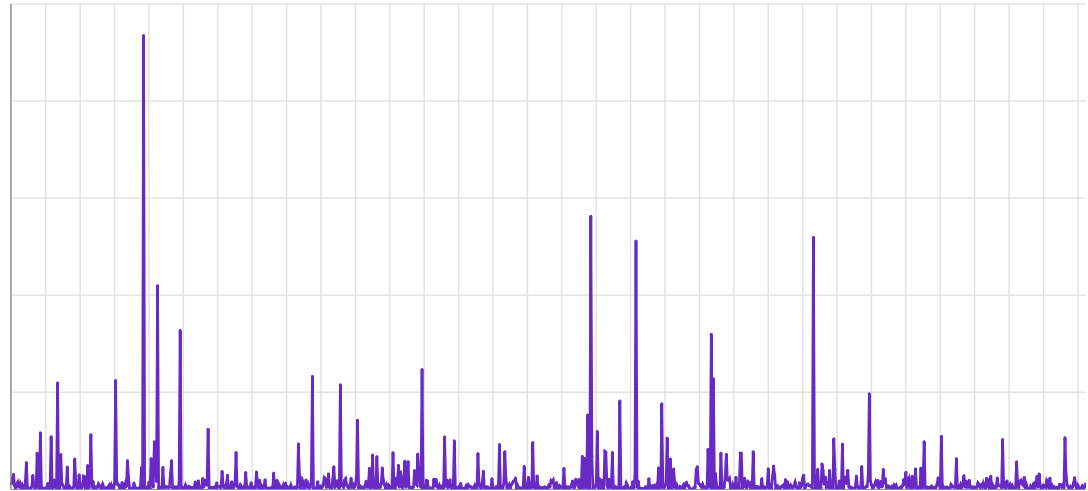
Using Data Analytics



CITYWISE NUMBER OF OBJECTS SERVICED

- *This scene represents city wise number of objects serviced.*

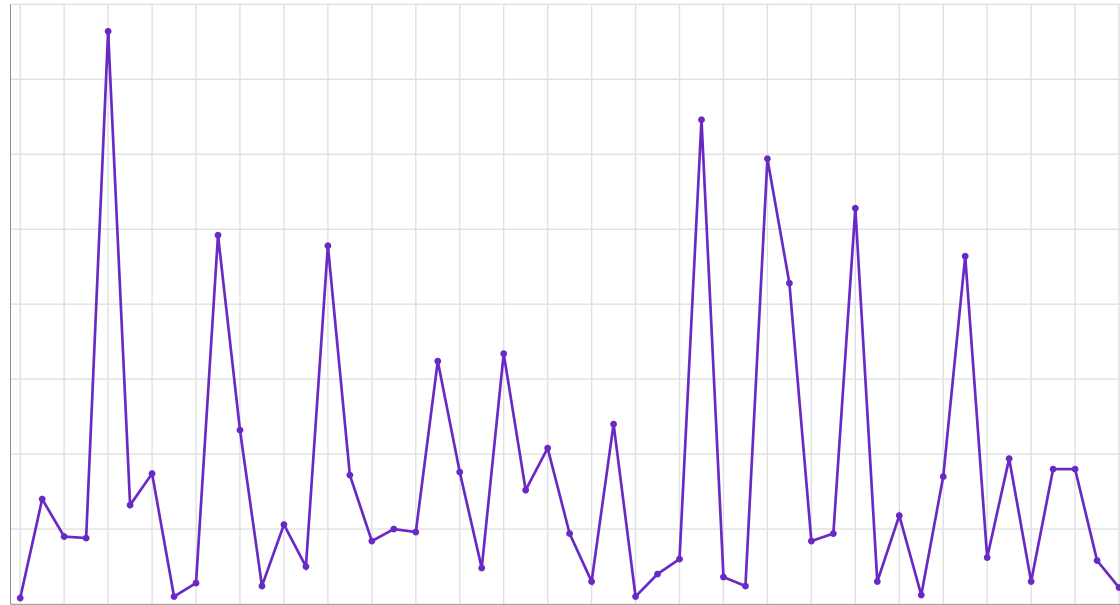
OBJECTID by CITY



STATE-WISE NO OF CITIES WHERE DHFL SERVICES PROVIDED

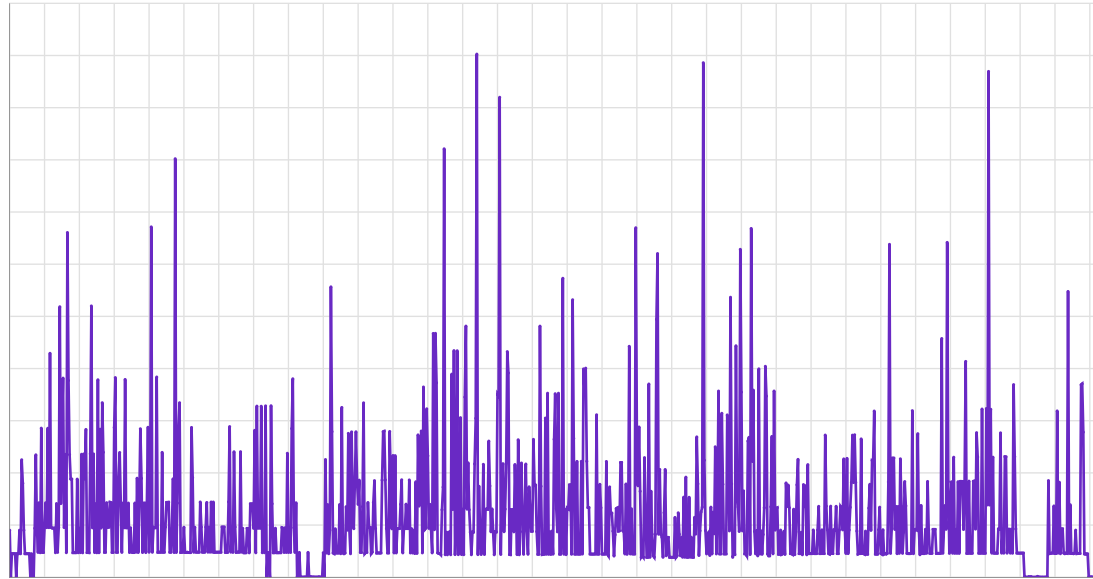
- *This scene represents state wise number of cities where DHFL services provided.*

CITY by STATE



ZIP CODE WISE NO OF OBJECTS SERVICED

OBJECTID by ZIP



- *This scene represents zip code wise number of objects serviced..*

MATCH STATUS FILTERS

- ***This scene represents match status filters.***

MATCH_STATUS

From Intersect

OK

To Intersect

Zip Centroid

LOCATION TY FILTERS

- *This scene represents Location TY filters.*

LOCATION_TY

DHL Authorized Shipping Center
DHL Staffed Facility
Drop Box
Drop Off Facility

LOCATION TH FILTERS

- *This scene represents Location TH filters.*

LOCATION_TH

LOCATION_TH

DHL Authorized Shipping Center

DHL Staffed Facility

Drop Box and Drop Off Facility



THANKYOU

TEAM

MEMBERS

- **INDHUSELVI S**
- **GAYATHRI M**
- **CATHERINE GRACE R**
- **MALLIKA S**