

Project Design Phase-2

Customer Journey Map

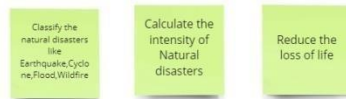
Date	27 October 2022
Team ID	PNT2022TMID45665
Project Name	Project – Natural Disaster Intensity Analysis and Classification Using Artificial Intelligence
Maximum Marks	4 Marks

Customer Journey Map for “Natural Disaster Intensity Analysis and Classification Using Artificial Intelligence”:

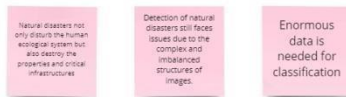
Step-1: Goals and needs



What are their key goals and needs?







What do they struggle with most?



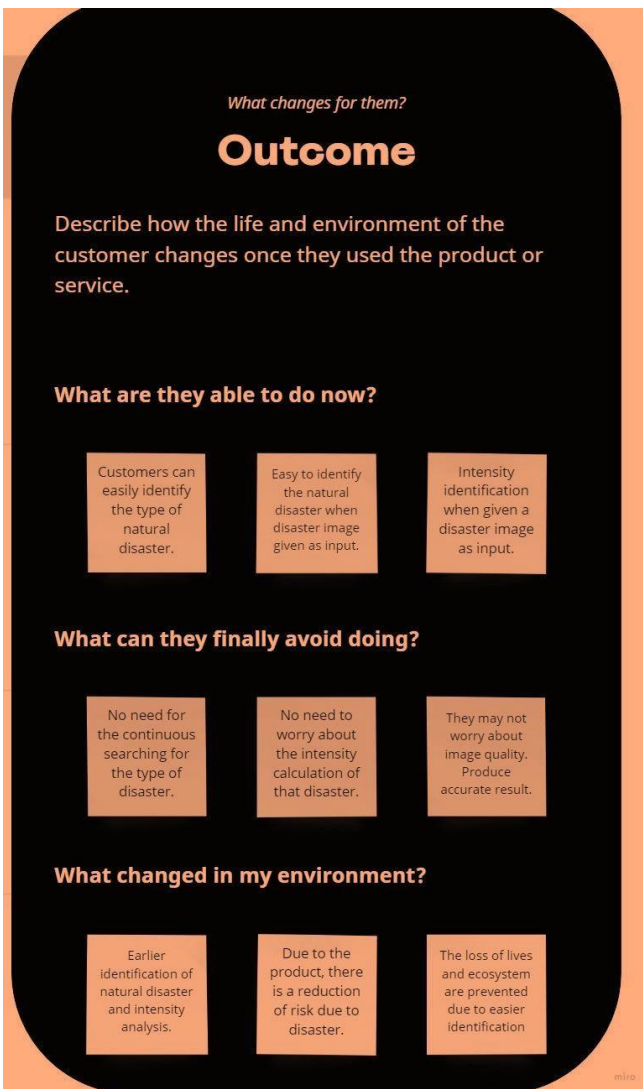
What tasks do they have?



Step 2: Journey Steps

Journey Steps Which step of the experience are you describing?	Discovery Why do they even start the journey?	Registration Why would they trust us?	Onboarding and First Use How can they feel successful?	Sharing Why would they invite others?
Actions What does the customer do? What information do they look for? What is their context?	Customer look for the name of the disaster	Connect with the game account Emergency Take photo	preparedness Stay in a safe area or a shelter Practice safety drills Stay connected and updated	Creating awareness among the people Sharing the work experienced during the natural disaster Giving ideas on protect them during drastic disaster
Needs and Pains What does the customer want to achieve or avoid? <i>Tip: Reduce ambiguity, e.g. by using the first person narrator.</i>	Unwanted Advertisement Popup messages	Irrelevant informations Multiple verification steps Payed information	Try no to be panic Always keep emergency kits Plan for alternate location proper awareness programs should be conducted	Sharing necessary things to the people who have affected Sharing the effect of drastic disaster through social media sharing disaster effect through phone calls or some intermediary
Touchpoint What part of the service do they interact with?	Press/Media social media Advertisement Flyers Telemarketing	Email Advertisement google notification	always keep first aid kit listen to local officials Be mindful of different kinds of disaster create an evaluation plan	sharing different perspectives of disaster sharing food/cloths to the people proper acknowledgement and sharing the proper strategy behind the disaster
Customer Feeling What is the customer feeling? <i>Tip: Use the emoji app to express more emotions</i>				
Backstage				
Opportunities What could we improve or introduce?	A website can be created which identifies	The website can be made secure and more accurate so that it will	The customers can give a image as Input and the type of natural	The website can be made available to everyone who need to
Process ownership Who is in the lead on this?	after the website is created it will be in charge of NDRF.	The NDRF team is in lead of the website.	The NDRF team is in lead of the website	The NDRF team is in lead of the website

Step 3: Journey Outcomes



Team Members:

PRAVEEN KUMAR C

KARTHIK S

BALAJI P

MAHAMALINI E