

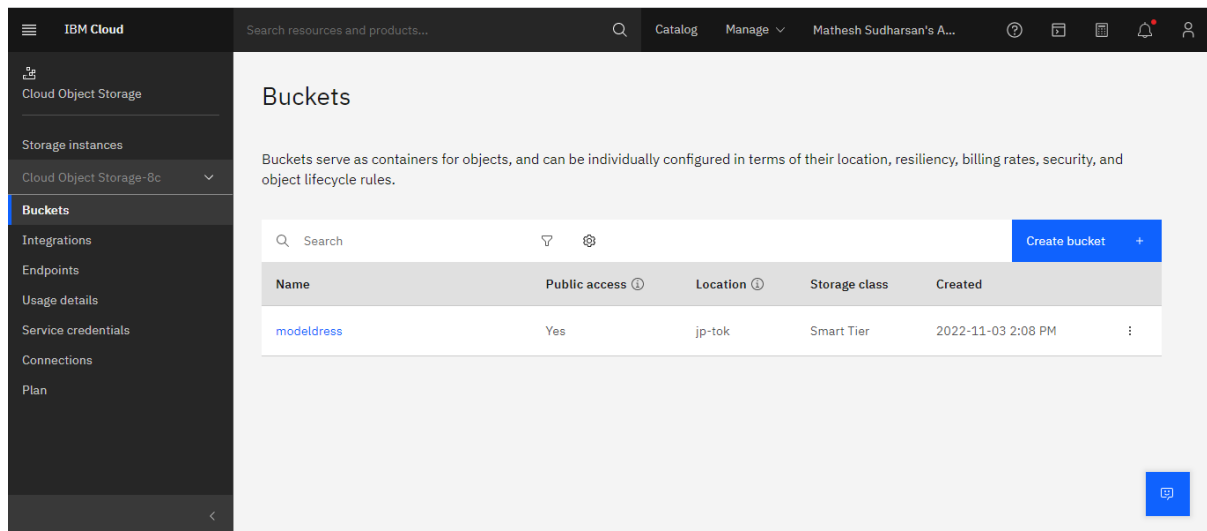
## ASSIGNMENT – 3

Project Name	SMART FASHION RECOMMENDER APPLICATION
Team ID	PNT2022TMID50435
College Name	PSN ENGINEERING COLLEGE
Department	B.Tech IT

### Question 1:

Create a Bucket in IBM object storage

### Solution:



### Question 2:

Upload 5 images to ibm object object storage and make it public. Write html code to displaying all the 5 images.

### Solution 2:

#### HTML Code

```
<!DOCTYPE html>
```

```
<html lang="en">
```

```
<head>
```

```

<title>Object storage</title>

<link rel="stylesheet" href="https://modeldress.s3.jp-tok.cloud-object-
storage.appdomain.cloud/style.css">

</head>

<body>

<h1>Images from cloud object storage</h1>

<div class="container">

    <div class="img" id="img1"></div>

    <div class="img"></div>

    <div class="img"></div>

    <div class="img" ></div>

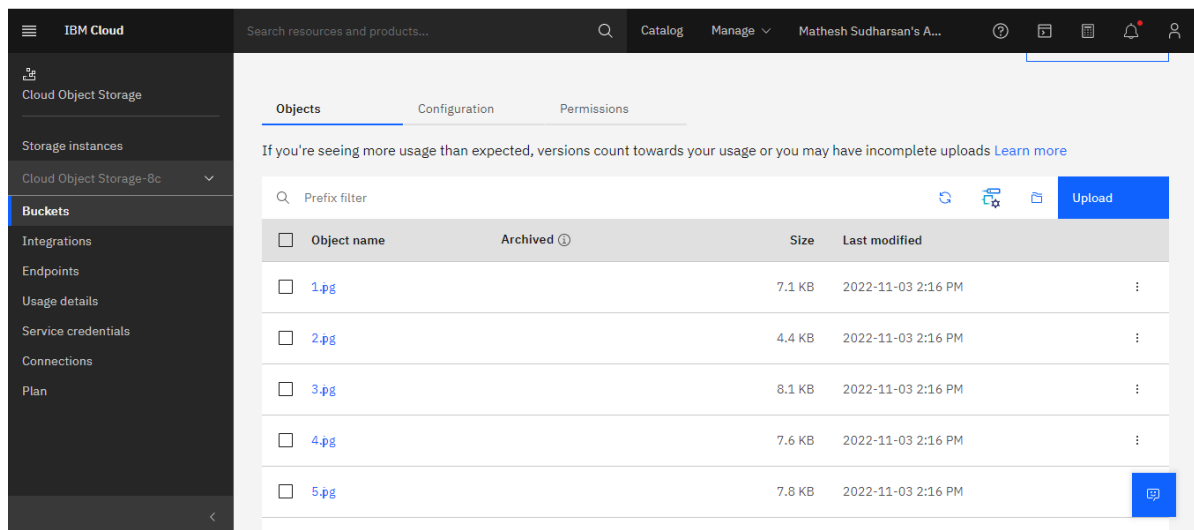
    <div class="img"></div>

</div>

</body>

</html>

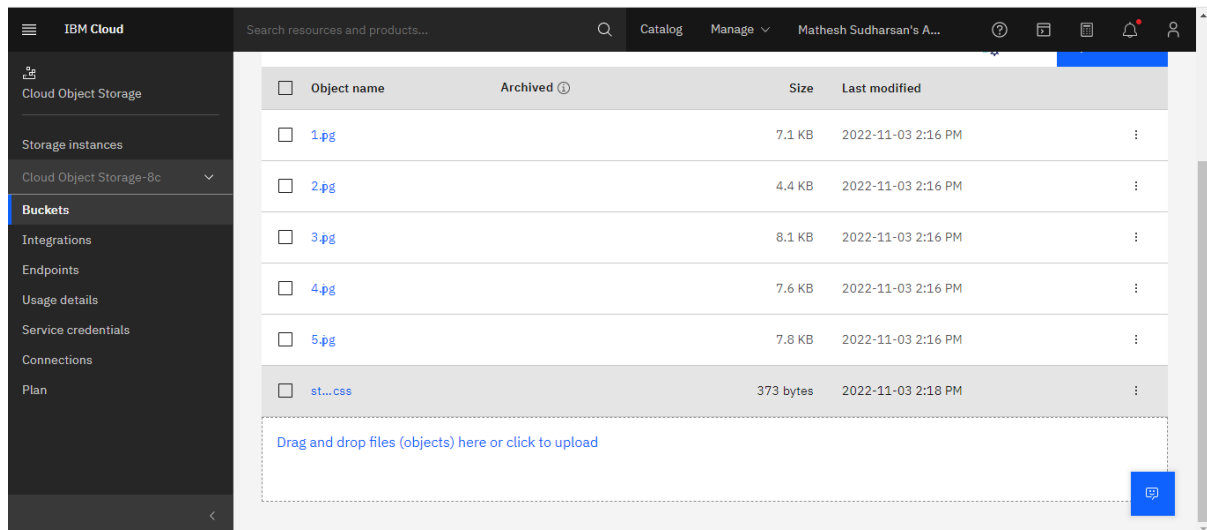
```



### Question 3:

Upload a css file to the object storage and use the same css using external link in your HTML page.


### Solution:



```
h1 {  
    text-align: center;  
    color: teal;  
}  
  
.img {  
    border: 4px solid rgb(126, 206, 238);  
    width: 15%;  
    float: left;  
    margin-left: 30px;  
    margin-right: 30px;  
    padding: 25px;  
    display: flexbox;
```

}

#### Images from cloud object storage



#### Question 4:

Design a chatbot using IBM Watson assistant for hospital.

#### Solution:

<https://web-chat.global/assistant/watson/appdomain.cloud/preview.html?backgroundImageURL=https%3A%2F%2Fgb.assistant.watson.cloud.ibm.com%2Fpublic%2Fimages%2Fupx-2607efc7-375b-465c-9e61-399a0f694519%3A%3A19d9aaec-d13a-4a4f-b427-df1bebf0daf1&integrationID=66576f0c-5408-4edc-803b-d9de1f553e8b&region=eu-gb&serviceInstanceID=2607efc7-375b-465c-9e61-399a0f694519>