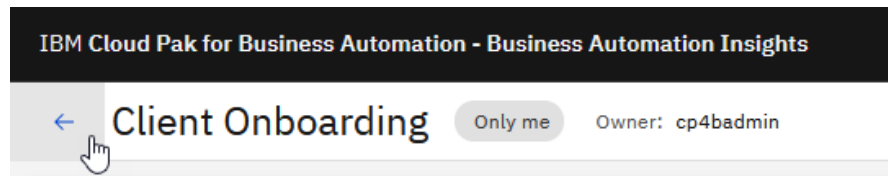


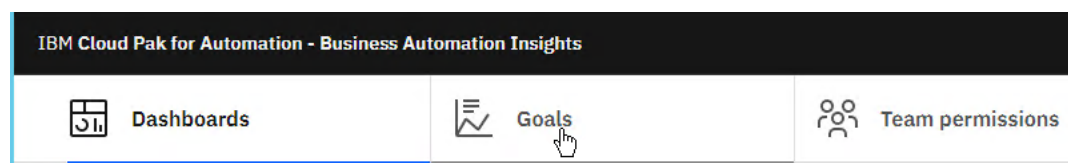
1 Create and Configure Goal

1.1 Create a Goal


_1. Click the **Arrow** to the left of Client Onboarding dashboard



_2. Click **Goals**



_3. Click **Create**



_4. For *Name* enter **Focus Corp's top Client Onboarding KPI Completed**

_5. For *Description* enter **Focus on the three top KPI identified by senior management team.**

_6. For *Priority* select **High**

_7. Click *Goal color* to **Purple**

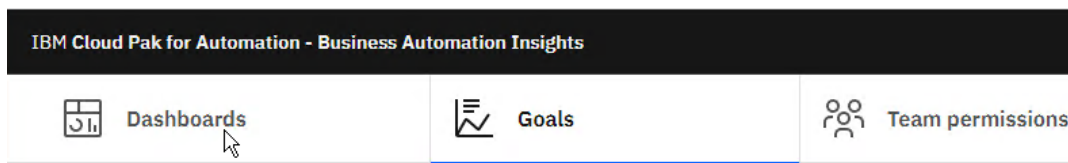
_8. Your Goal definition should look exactly like this:

_9. Click **Save**

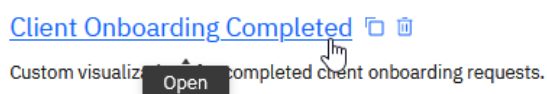


1.1.1 Set business goal for selected charts

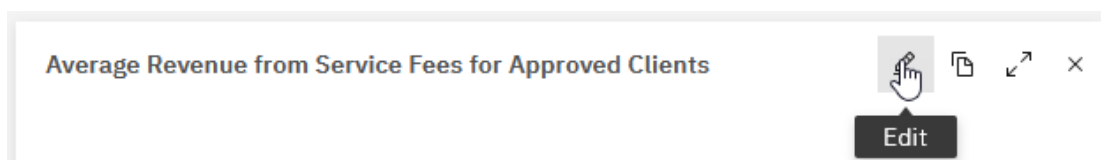
_1. Click **Dashboards**



_2. Click **Client Onboarding Completed** dashboard



_3. On Average Revenue from Service Fees for Approved Clients dashboard click **Edit** button



_4. For Business goal, from the drop-down list select **Focus Corp's top Client Onboarding KPI**

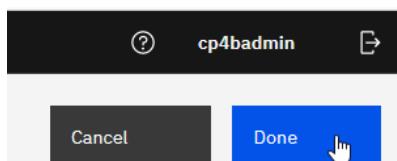
Business context (optional)

Associate this chart with a business goal.

Business goal

Focus Corp's top Client Onboarding KPI - Completed

_5. Click **Done**



_6. Repeat the above steps to add a *Business Goal* to **Highest Service Fee by Industry Sector**