

IDSCRM (Internet Dealer Services) Upload setup in Frazer:

Before you begin the setup of this upload, please update your Frazer program to the latest version. To do so, click "Updates" at the top, then click the "Load Latest Frazer Update" button. Please note that all updates will need to be done from the server computer for Frazer. Please give us a call at 888-963-5369 if you have any questions about how to update your Frazer program or how to setup this upload.

Click Vehicles, then 8 – Vehicle Uploads:



Vehicle uploads will be listed alphabetically with active uploads grouped at the top of the list. Be sure that the "Show only active uploads" box is **not** checked. Find the IDSCRM (Internet Dealer Services) upload (you can either scroll to it or use the "Filter by Name" field to find it). Double click IDSCRM (Internet Dealer Services) or select it and then click the "Change or Learn More about IDSCRM (Internet Dealer Services)" button to open the Setup screen.

Vehicle Uploads

Process ALL Active Uploads

Run IDSCRM (Internet Dealer Services) Upload

Filter by Name:

Can't find your website?

☐ Show only active uploads

Upload	Active	Last Run
Higher Turnover		
HomeNet		
IDSCRM (Internet Dealer Services)		
iMagicLab		
IntegralLink		
IO COM		
itextAuto		
JTZ Enterprise		
Kistler Financial		
LiquidMotors		
LotBrowser.com		
Mach20Autos		
Mojo Motors		
MyWayautoloan.com		
Openlane		
OVE.com		
ProMax Unlimited		
ProntoDealer		
Purple404.com		
Recycler.com		
RedBumper		
Road Code		
Road2Autos		
Simpler Auto		

Green names indicate a vendor that offers a free product.

Change or Learn More about IDSCRM (Internet Dealer Services)

Automatic Uploads: Set to run at 9:00 PM

Exit

Number of active uploads: 0

Number of vehicles selected to be uploaded: 74

On the setup screen, check the box to implement uploading, enter the IDSCRM Login/Email, and click Save:

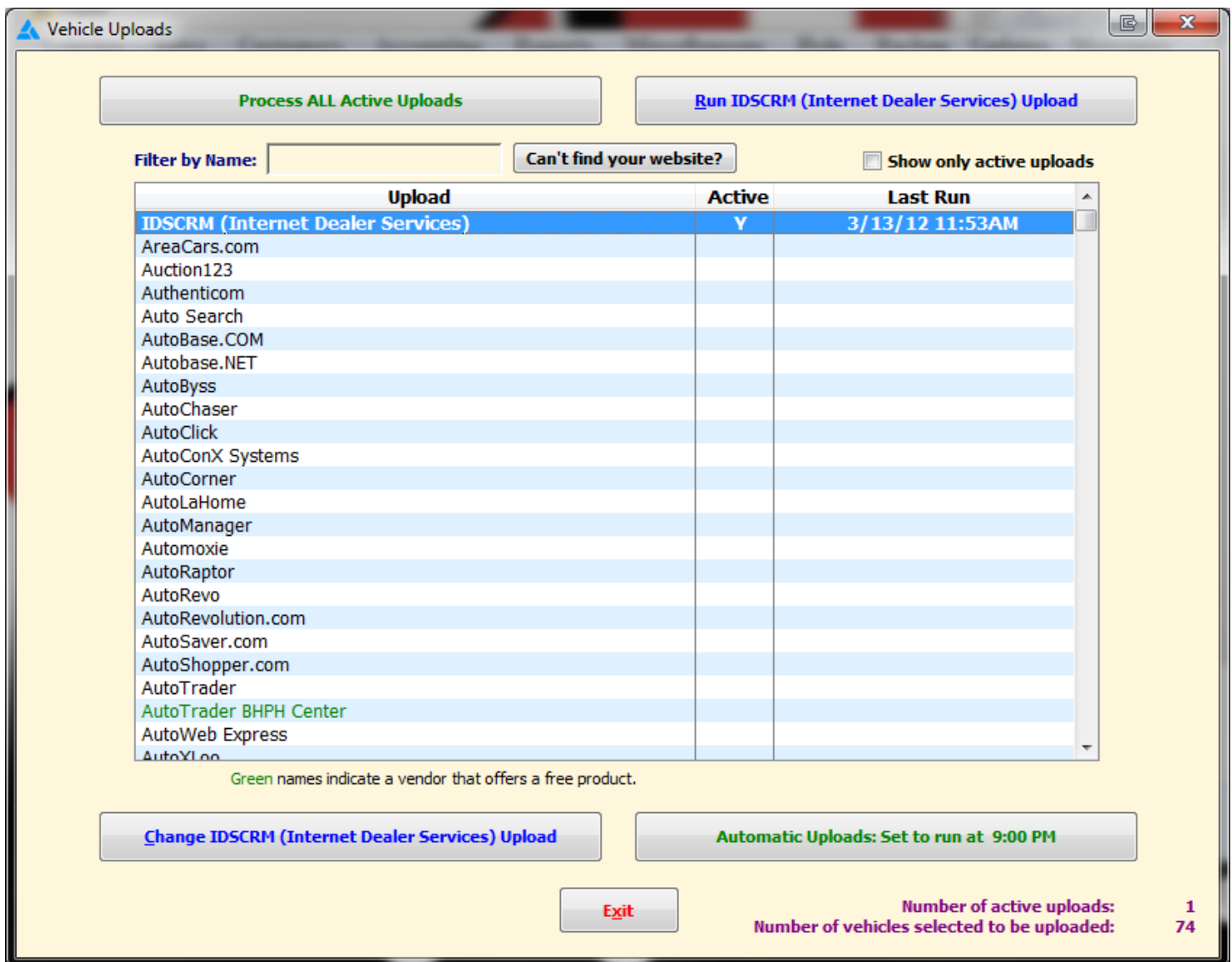


The image shows a Windows-style application window titled "IDSCRM Upload Setup". The window has a pink background and a title bar with standard Windows controls (minimize, maximize, close). The main content area contains the following elements:

- IDSCRM (Internet Dealer Services)** in a large, bold, red font.
- A button labeled **Click here for more information** in blue text.
- A checkbox labeled **Implement vehicle uploading to IDSCRM**, which is currently checked.
- A text label **IDSCRM Login/Email:** followed by an empty text input field.
- A paragraph of text: "If you already have an account with IDSCRM, please enter the email address associated with that account. If you do not already have an account with IDSCRM, please enter the email address you would like to be associated with the account."
- A large green button labeled **Save**.
- A button at the bottom labeled **Missing photos on IDSCRM?**.

Note: All previous steps only need to be done once. After the initial setup, only uploads are needed.

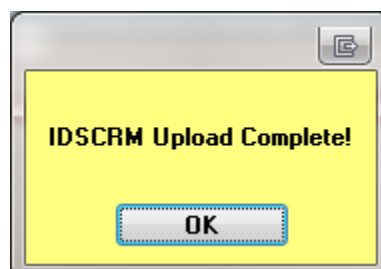
To perform a manual upload, click Vehicles, then 8 - Vehicle Uploads:



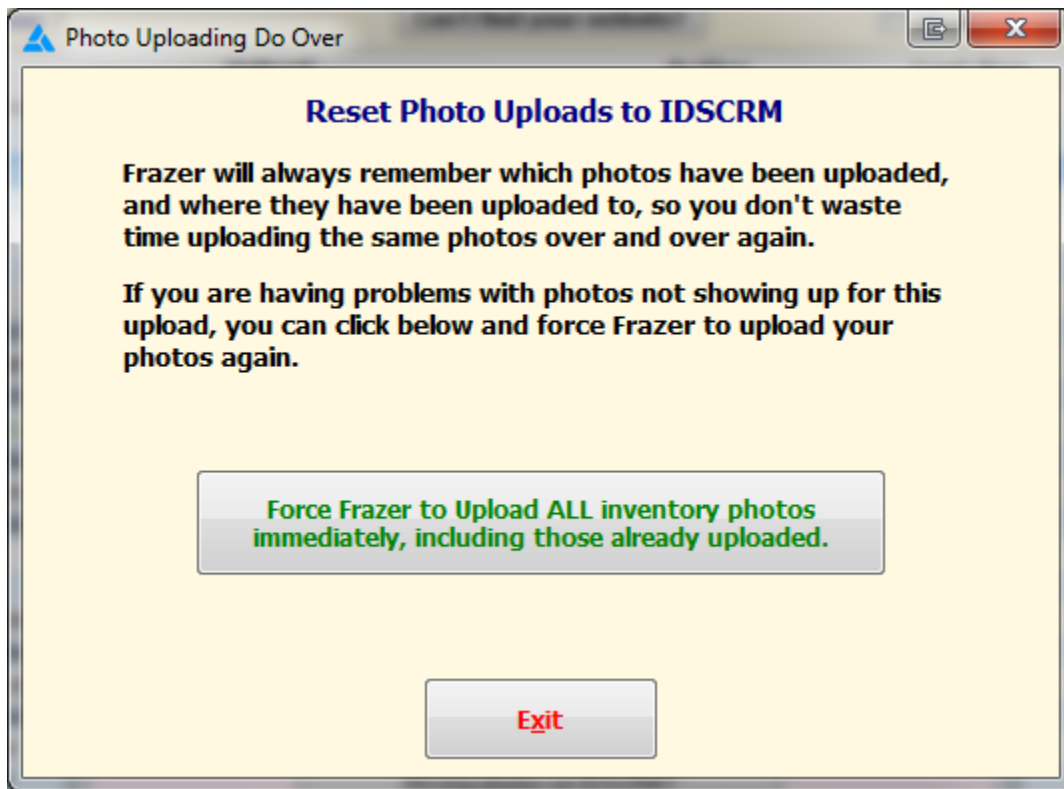
Select the IDSCRM (Internet Dealer Services) upload and click the "Run IDSCRM (Internet Dealer Services) Upload" button. Note that the "Process ALL Active Uploads" button will also include the IDSCRM (Internet Dealer Services) Upload as long as it's enabled. Your Frazer program will also run all of your uploads for you on a daily basis at the time shown on the Automatic Uploads button.

Upon a successful upload, the date & time in the Last Run column will be updated. This can be helpful in troubleshooting outdated feeds.

When the upload completes, you will receive the following message (this message is not shown when using the Process ALL Active Uploads button or when Automatic Uploads are running):



Should you ever find that you are missing photos on IDSCRM (Internet Dealer Services), you can have Frazer upload your photos again by returning to the IDSCRM (Internet Dealer Services) setup screen and clicking the "Missing photos on IDSCRM (Internet Dealer Services)?" button. Upon doing so, you will see the following screen:



Click the "Force Frazer to Upload ALL inventory photos immediately, including those already uploaded." button to begin uploading all photos right away. This process can take a while if you have a lot of photos.