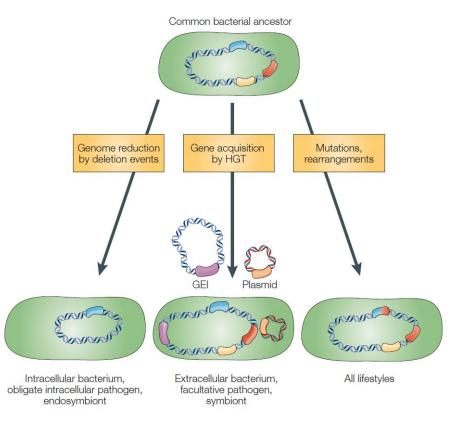
13. Introduction to pangenomic

Guillaume GAUTREAU, 29/09/2022

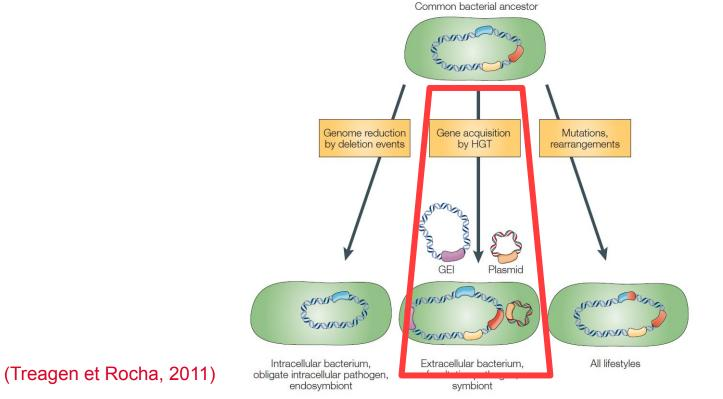
A bit of oriented and simplified history

- 1928: Griffith experiment, DNA is the molecular support of life information
- 1953: discovery of the DNA structure of DNA
- 1977: Sanger sequencing (phi X 174 is sequenced)
- 1985: Invention of PCR
- 1977: Woese's tree of life base on 16s RNA
- 1995: *Haemophilus influenzae*, first bacterial genome is sequence
- 2000s: hightroughput sequencing : 454, Solexa
- 2000s: plenty of bacterial genomes for each species
- from 2005 up to now:
 - Surprise: there is a lot a diversity in the genomes of a same species

Procaryote evolution paths



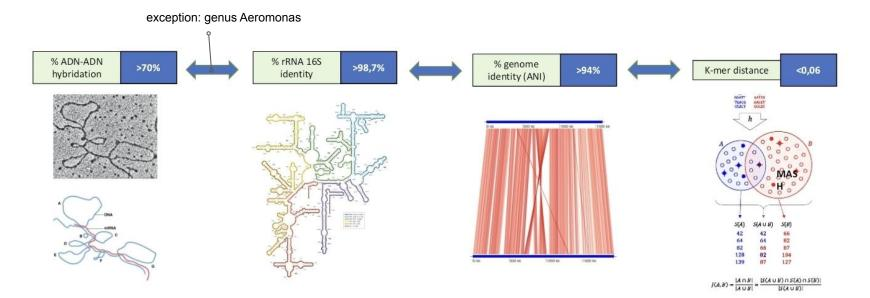
Procaryote evolution paths



Horizontal Gene Transfers (HGT), not duplication, drive the expansion of protein families in procaryotes

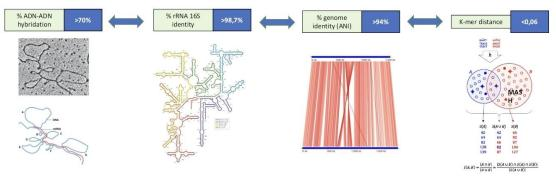
Diversity in numbers

• Reminder: Species can be defined as "genomically coherent group of organisms":



Diversity in numbers

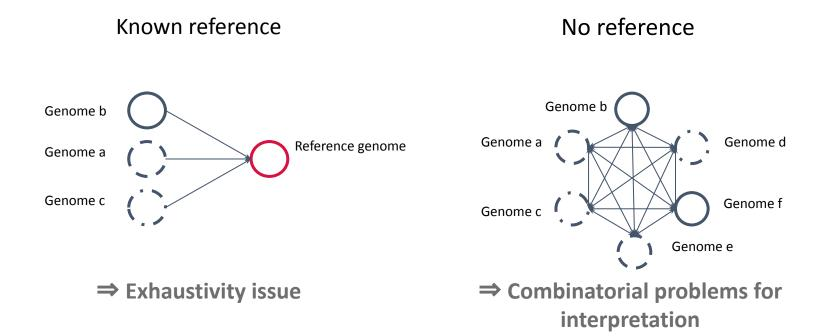
• Reminder: species can be defined as "genomically coherent group of organisms" :



⇒So: high level of polymorphism (compare to human genomes for example)

- High diversity of gene content from HGT (5% to 30-40% of variable genes)
 - Intracellular: low diversity (mostly clonal)
 - Free living bacteria: high level of diversity to fit many ecological niches

How to analysis all of this diversity ?



The concept of pangenome (also named pangenome)

The term pangenome was first coined in 2005 (Tettelin et al., 2005) and describes:

• The union of sequence entities shared by genomes of interest (usually genomes of a species)

At the crossroads of comparative genomics, population genomics, phylogenomics and metagenomics, pangenomics offers to:

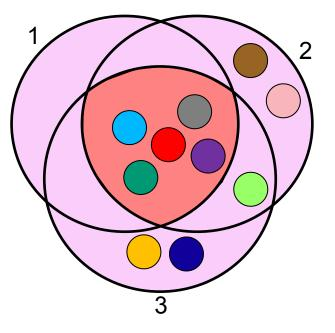
- Compile and organize the genomic diversity trough compact data structures
- Shed light on common elements but also variable ones

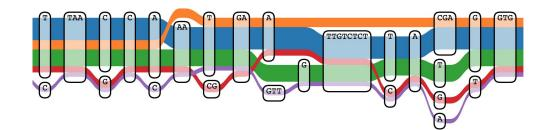
Suitable for bacteria because hundreds of genomes are now available for many species but also relevant for human and plant studies (and many more...)

Two main levels of understanding for pangenomic

1. Gene families based pangenome

2. Sequence based pangenome (often via a sequence graph)

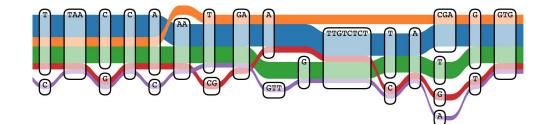


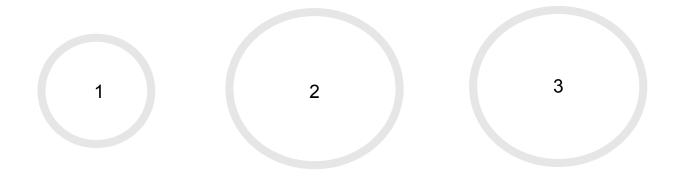


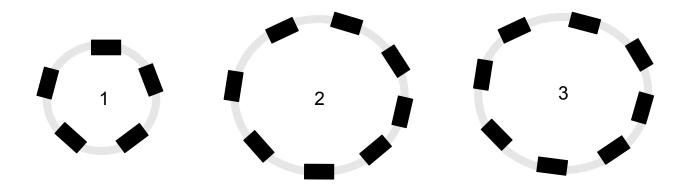
Two main levels of understanding for pangenomic

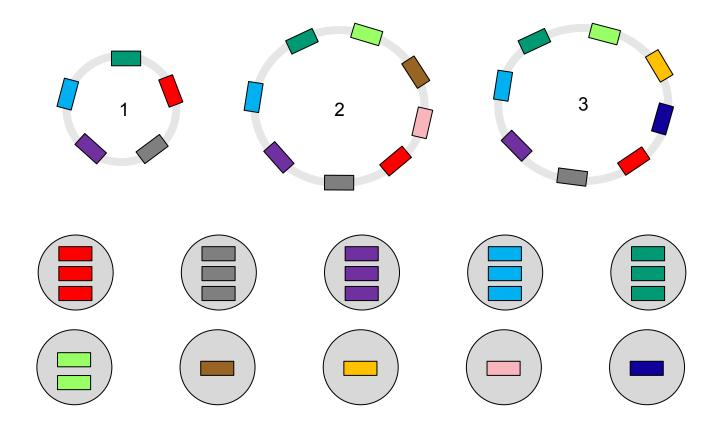
- 1. Gene families based pangenome
- 2 3

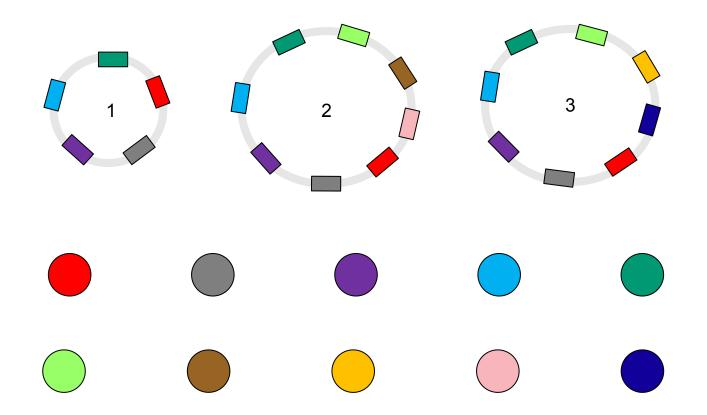
2. Sequence based pangenome (often via a sequence graph)

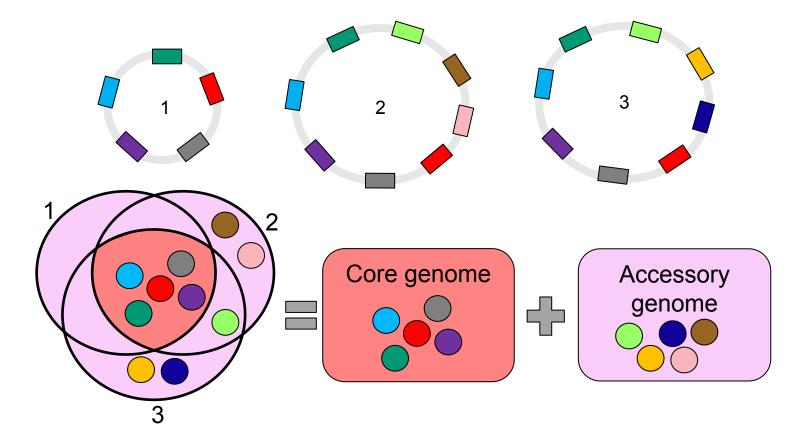


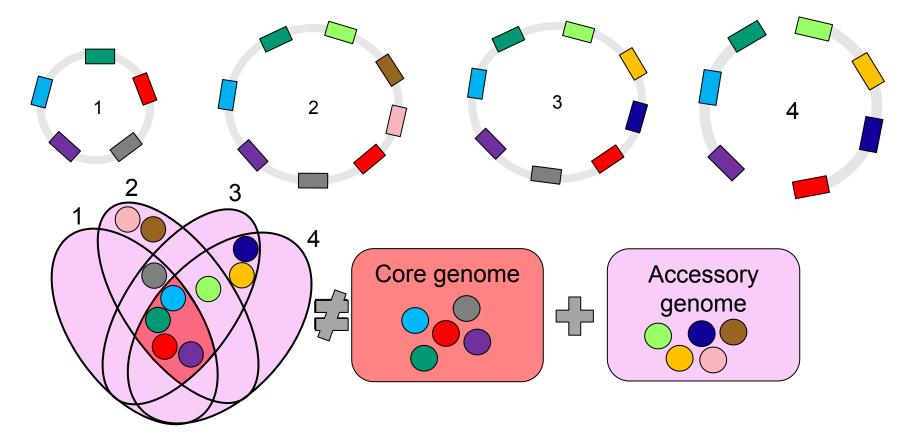


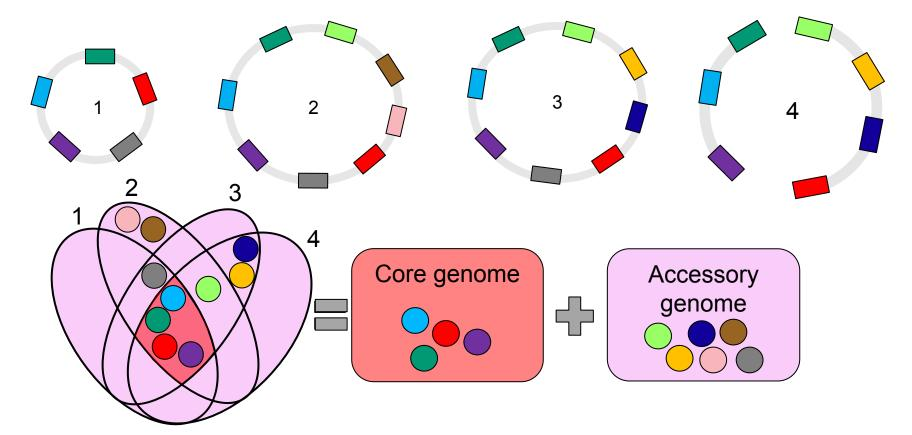




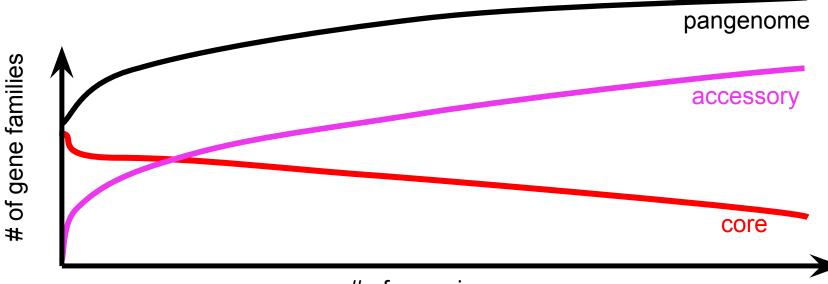




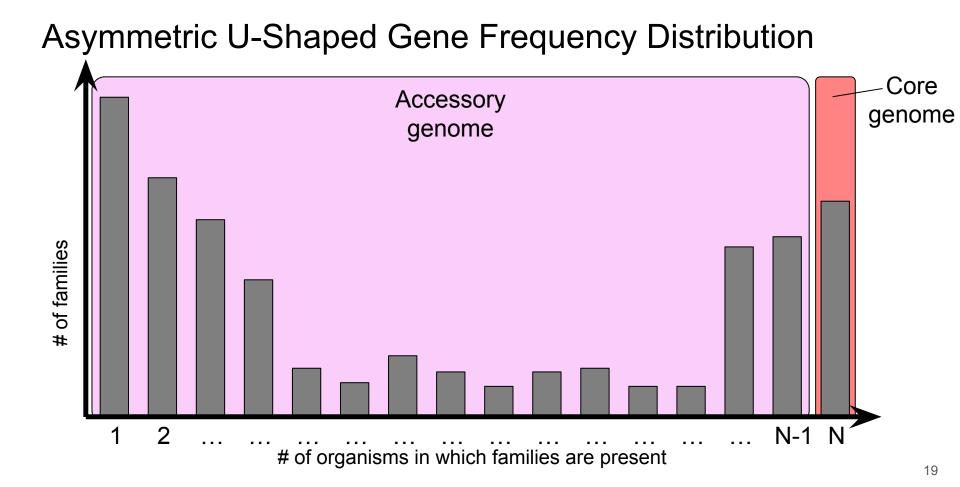


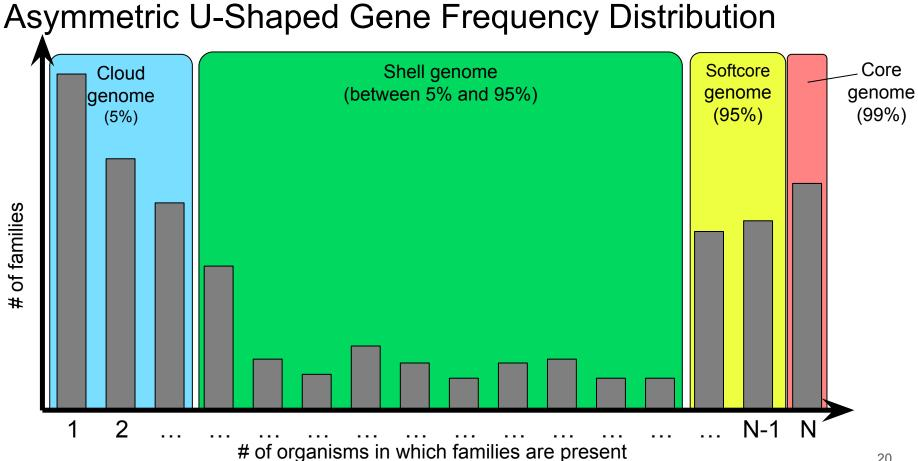


Evolution of pangenome metrics

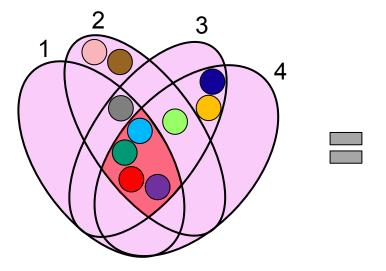


of organisms

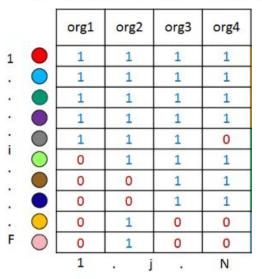




Presence/absence matrix

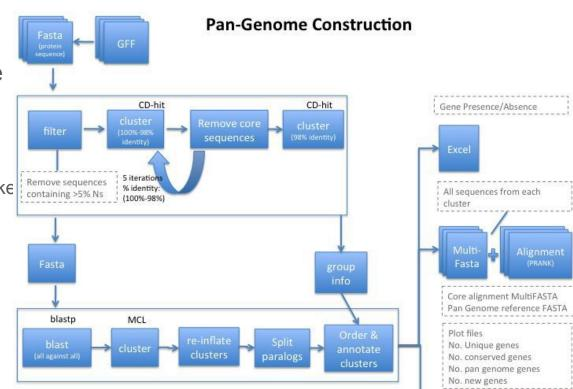


Presence/Absence matrix



Roary to build a pangenome

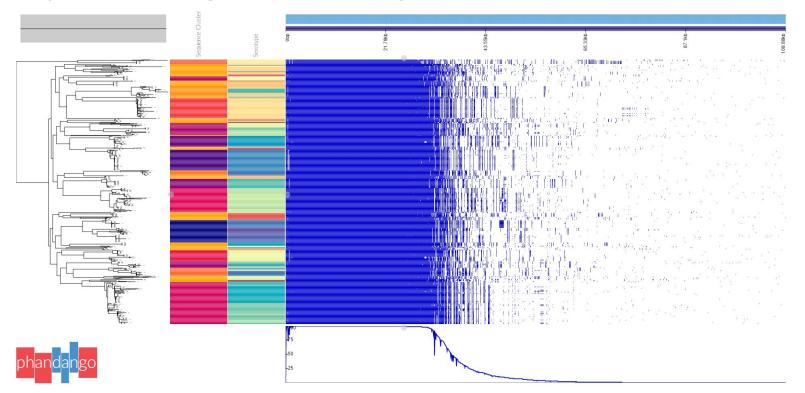
- Rapid large-scale prokaryote pan genome analysis
 - Design to easily use the Prokka output
 - Based on CD-HIT to make gene families refined using BLAST



Raw Data

PhanDjango to easily visualize a Roary output

https://jameshadfield.github.io/phandango/#/main



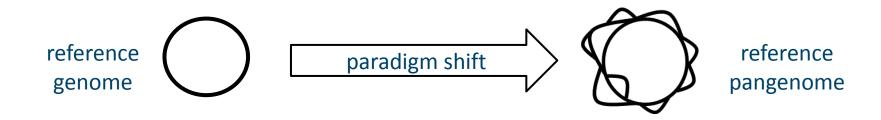
Scoary (panGWAS)

- Available on galaxy.eu (not .fr)
- Take 2 files :
 - the "gene_presence_absence.csv" file from Roary
 - A traits file (csv), example here
- It reports a list of gene families sorted by their strength of association of its presence/absence pattern to each trait



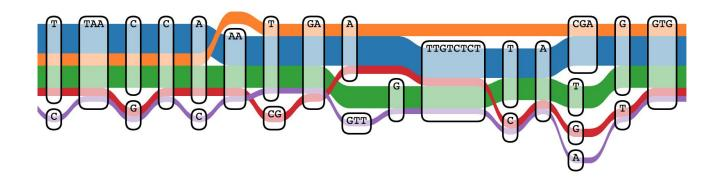
Paradigm shift

• New data model that captures the overall genomics diversity of a species



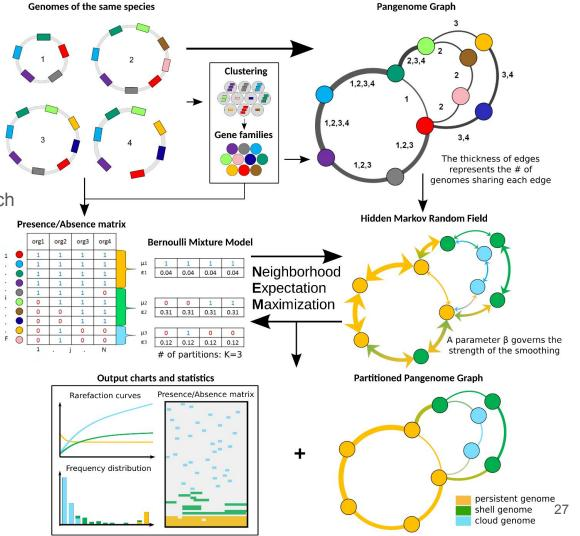
VG

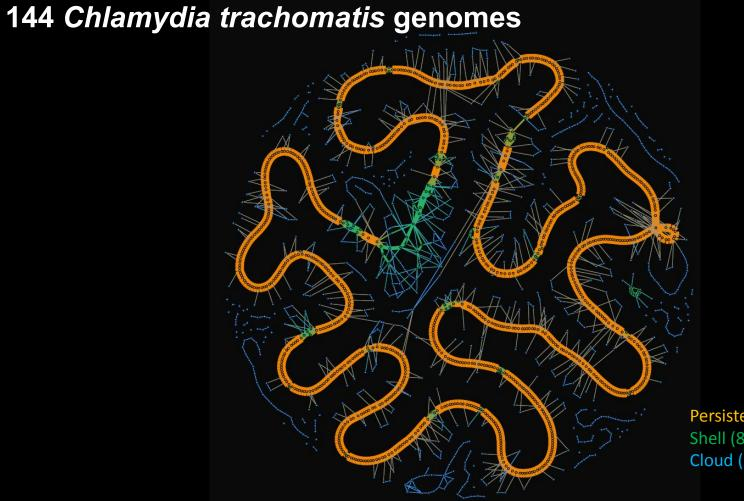
- Variation Graph at sequence level
- The tools VG (<u>https://github.com/vgteam/vg</u>) can manage:
 - The graph data structures
 - Some (re)formating
 - Alignment,
 - Genotyping
 - Variant calling
 - Many more (very complete)...



PPanGGOLiN

- A trade-off between :
 - The gene families approach
 - The sequence graph approach





Persistent (863 gene families) Shell (84 gene families) Cloud (761 gene families)

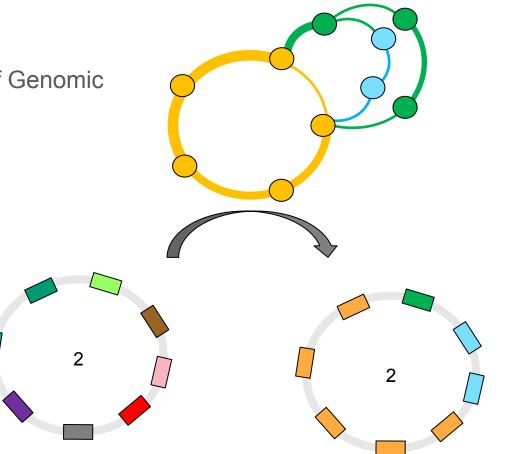
2407 Acinetobacter baumannii genomes

Persistent (3085 gene families) Shell (1512 gene families) Cloud (52812 gene families)

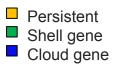
1

panRGP

Allow identifying Region of Genomic Plasticity in genomes:

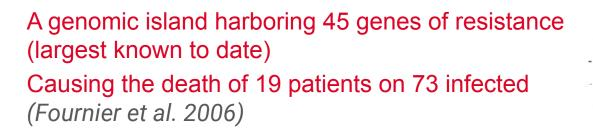


panRGP

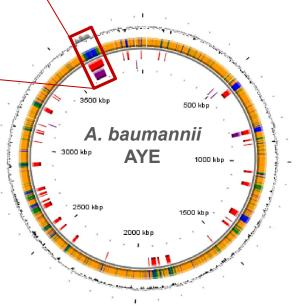


PanRGP predictionAlienHunter prediction

%GC Variation A. baumannii AYE - RGP35 (86kb)



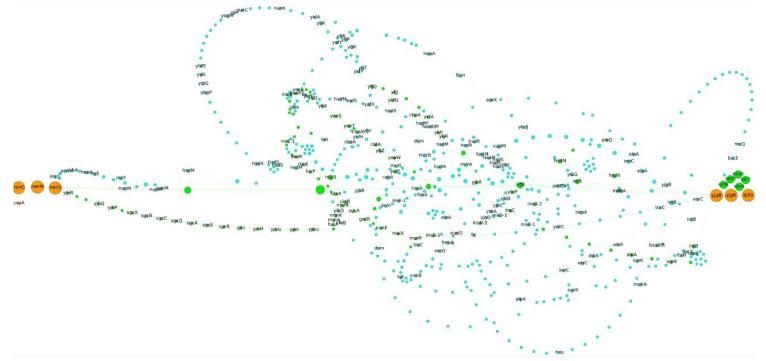
DThis feature is available in the **MicroScope** platform: https://goo.gl/ZJYVtW



31

(Hot)Spot of many RGPs localized in a specific loci

Example: LeuX hotspot of RGP (E. coli)



Conclusions and tips

- Pangenomics is able to analysis massive datasets :
 - Useful for comparative genomics
 - Can be used as compact reference for metagenomics analysis
- Dereplication is important before doing pangenome analyses
- Use genome consistently annotated using the same pipeline to build it
- Gene diversity are not always perfectly correlated with phylogeny
- Many developments are incoming each month in the field