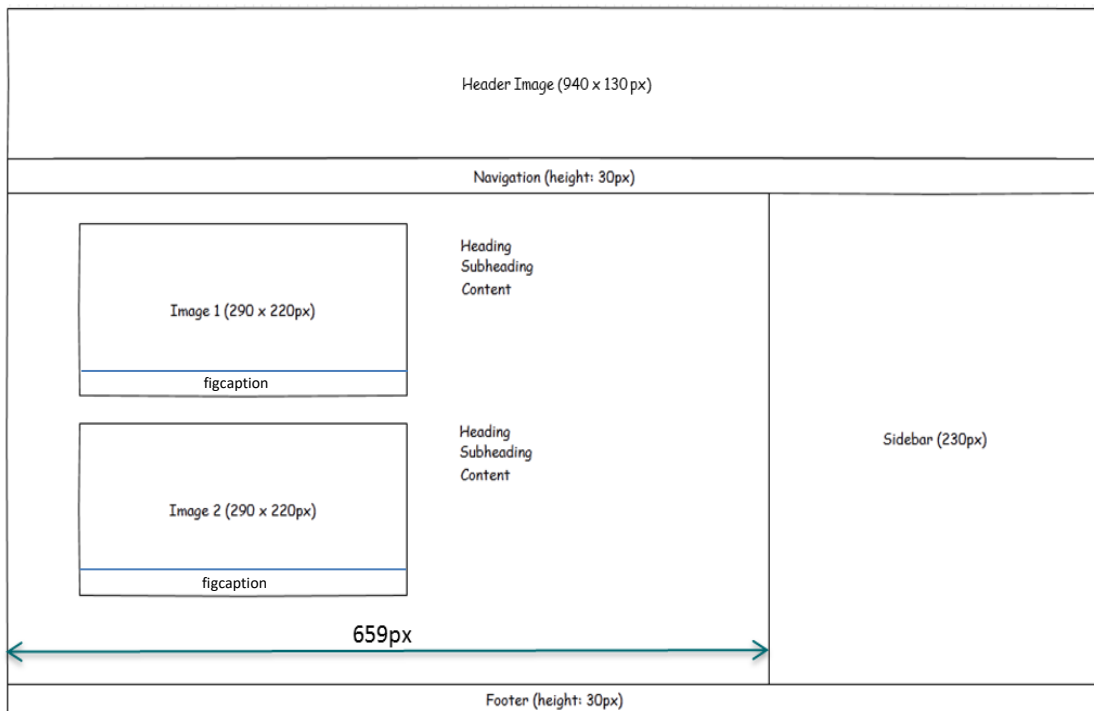
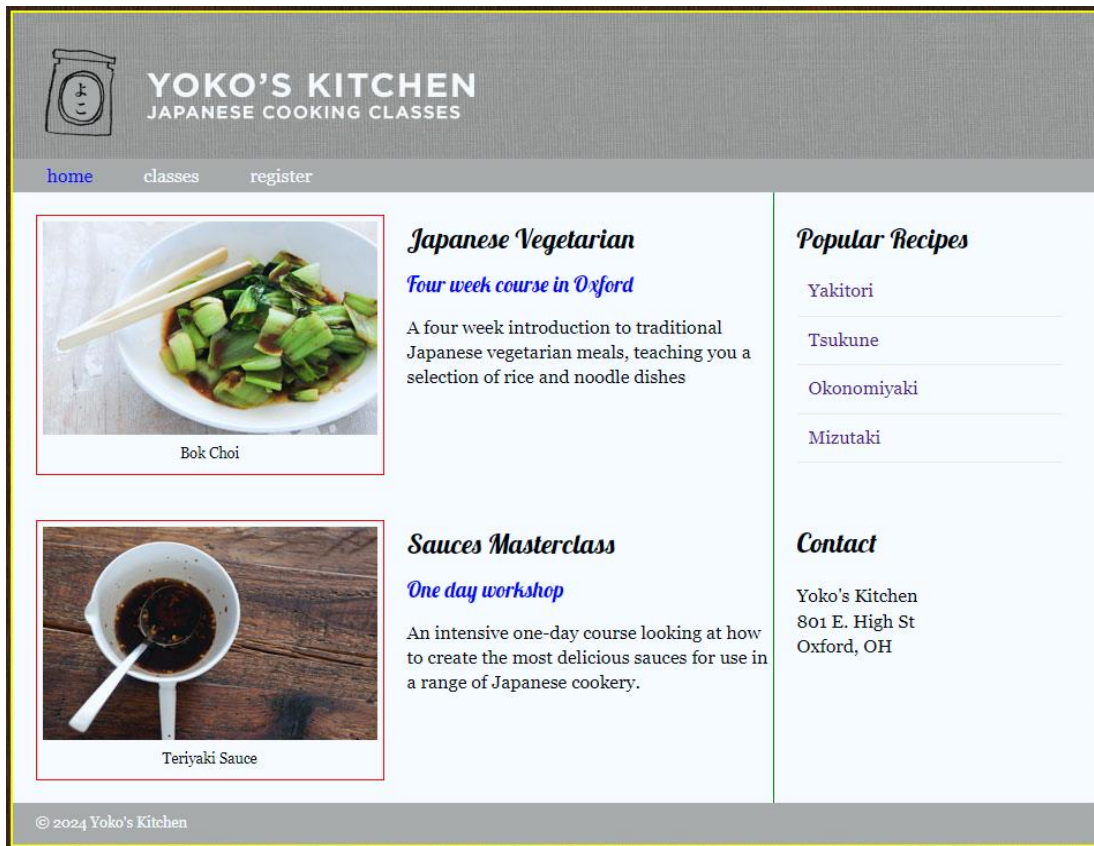



Hands-On#4

Use the following information to complete Yoko's Kitchen website.

<home> page



<classes> page



YOKO'S KITCHEN

JAPANESE COOKING CLASSES

home

classes

register

2024-25 Courses

Date	Course Name	Instructor	Price
August 19, 2024	Yakitori	Olivia Jenkins	\$40
March 18, 2025	Okonomiyaki	Ashley Bell	\$50
June 25, 2025	Mizutaki	Joey Gomez	\$55
September 18, 2025	Bok Choi	Hanna Watkins	\$50

Popular Recipes

Yakitori

Tsukune

Okonomiyaki

Mizutaki

Contact

Yoko's Kitchen
801 E. High St
Oxford, OH

© 2024 Yoko's Kitchen

<register> page



YOKO'S KITCHEN

JAPANESE COOKING CLASSES

home

classes

register

Course Registration

Class Name:

Your Name:

E-Mail:

Phone Number: 999-999-9999

How did you hear about us? Magazine Ad

Questions/Comments:

Submit

Popular Recipes

Yakitori

Tsukune

Okonomiyaki

Mizutaki

Contact

Yoko's Kitchen
801 E. High St
Oxford, OH

© 2024 Yoko's Kitchen



YOKO'S KITCHEN
JAPANESE COOKING CLASSES

- [home](#)
- [classes](#)
- [register](#)



Bok Choi

Japanese Vegetarian

Four week course in Oxford

A four week introduction to traditional Japanese vegetarian meals, teaching you a selection of rice and noodle dishes.



Teriyaki Sauce

Sauces Masterclass

One day workshop

An intensive one-day course looking at how to create the most delicious sauces for use in a range of Japanese cookery.

Popular Recipes

[Yakitori](#) [Tsukune](#) [Okonomiyaki](#) [Mizutaki](#)

Contact

Yoko's Kitchen
801 E. High St
Oxford, OH
© 2024 Yoko's Kitchen

index.html for homepage

```
<!DOCTYPE html>
<html>
<!-- head part-->
<head>
    <title>IMS222 HTML/CSS Exercise</title>
    <link rel="stylesheet" href="home.css">
    <link href="https://fonts.googleapis.com/css2?family=Lobster&display=swap"
        rel="stylesheet">
</head>

<!-- body part-->
<body>
<!-- <div>tag is used for defining the overall width of Yoko's Kitchen webpages -->
    <div class="wrapper">

<!-- header-->
        <header>
            
            <nav> <!-- try nav>ul>li>a*3 and tab -->
                <ul>
                    <li><a href="index.html" class="current">home</a></li>
                    <li><a href="classes.html">classes</a></li>
                    <li><a href="register.html">register</a></li>
                </ul>
            </nav>
        </header>

<!-- main content area -->
        <section class="courses">
            <article>
                <figure>
                    
                    <figcaption>Bok Choi</figcaption>
                </figure>
                <h2>Japanese Vegetarian</h2>
                <h3>Four week course in Oxford</h3>
                <p>A four week introduction to traditional Japanese vegetarian
                    meals,teaching you a selection of rice and noodle dishes</p>
            </article>
            <article>
                <figure>
                    
                    <figcaption>Teriyaki Sauce</figcaption>
                </figure>
                <h2>Sauces Masterclass</h2>
                <h3>One day workshop</h3>
                <p>An intensive one-day course looking at how to create the most
                    delicious sauces for use in a range of Japanese cookery.</p>
            </article>
        </section>
    </div>
</body>
</html>
```

```
<!-- sidebar -->
  <aside>
    <article class="popular-recipes">
      <h2>Popular Recipes</h2>
      <a href="">Yakitori</a>
      <a href="">Tsukune</a>
      <a href="">Okonomiyaki</a>
      <a href="">Mizutaki</a>
    </article>
    <article class="contact">
      <h2>Contact</h2>
      <p>Yoko's Kitchen<br />
        801 E. High St<br />
        Oxford, OH<br />
      </p>
    </article>
  </aside>

<!-- footer -->
  <footer>
    &copy; 2024 Yoko's Kitchen
  </footer>
</div>
</body>
</html>
```

<home.css>

```
header, section, footer, aside, nav, article, figure, figcaption {
    display: block;} /* display these tags as block elements */

body {
    font-family: Georgia, Times, serif;
    line-height: 1.4em;
    margin: 0px;
    background: url("images/dark-wood.jpg");
}

.wrapper {
    width: 940px;
    margin: 20px auto; /* 20px on top/bottom and equal margin for left/right */
    background-color: #fff;
    border: 2px solid yellow;
}

/* header */
nav li {
    display: inline;
    margin-right: 40px;
}

nav, footer {
    clear: both;
    background-color: #aca8a8;
    color: white;
    height: 30px;
}

nav ul {
    margin-top: -6px;
}

nav li a {color: white}

nav li a:hover, .current {
    color: blue;
}

a { text-decoration: none; }

/* main section */
.courses {
    float: left;
    width: 659px;
    border-right: 1px solid green;
}

figure {
    float: left;
    padding: 5px;
    margin: 20px;
    border: 1px solid red;
}
```

```
.courses article {
    overflow: auto;
    width: 100%;
}

figcaption {
    text-align: center;
    font-size: 80%;
}

h2, h3 {
    font-weight: normal;
    font-family: 'Lobster', cursive;
}

h3 {
    color: blue;
}
/* sidebar */
aside {
    width: 230px;
    float: left;
    padding-left: 20px;
}

aside article a {
    display: block; /*change <a> tag(inline element) to a block element */
    padding: 10px;
    border-bottom: 1px solid #eee;
}

aside article a:hover { color: yellow; }

.contact { padding-top: 30px; }

/* footer */
footer {
    font-size: 80%;
    padding: 7px 0px 0px 20px;
}
```

classes.html

```
<section class="courses">
  <article>
    <h1>2024-25 Courses</h1>
    <table>
      <tr>
        <th>Date</th>
        <th>Course Name</th>
        <th>Instructor</th>
        <th>Price</th>
      </tr>
      <tr id="passed">
        <td>August 19, 2024</td>
        <td>Yakitori</td>
        <td>Olivia Jenkins</td>
        <td>$40</td>
      </tr>
      <tr>
        <td>March 18, 2025</td>
        <td>Okonomiyaki</td>
        <td>Ashley Bell</td>
        <td>$50</td>
      </tr>
      <tr>
        <td>June 25, 2025</td>
        <td>Mizutaki</td>
        <td>Joey Gomez</td>
        <td>$55</td>
      </tr>
      <tr>
        <td>September 18, 2025</td>
        <td>Bok Choi</td>
        <td>Hanna Watkins</td>
        <td>$50</td>
      </tr>
    </table>
  </article>
</section>
```


Classes.html CSS code: Go to classes.html and add `<link rel="stylesheet" href="class.css">` to the `<head>` section - line 6. Then, create a new file named "class.css" and insert the following code into it.

```
table {
    margin: 0 auto
}

table,td,th {
    border: 1px solid black;
    text-align: center;
    padding: 0 5px;
    border-collapse: collapse;
}

table tr:nth-child(even) {
    background-color: lightgreen;
}

table tr:hover {
    background-color: #2554ad;
    transition: 0.5s
}

/* try to use id for h2 below to avoid the conflict with h2 in index.html
h2 {
    text-align: center;
    font-family: 'Lobster', cursive;
}

#passed {
    background-color: lightgray
}

/* try to add a class for <section> to avoid the conflict with courses in
index.html related to border line
.courses {
    border: none;
}

aside {
    border-left: 1px solid green
}
```

Register.html

```
<section class="courses">
  <article>
    <h2>Course Registration </h2>
    <form action=" " method="POST" name="registration_form"
id="registration_form">
      <fieldset>
        <label for="classname">Class Name:</label>
        <input type="text" name="classname" id="classname" required><br>
        <label for="name">Your Name:</label>
        <input type="text" name="name" id="name" required><br>
        <label for="email">E-Mail:</label>
        <input type="email" name="email" id="email" required><br>
        <label for="phone">Phone Number:</label>
        <input type="tel" name="phone" id="phone" placeholder="999-999-9999"
required><br>
        <label for="hearaboutus">How did you hear about us?</label>
        <select name="hearaboutus" id="hearaboutus" required>
          <option value="magazine">Magazine Ad</option>
          <option value="radio">Radio Ad</option>
          <option value="tv">TV Ad</option>
          <option value="word">Social Media</option>
        </select>
        <label for="questions">Questions/Comments:</label>
        <textarea name="questions" id="questions" rows="5"></textarea>
        <label>&nbsp;</label>
        <input type="submit" id="submit" value="Submit">
      </fieldset>
    </form>
  </article>
</section>
```

register.html CSS code: Go to classes.html and add `<link rel="stylesheet" href="register.css">` to the `<head>` section - line 6. Then, create a new file named "register.css" and insert the following code into it.

```
fieldset {
    width: 75%;
    margin: auto
}

label {
    float: left;
    width: 15em;
    text-align: right;
}

input, select, textarea {
    width: 15em;
    margin-left: 0.5em;
    margin-bottom: 0.5em;
}

input:required {
    border: 2px solid blue;
}

.optional {
    border: 2px solid red; /* to make it work, add class = "optional" to the
                           target html elements */
}

input[type="submit"] {
    width: 7em;
    background-color: red;
    color: white;
    margin-left: 4em
}

h2 {
    text-align: center;
    font-family: 'Lobster', cursive;
}

.register {
    border: none;
}

aside {
    border-left: 1px solid green
}
```