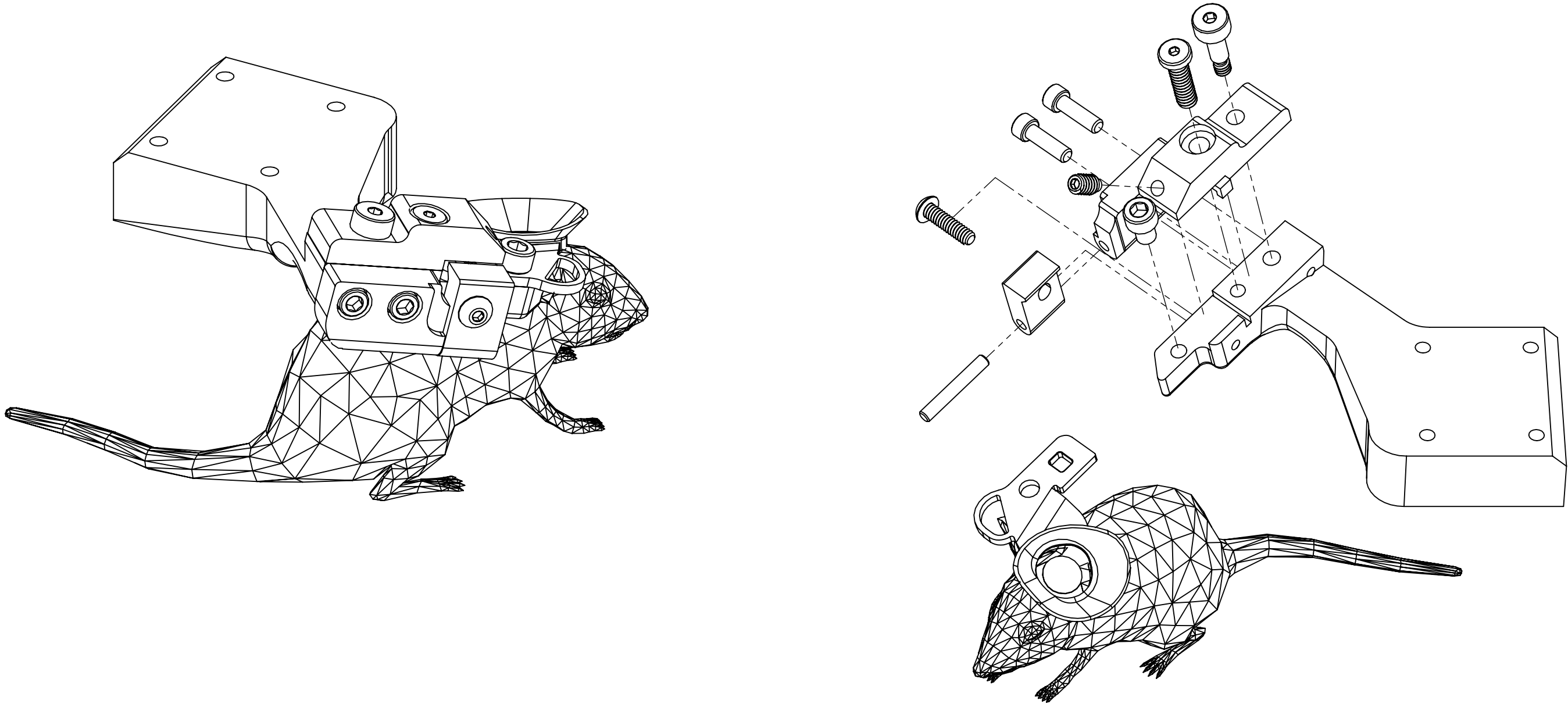




UNLESS OTHERWISE SPECIFIED MANUFACTURE PER ALLEN INSTITUTE WORKMANSHIP STANDARD

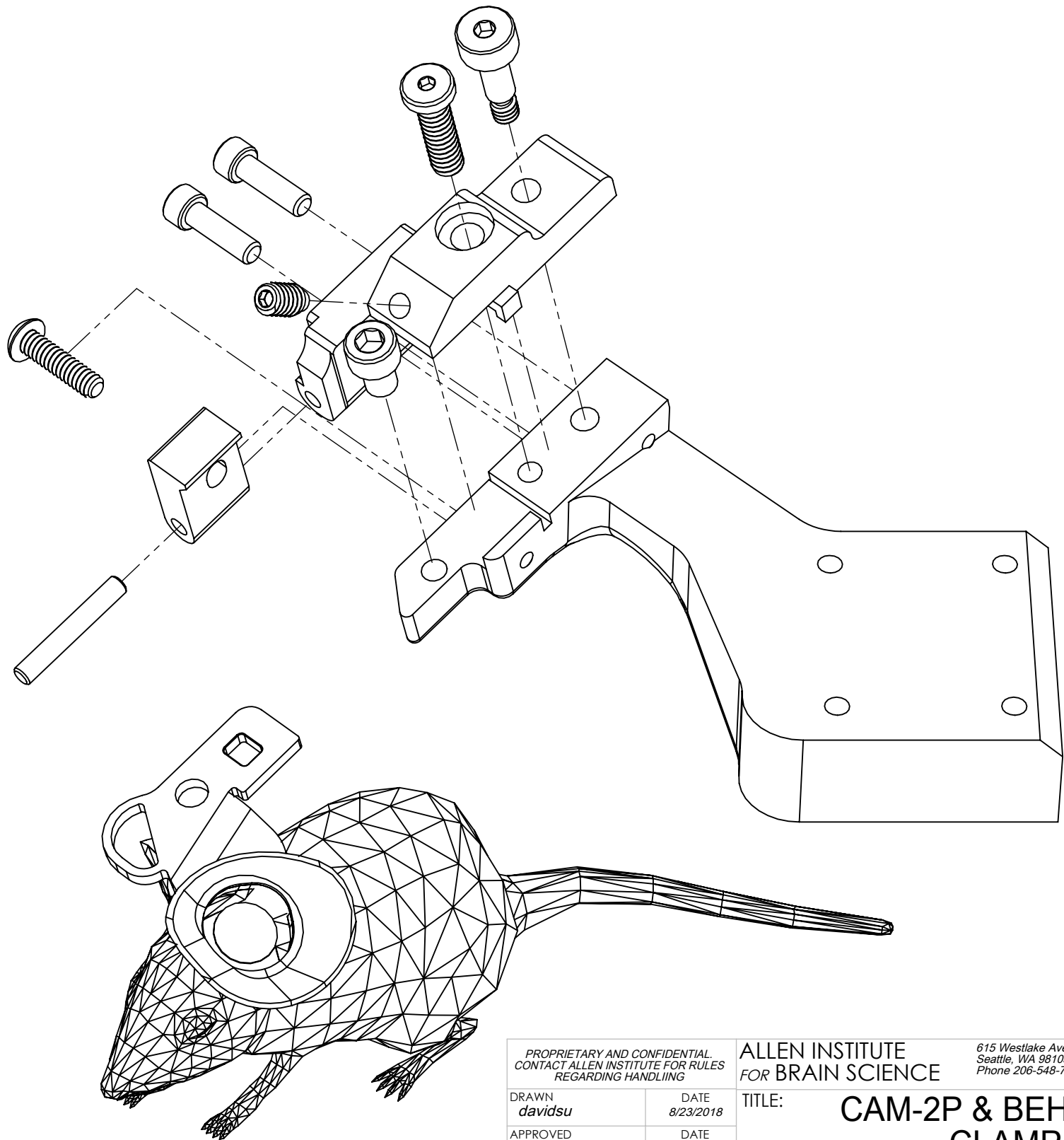
MINIMUM CONTENT DRAWING. MANUFACTURE TO 3D MODEL WITHIN +/- 0.010" UNLESS OTHERWISE SPECIFIED. REFER TO 3D MODEL FOR UNSPECIFIED DIMENSIONS.

REVISIONS			
REV.	DESCRIPTION	DATE	APRVD



MATERIAL	UNLESS OTHERWISE SPECIFIED:		PROPRIETARY AND CONFIDENTIAL CONTACT ALLEN INSTITUTE FOR RULES REGARDING HANDLING		 ALLEN INSTITUTE for BRAIN SCIENCE <i>Fueling Discovery</i>		615 Westlake Ave N Seattle, WA 98109 USA Phone 206-548-7000 www.alleninstitute.org		
Material <not specified>	DIMENSIONS ARE IN INCHES TOLERANCES: FRACTIONAL: ± 1/64 DECIMAL ANGULAR: MACH ± 2°		DRAWN davidsu	DATE 8/23/2018	TITLE: CAM-2P & BEHAVIOR CLAMP				
FINISH	.XXXX ± .0005 .XXX ± .005 .XX ± .010 .X ± .030		APPROVED	DATE					
TREATMENT			COMMENTS:		SIZE B	DWG. NO. 0160-310-00		REV A	
COLOR	BREAK ALL EDGES .02 MAX INTERPRET PER ASME Y14.5-2009 MAX ROUGHNESS: 63 MICROINCH								
THIRD ANGLE PROJECTION					DO NOT SCALE DRAWING		SCALE: 3:2	WEIGHT (lb): 0.150.54	SHEET 1 OF 2

	8	7	6	5	4	3	2	1
	18	0107-900-01	Monitor placement sketch	AIBS_Custom	AIBS_Custom	1		
	17	mouse_BIPED1301	BIPED1301 mouse file	AIBS_Custom	AIBS_Custom	1		
D	16	TowerOptical-18687-2	Custom Coverslip Window	AIBS_Custom	AIBS_Custom	1		
	15	0115-200-02	Male mouse Skull, 277943, wt 24.1gr	AIBS_Custom	AIBS_Custom	1		
	14	0115-200-01	Skull Map, Average, 278638 278551 259493 259497 277943 270069. avg weight 23.27g, mix M/F	AIBS_Custom	AIBS_Custom	1		
	13	92505A110	Alloy Steel Extended-Tip Set Screw, 6-32 Thread, 1/4" Long	AIBS_Custom	AIBS_Custom	1		
	12	98381A440	Dowel Pin, Alloy Steel, 3/32" Diameter, 5/8" Long	AIBS_Custom	AIBS_Custom	1		
C	11	91255A021	4-40 x 7/16 ALLOY STEEL BUTTON-HEAD SOCKET CAP SCREW	AIBS_Custom	AIBS_Custom	1		
	10	SHCS-SS-6-32-3/16"	Type 18-8 Stainless Steel Socket Head Cap Screw, 6-32 Thread, 3/16" Length			1		
	9	SHCS-SS-4-40-3/8"	SHCS, 4-40 X 3/8in, SS			2		
	8	0160-300-09	Clamp, Hinged	AIBS_Custom	AIBS_Custom	1		
	7	0160-300-08	Side Clamp, Axel Support	AIBS_Custom	AIBS_Custom	1		
B	6	0160-200-10	CAM 2p WELL	AIBS_Custom	AIBS_Custom	1		
	5	0160-100-10	Headframe, CAM, 2.8, 1.3 center, 10mm Opening	AIBS_Custom	AIBS_Custom	1		
	4	93615A216	6-32 x 1/2" TYPE 18-8 SS LOW PROFILE SOCKET CAP SCREW	AIBS_Custom	AIBS_Custom	1		
	3	93985A517	TYPE 416 SS TIGHT-TOLERANCE SHOULDER SCREW	AIBS_Custom	AIBS_Custom	1		
	2	0160-300-10	TOP CLAMP, 2p, BEHAVIOR, ISI, SPD	AIBS_Custom	AIBS_Custom	1		
	1	0160-300-01	HEADFRAME CLAMP, CAM 2P & BEHAVIOR	AIBS_Custom	AIBS_Custom	1		
A	ITEM	PART NUMBER	DESCRIPTION	Source	Source Number	QTY		



PROPRIETARY AND CONFIDENTIAL. CONTACT ALLEN INSTITUTE FOR RULES REGARDING HANDLING		ALLEN INSTITUTE FOR BRAIN SCIENCE		615 Westlake Ave N Seattle, WA 98103 USA Phone 206-548-7000 www.alleninstitute.org	
DRAWN davidsu	DATE 8/23/2018	TITLE: CAM-2P & BEHAVIOR CLAMP			
APPROVED	DATE				
COMMENTS:		SIZE B	DWG. NO. 0160-310-00		REV A
DO NOT SCALE DRAWING		SCALE: 2:1		WEIGHT: 0.150.54	SHEET 2 OF 2