

Credit Card Transaction Report

Week_Start_Date

All

Gold Silver Blue Platinum

Q4 Q3 Q2 Q1

Revenue

57M

Interest

7.98M

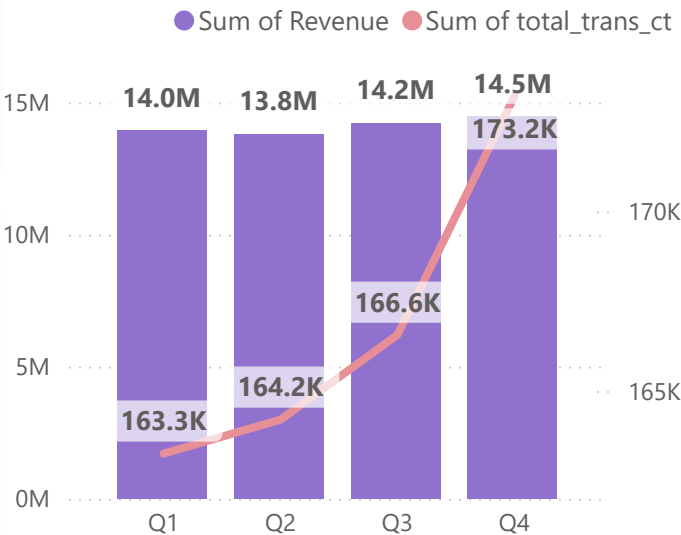
Trans Amount

45.5M

Trans Count

667.2K

QTR Revenue and total_trans_count

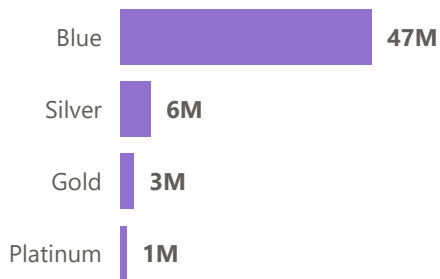


F M

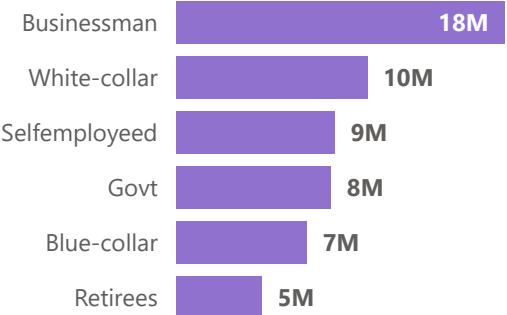
Average Low High

card_category	Sum of Revenue	Sum of total_trans_amt	Sum of interest_earned
Blue	47188612	37840749.0	6,614,172.62
Gold	2533682	2091362.0	384,755.16
Platinum	1135608	953314.0	161,629.05
Silver	5659109	4647596.0	821,922.98
Total	56517011	45533021.0	7,982,479.81

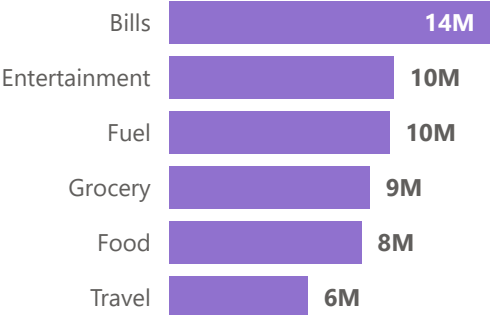
Revenue by Card Category



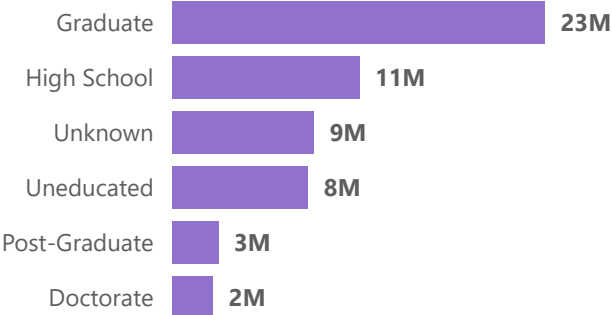
Revenue by Customer Job



Revenue by Expenditure_type



Revenue by Education Level



Revenue by Use

