



HOSPITAL EMERGENCY ROOM DASHBOARD

MONTHLY VIEW

Apr 2023

Month & Year

Apr 2023

No of Patients

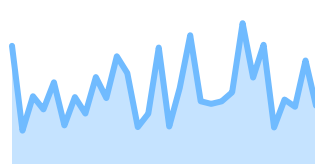
479



09 Apr 23 Apr

Avg Wait Time

34.9 Min



09 Apr 23 Apr

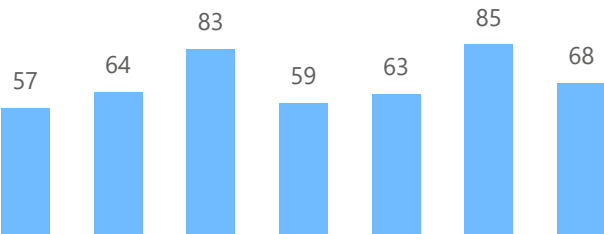
Patients Referred

216



09 Apr 23 Apr

No. of Patient By Day & Hour

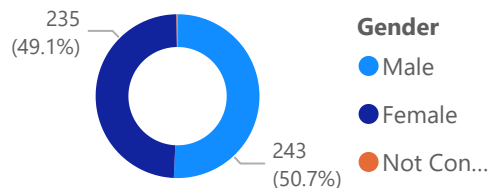


Hour	Mon	Tue	Wed	Thu	Fri	Sat	Sun
00-02	4	5	3	5	3	10	7
02-04	3	7	6	3	6	10	4
04-06	8	7	5	4	3	2	8
06-07	4	5	9	4	7	4	2
08-10	6	7	8	7	4	6	7
10-12	6	6	2	3	7	6	4
12-14	4	6	7	4	5	11	6
14-16	3	3	12	7	4	5	6
16-18	4	6	7	6	4	6	3
18-20	6	2	9	4	7	8	10
20-22	6	3	10	6	5	7	7
22-24	3	7	5	6	8	10	4

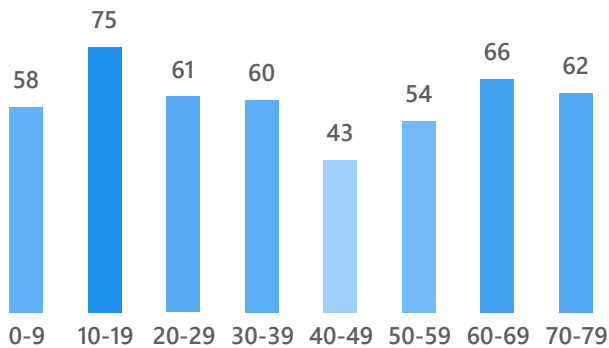
Patient Admission Status

Admit Status	Patients	% of Total
Not Admitted	242	50.52%
Admitted	237	49.48%

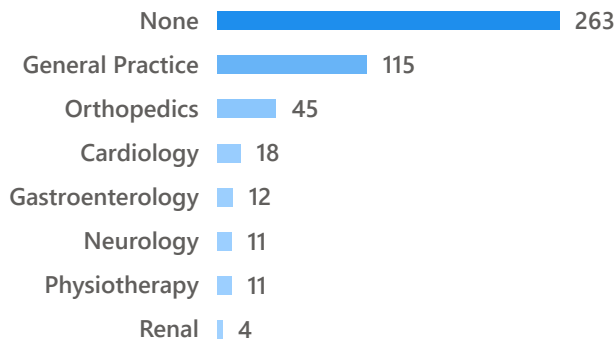
Patient Gender



No of Patients by Age Group



Patients by Department Referral



Menu

Monthly View

Consolidated View

Patient Detail



HOSPITAL EMERGENCY ROOM DASHBOARD

CONSOLIDATED VIEW

26-06-2023

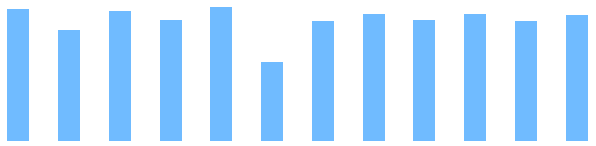


13-06-2024



No of Patients

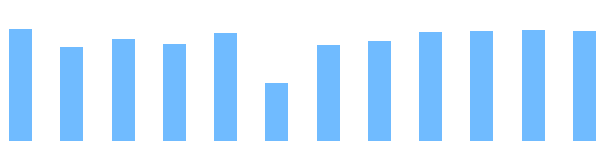
5615



Jan Feb Mar Apr May Jun Jul Aug Sep Oct Nov Dec

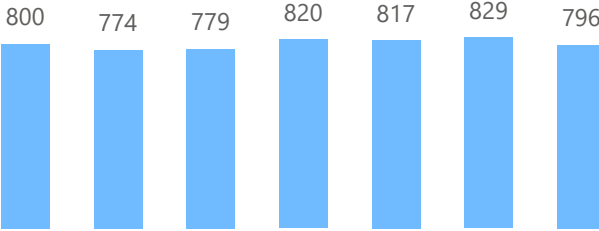
Patients Referred

2308



Jan Feb Mar Apr May Jun Jul Aug Sep Oct Nov Dec

No. of Patient By Day & Hour



Hour	Mon	Tue	Wed	Thu	Fri	Sat	Sun
00-02	59	66	67	62	73	69	72
02-04	65	68	58	66	72	70	60
04-06	81	65	66	61	62	69	68
06-07	56	69	72	76	74	61	65
08-10	68	60	63	65	63	82	65
10-12	73	65	66	70	77	67	68
12-14	63	64	70	58	71	70	63
14-16	66	58	67	74	64	64	80
16-18	63	71	70	76	61	63	54
18-20	72	47	55	69	73	66	64
20-22	67	65	55	74	55	69	76
22-24	67	76	70	69	72	79	61

Menu

Monthly View


Consolidated View

Patient Detail

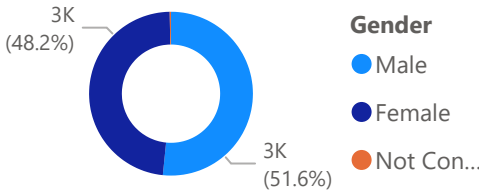
Patient Admission Status

Admit Status Patients % of Total

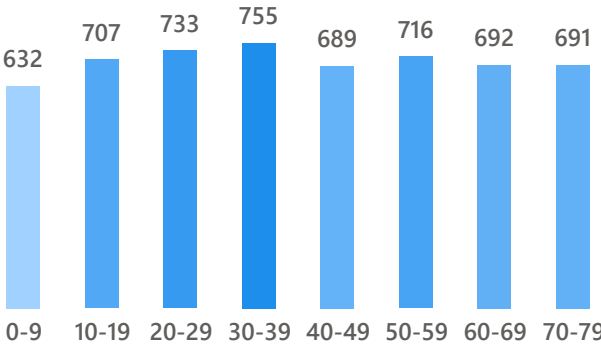
Admitted	2826	50.33%
Not Admitted	2789	49.67%



Patient Gender

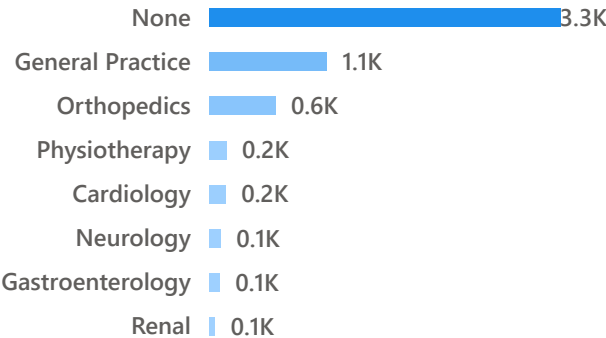


No of Patients by Age Group



0-9 10-19 20-29 30-39 40-49 50-59 60-69 70-79

Patients by Department Referral





HOSPITAL EMERGENCY ROOM DASHBOARD

PATIENT DETAILS

01-04-2023



30-10-2024



Menu

Monthly View

Consolidated View

Patient Detail

Patient Id	Patient Full Name	Patient Gender	Patient Age	Admission Date	Patient Race	Wait Time	Department Referral	Admit Status
100-17-5081	V Flicker	Male	67	14-01-2024	African American	60	None	Not Admitted
100-66-0896	I Prickett	Male	2	26-03-2024	African American	23	Orthopedics	Admitted
100-70-0071	R Downham	Male	38	14-01-2024	African American	57	None	Not Admitted
100-72-5705	N Dudny	Female	60	19-06-2024	African American	45	None	Admitted
102-20-6596	V Asson	Female	69	11-06-2024	African American	33	General Practice	Not Admitted
102-24-8249	A Staples	Male	2	01-03-2024	African American	27	General Practice	Not Admitted
102-54-1653	J Mowson	Female	50	27-04-2024	African American	51	Orthopedics	Not Admitted
102-85-6993	A McCumskay	Male	67	24-03-2024	African American	30	None	Not Admitted
103-04-9687	E Finby	Male	48	23-12-2023	African American	29	None	Not Admitted
103-34-3477	B Meanwell	Male	25	18-04-2024	African American	34	None	Not Admitted
103-34-9671	S Brissard	Male	38	24-09-2023	African American	54	None	Admitted
103-36-3561	U Shuttlewood	Male	17	18-05-2024	African American	49	Physiotherapy	Admitted
103-73-6870	Q Pickston	Male	15	24-10-2023	African American	22	None	Not Admitted
103-87-1157	Y Pashby	Female	51	15-09-2023	African American	46	None	Admitted
103-94-9474	S Ronald	Female	68	03-09-2024	African American	30	Orthopedics	Admitted
104-44-8448	I Hatherley	Female	10	18-06-2023	African American	26	None	Not Admitted
105-08-6438	J Baumer	Male	2	15-04-2023	African American	27	None	Not Admitted