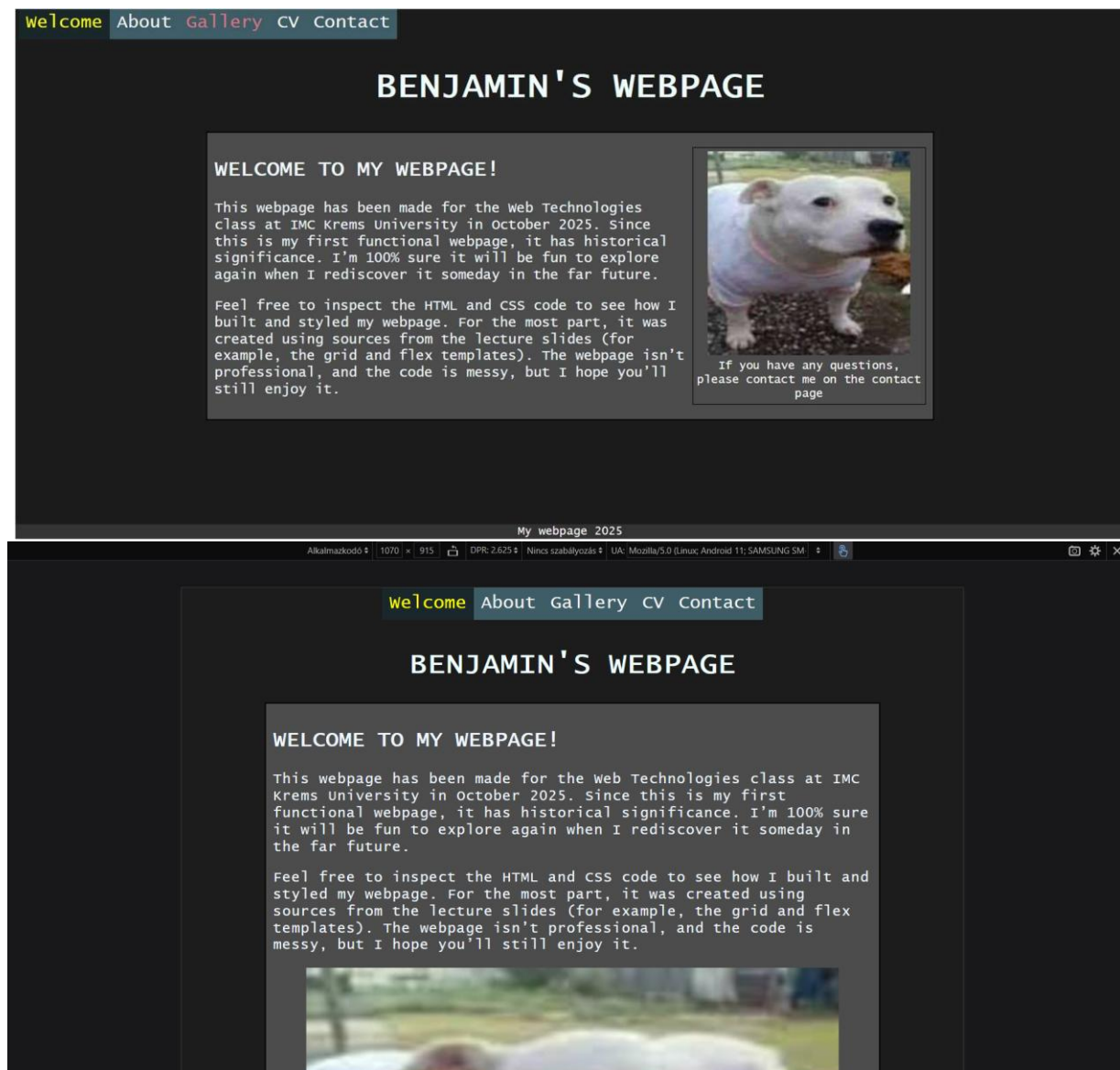
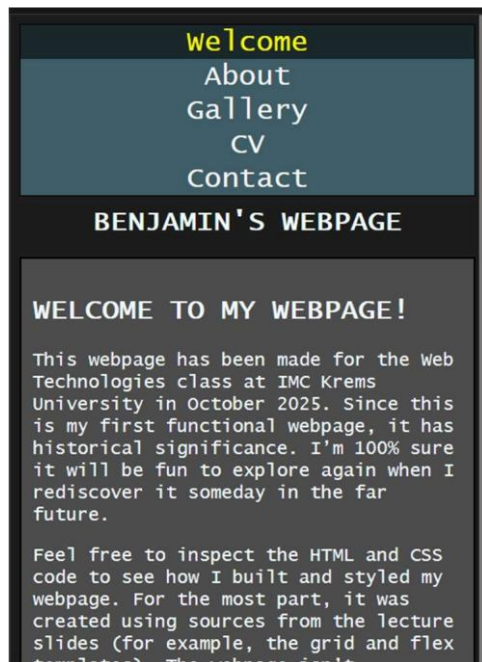


Every page has 3 different versions (desktop, tablet, mobile)

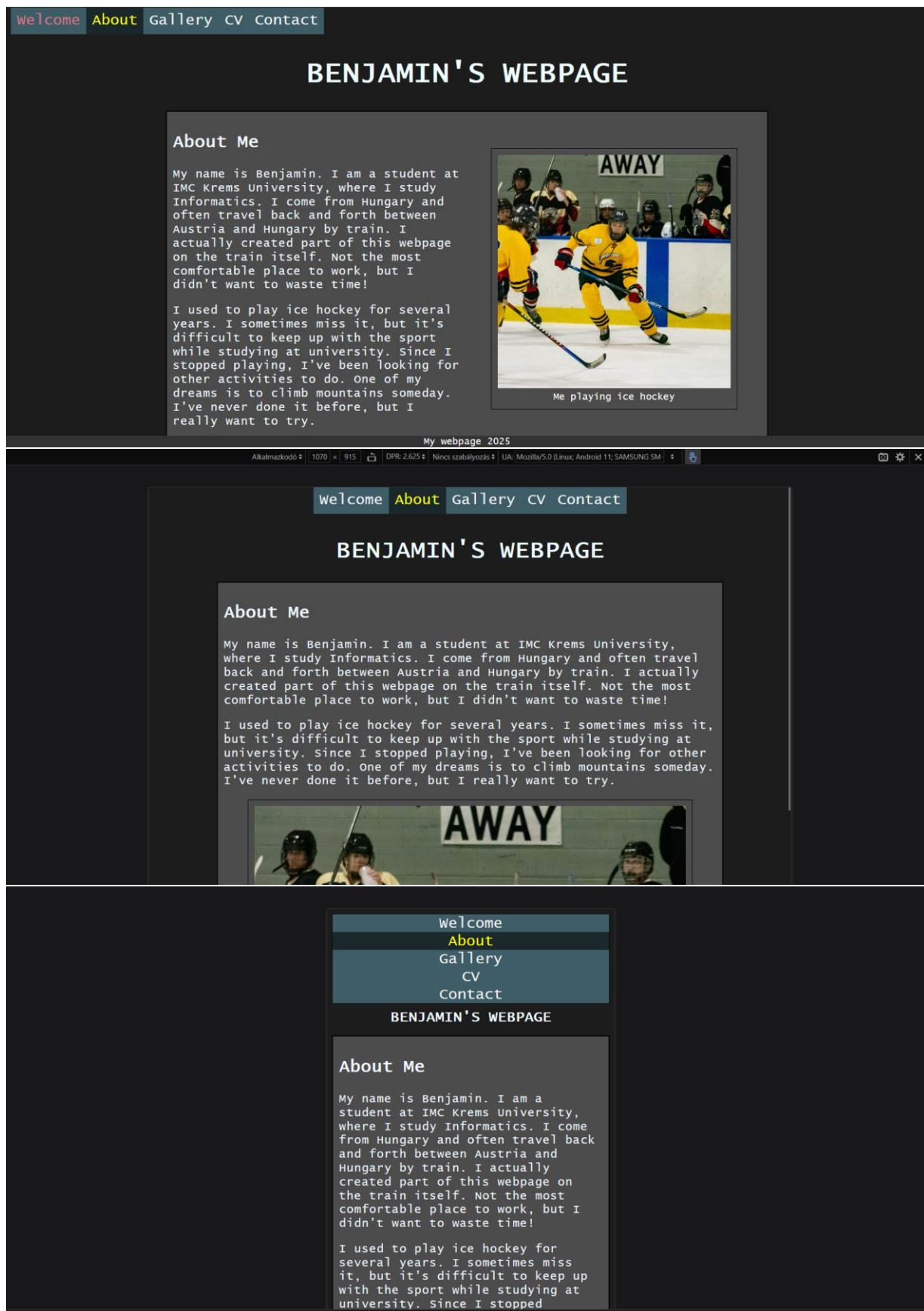
## Index:





- `<Main>` element was created and for desktops it was given a „display: grid”, so it can show the dog picture next to the text.
- The dog picture was put inside an `<aside>` and a `<figure>` element.
- `<Main>` element changes margin as screen gets smaller and smaller.
- Similar to that, the navigation box, which was put inside the `<header>` and a `<nav>` changes too. The navigation shouldn't change size when switching between sites. It should be the same everywhere.
- There is a `<footer>` which has a fixed position on the bottom of the page. This should be present on all sites too.

About:



- There is a <section> inside the <main> with „display: grid”, so the picture can be fit next to the paragraphs

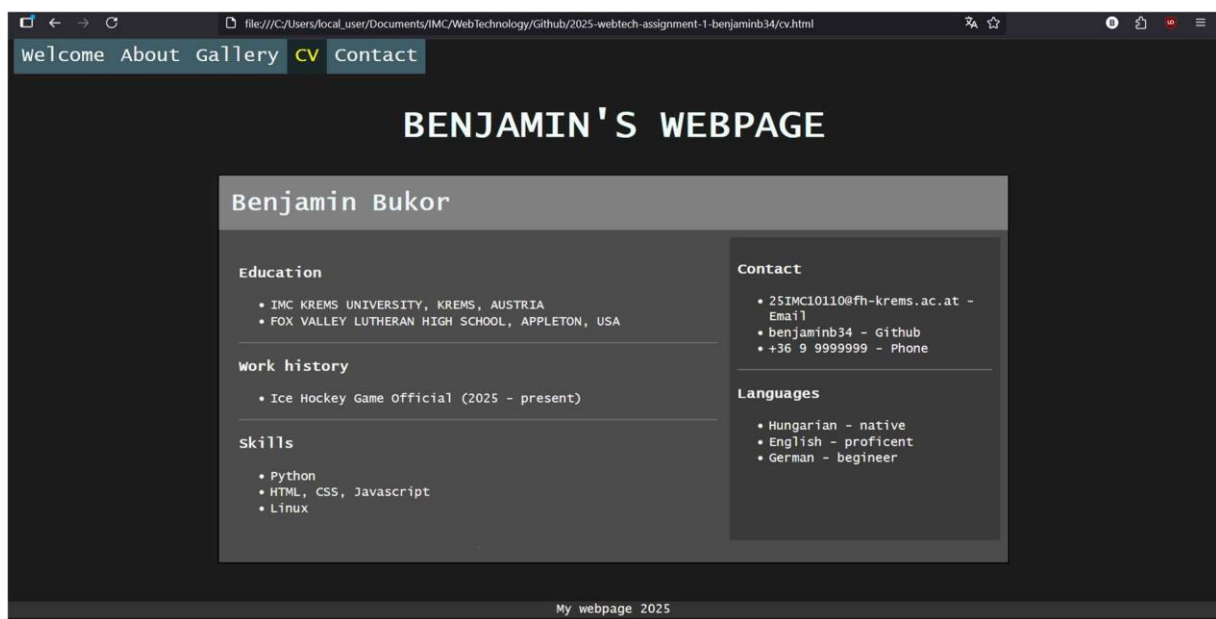
- Similarly the first page, the picture is wrapped inside a `<figure>` element and was given a `<figcaption>`.

## Gallery:



- The pictures are inside a `<div>` box which is inside the `<main>` element. Grid has been applied for the `<div>` box. There are two columns for the pictures to fit in, and there is a total of 10 pictures.

## CV:



- A `<section>`, which is inside the `<main>`, contains the `<article>` and `<aside>`. The `<article>` is on the right side has the main information about me. `<Aside>` content on the left has additional information about me. A grid has been applied to the section, so the `<article>` and `<aside>` can be next to each other.

## Contact:

Two screenshots of a web page titled "BENJAMIN'S WEBPAGE" showing a contact form. The top screenshot shows a navigation bar with "Welcome About Gallery CV Contact" and a contact form with fields for first name, last name, reason for contact (University, work, Personal), and a message field. The bottom screenshot shows the same page but with a footer "My webpage 2025".

Navigation: Welcome About Gallery CV **Contact**

### BENJAMIN'S WEBPAGE

#### Contact me

Your first name:  
Enter your first name here...

Your last name:  
Enter your last name here...

Reason for contact:

- ☒ University
- ☐ work
- ☐ Personal

Message:  
Enter your message here...

My webpage 2025

A screenshot of a web page titled "BENJAMIN'S WEBPAGE". The page has a dark background. At the top, there is a light blue header with a list of links: "Welcome", "About", "Gallery", "CV", and "Contact" (highlighted in yellow). Below the header, the title "BENJAMIN'S WEBPAGE" is displayed. The main content area contains a "Contact me" form. The form has the following fields: "Your first name:" with a text input field containing the placeholder "Enter your first name here..."; "Your last name:" with a text input field containing the placeholder "Enter your last name here..."; "Reason for contact:" with three radio buttons labeled "University", "Work", and "Personal" (the "University" button is selected); and "Message:" with a text area containing the placeholder "Enter your message here...".

- Every `<input>` has been put inside a `<form>` element, and every input has its own label.
- The `<textarea>` shouldn't be resizable (the default option) and it should always fit inside the `<main>` element.

Sources:

<https://dev.to/rashidshamloo/preventing-the-layout-shift-caused-by-scrollbar-2flp>

[https://www.w3schools.com/howto/howto\\_css\\_contact\\_form.asp](https://www.w3schools.com/howto/howto_css_contact_form.asp)

[https://www.w3schools.com/css/css\\_text\\_spacing.asp](https://www.w3schools.com/css/css_text_spacing.asp)