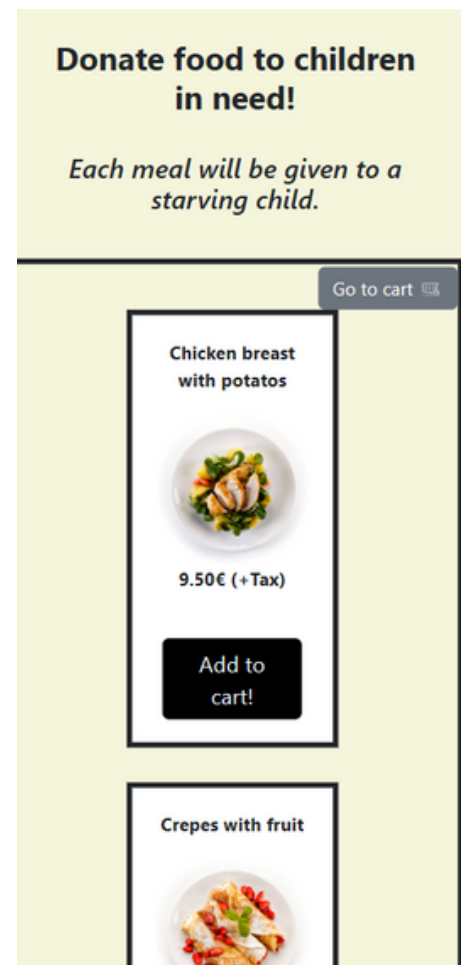
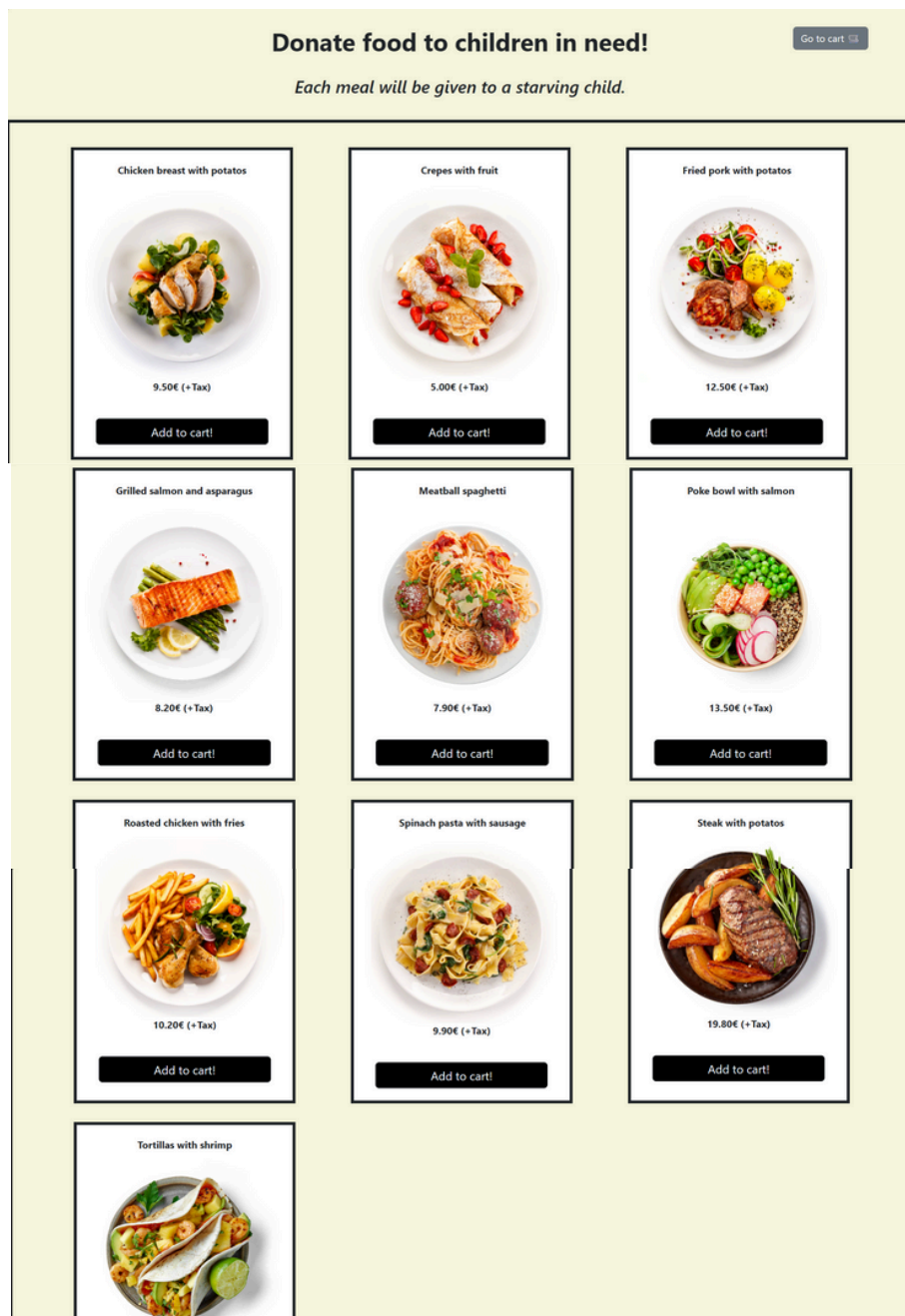
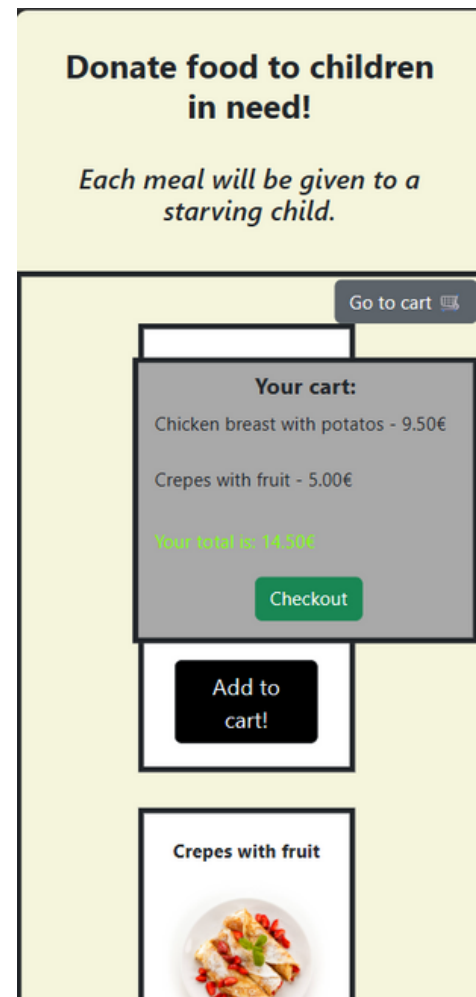
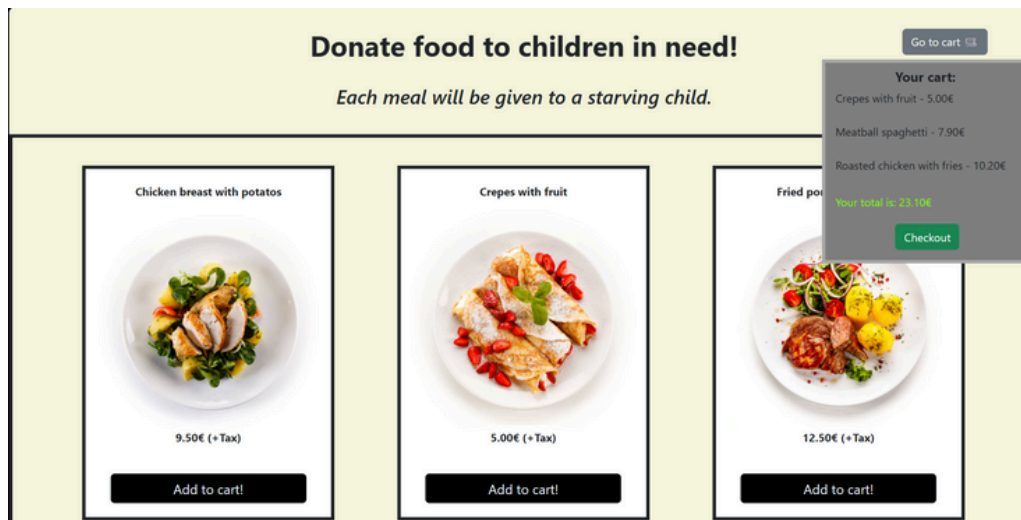


Overview of the initial page



- My webpage is a charitable donation of food to children in need. You can choose from 10 food items.
- I used bootstrap grid system to lay out the items using col-x. I also used bootstrap buttons, making it look more alive and well rounded. The add to cart buttons use a javascript function `addtocart()` which takes the name and price of the selected item, trims out the needed info and appends it to a new div which is the shopping cart.
- It also adds together the prices of the items to calculate the total cost.

The cart



- For the cart display i used a bootstrap feature collapse, making it look much better than if it just appeared.
- Inside the cart are all the items the buyer selected, along with the total. The total does not yet contain tax or the discount, it is calculated at checkout.

Checkout

[Back to home page](#)

Checkout

Shipping Information

First name

Christian

Looks good!

Last name

Markovic

Looks good!

City

455

Please provide a valid city.

Country

Austria

Looks good!

Zip code

62586

✓

Phone number

445865224566f

Please provide a valid phone number.

Email address

25IMC101131@fh-krems.ac.at

✓

Proceed to Payment

[Back to home page](#)

Checkout

Payment Information

Name on Card

Christian Markovic?

Card Number

874784848481818

Looks good!

Expiration Date

5288

✓

CVV

875

Looks good!

Pay: 24.26€

[Back to home page](#)

Checkout

Shipping Information

First name

Last name

City

Country

Zip code

Phone number

Email address

Proceed to Payment

[Back to home page](#)

Checkout

Payment Information

Name on Card

Card Number

Expiration Date

MMYY

CVV

Pay: 17.40€

- After clicking checkout in the cart, the display: will change to none for the items and change to block for the forms, using the function `hide()` and `onclick` with the button.
- It also displays a previously hidden back to home page button which takes you back to the beginning but doesn't delete the cart.
- The forms were created with bootstrap, and the form validation has also been made with bootstrap, making the total bootstrap features 5.
- The validation was made either with just a bootstrap type like in the email which has a built in validation. Others were validated with manual restrictions by specifying the allowed characters and length.
- The pay button already contains the total amount to pay including tax and discount. The calculation breakdown is in the summary.

Summary of the order

Back to home page

Payment Successful!

You will receive confirmation via email.

Summary of Your Order:

Crepes with fruit - 5.00€
Meatball spaghetti - 7.90€
Roasted chicken with fries - 10.20€
Subtotal: 23.10€
Tax (20%): +4.62€
Discount (15%): -3.47€
Total: 24.26€

- After paying, a summary page is displayed. It shows the items purchased as well as a breakdown of the costs, tax and a discount applied when ordering 3+ items. The prices were calculated using javascript.
- All of the steps where different elements appear and disappear were made with display: being changed on different button clicks which hide or show selected divs

Back to home page

Payment Successful!

You will receive confirmation via email.

Summary of Your Order:

Chicken breast with potatoes - 9.50€
Crepes with fruit - 5.00€
Subtotal: 14.50€
Tax (20%): +2.90€
Total: 17.40€