













Hockey Referee shop – Botond Tóth

RefShopCart (0)

Hockey Referee Equipment

Buy 3 or more items to get 15% off.

 Acme Thunderer Whistle \$9.00 Add to Cart	 Wheeled Equipment Bag \$80.00 Add to Cart	 Referee Armband \$15.00 Add to Cart	 Forearm Protector \$25.00 Add to Cart
 Referee Jersey \$40.00 Add to Cart	 Padded Shirt \$60.00 Add to Cart	 Basic Referee Pants \$60.00 Add to Cart	 Pro Referee Pants \$80.00 Add to Cart
 Shin Pads \$40.00 Add to Cart	 Shin Tights \$15.00 Add to Cart	 Undershirt with Neck Guard \$35.00 Add to Cart	 Helmet Visor \$40.00 Add to Cart

Main Page/shopView

- There is a black navbar with white „RefShop” logo on the left, and a red „Cart” button on the right
- I used bootstrap cards for the items with bootstrap container for the grid and responsiveness
- The items have been hardcoded inside the HTML – I tried to inject it using javascript but was not succesful with that.
- Each card has a picture of the item, name, price and an „Add to Cart” button.

[Back to Shop](#)

Your Cart

- Wheeled Equipment Bag - \$80.00
- Basic Referee Pants - \$60.00
- Padded Shirt - \$60.00

Subtotal: \$200.00

15% Discount (3+ items): -\$30.00

Tax (10%): \$17.00

Total: \$187.00

[Checkout](#)[Continue Shopping](#)

Cart button/cart view

- If there are no items in the cart, when clicking the cart button on the navbar, it should display an alert saying your cart is empty.
- There is a little counter on how many items are in the cart.
- If there are item(s) in the cart, clicking it should display the „cartView”, with the items listed and prices calculated and displayed.
- On the bottom there is a „Checkout” button which takes you to a form.
- Continue shopping button should revert you to the „shopView”, not resetting the cart.

[Back to Shop](#)

Shipping Details

Full Name:

Address:

Phone (Numbers only):

ZIP Code (Max 6 chars):

[Complete Order](#)

Shipping details/form

- When clicking „Checkout” on the last page, the shipping details form should appear.
- The form is created using bootstrap forms, styled both using bootstrap classes and css.
- The form is validated through javascript taking into account:
 - The presence of data (not empty)
 - Correct data type
 - Correct length
- If the form is valid, clicking the „Complete order” button takes you to an order confirmation.

Order Confirmed!

Thank you, Botond Tóth.

- Wheeled Equipment Bag - \$80.00
- Basic Referee Pants - \$60.00
- Padded Shirt - \$60.00

Subtotal: \$200.00

15% Discount (3+ items): -\$30.00

Tax (10%): \$17.00

Total: \$187.00

[Start New Order](#)

Order confirmation

- When clicking „Complete order”, the order confirmation page appears.
- It uses the same data and structure as the „cartView”, but it also displays a „Thank you” with your name.
- Clicking „Start New Order” resets the page.