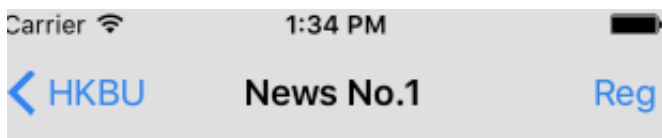


COMP7480 Phase 1~3 Report

1.mobile part

Newsinfo to Profile

If the user don't login the account, all of the right top in the webdetail page will be the "reg". and if the user logged in the account, the unregistered events of the right top in the webdetail page will be the "reg".



If the user don't login the account, the registered events of the right top in the webdetail page will be the "reg". And if the user click the "reg", the page will go to login

[< News No.1](#)

Username:

Password:

Login

If you have account,please click here:
[Register](#)

page.

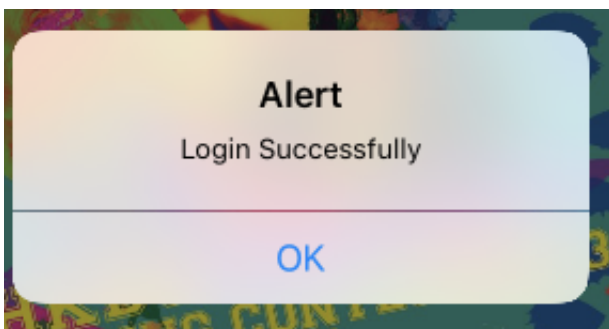


Login

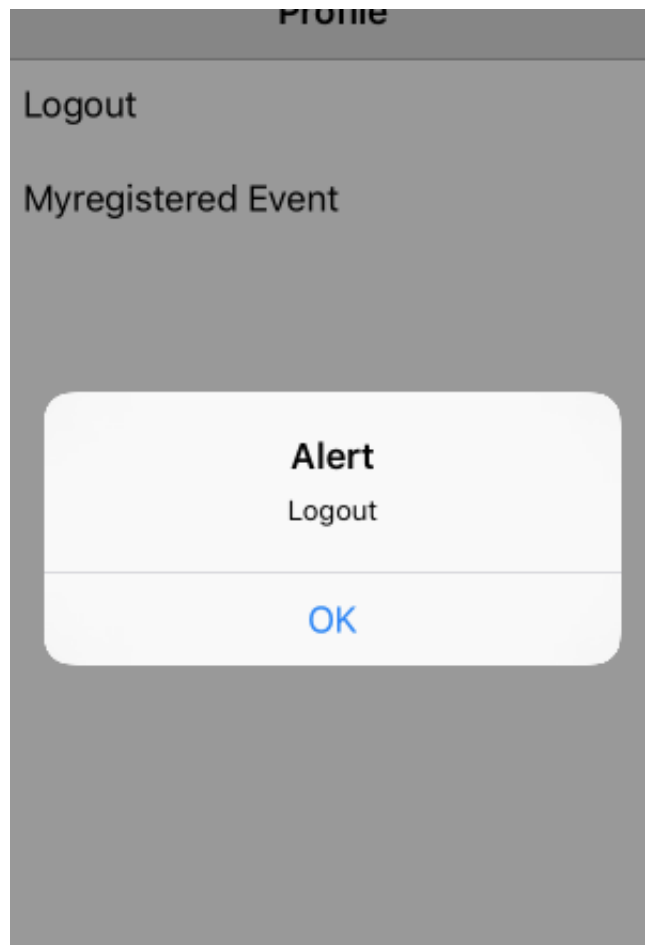
In the login page, password can be hided by this code that is ***passwordMask="true"***.

```
<TextField id="password" passwordMask="true" borderStyle="Ti.UI.INPUT_BORDERSTYLE_ROUNDED" color="#336699" left="40" width="250" height="60"/>
```

After the user logs the account, the system will remind the user logging successfully.



Logout



If the log.title=="Logout",after click logout the account.

Register

If you have no account,you can register firstly.Add a optiondialog here to choose department.

```
<AlertDialog id="options" title="Dept" cancel="2">
  <Options>
    <Option>Staff</Option>
    <Option>Student</Option>
    <Option>cancel</Option>
  </Options>
</AlertDialog>
```

The image shows a mobile application interface. At the top, there is a 'Back' button. Below it, the 'Username:' label is followed by a text input field. Underneath, the 'Password:' label is followed by another text input field. Below the password field are two buttons: 'Options' and 'Submit'. A modal dialog is open in the foreground, displaying a list of user roles: 'Dept', 'Staff', and 'Student'. At the bottom of the modal is a 'cancel' button. The bottom of the screen features a navigation bar with five items: 'News', 'Events', 'Location', 'Map', and 'Profile'.

Registered Event

this page showed all of the events the user has registered.

Register and Unregister Event

Register Event

If the user logged in the account, he can click the "reg" button to register the event, and then, there is an alert dialog to make sure that you want to register the event. If you cancel, there is an alert to remind you. If you click **Yes**, you can see the new registered event in the **myregistered event**

Unregister Event

At first, the user should login the account, he can go to **profile** page, and go to **myRegistered Event**, and

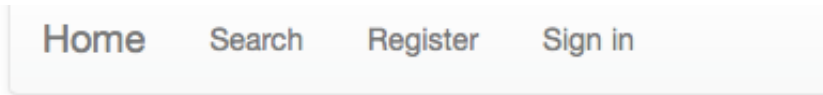
go to the **newsinfo**. click the **unreg** button to unregister the event, and then, there is an alert dialog to make sure that you want to unregister the event. If you cancel, there is an alert to remind you. If you click **Yes**, the registered event in the **myregistered event** will be gone.

2.web part

Navigate Bar

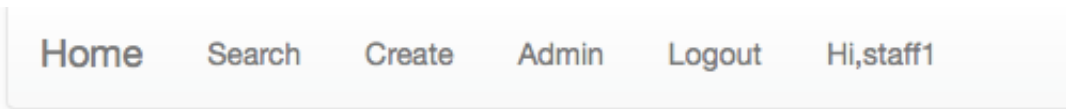
Login page

In the login page, there are only three navigate bar including home, search and login, and I change the style of the navigate bar.



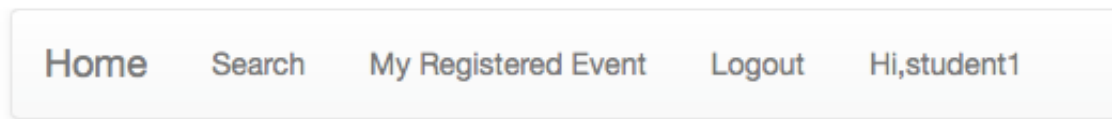
staff management

In the staff page, there are 6 navigate bar including home, search, create, admin, logout, and Hi, staff.



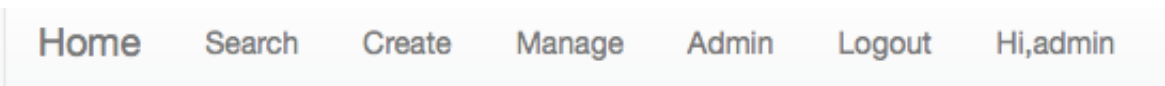
student management

In the staff page, there are 5 navigate bar including home, search, my registered event, logout, and Hi, student.



admin management

In the admin page, there are 7 navigate bar including home, search, create, admin, manage, logout, and Hi, admin.



Register user

Staff and student can register, use option to select different department.

Please register

☒ Staff

☐ Student

Reigster

Manage

Manage is one of **extra function**. At first, the staff can only own department event.

The admin can give the authority to the staff, not for the student. The staff who have the admin authority can management all of the events, but the staff cannot give the admin authority to others.

Quota full

Register one event, the quato of this event will be minus one. Unregister, the quato will be plus one. If quato = 0, this event will can't be registered.

Singing Contest



一年一度既HKBU Singing Contest又到喇! 身為浸大人既你點可能錯過! ? 無論你係咩系、Bachelor/AD Promgramme, 我地都歡迎你報名! 身邊有唱得之人就梗係要推薦佢黎喇! 主辦單位: 音樂學會 報名日期: 4/2-8/2 (12-6pm) 報名地點: Main Podium 詳情可閱Poster 或去到報名Counter查詢

Organizer: Music Society

Date: 2015-10-02

Time: Evening

Venue: AC Hall

Quota: 349

Register

Singing Contest



一年一度既HKBU Singing Contest又到喇! 身為浸大人既你點可能錯過!? 無論你係咩系、Bachelor/AD Programme, 我地都歡迎你報名! 身邊有唱得之人就梗係要推薦佢黎喇! 主辦單位: 音樂學會 報名日期: 4/2-8/2 (12-6pm) 報名地點: Main Podium 詳情可閱Poster 或去到報名Counter查詢

Organizer: Music Society

Date: 2015-10-02

Time: Evening

Venue: AC Hall

Quota: 348

Register

Create unique event

There is not two different events who have the same venue, date and time, so the problem happened, the system will be send the error message and refuse to create the things.

Date: 2015-10-02

Time: Evening

Venue: AC Hall

The venue has been registered!