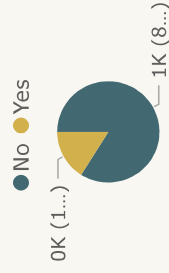


HR Dashboard

Attrition



Total Employees

1 470

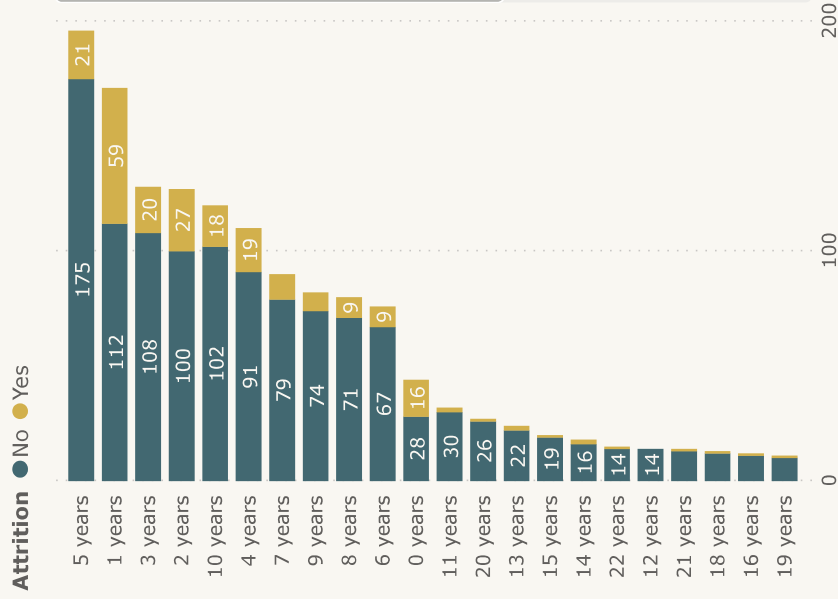
Male

882
60%

Female

588
40%

Service years



Due for promotion

72
4,9%

Due not

1 398
95,1%

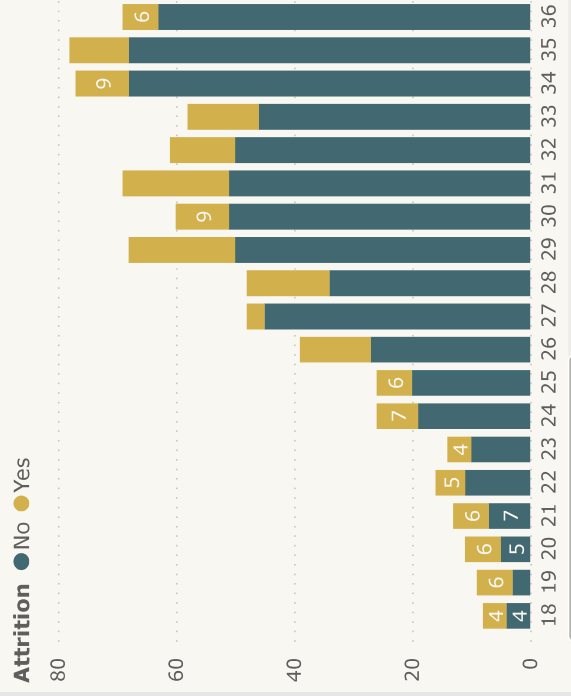
Will be retrained

104
7,1%

On services

1 366
92,9%

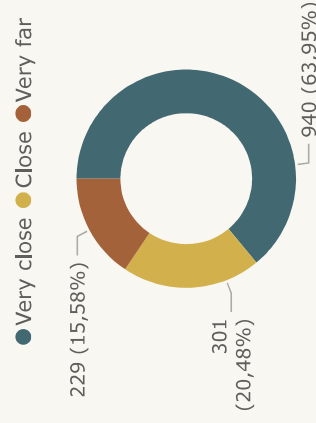
Age

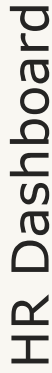


Job Levels



Distance Status





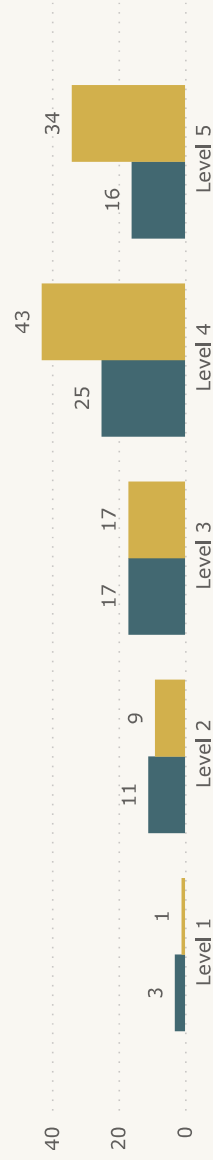
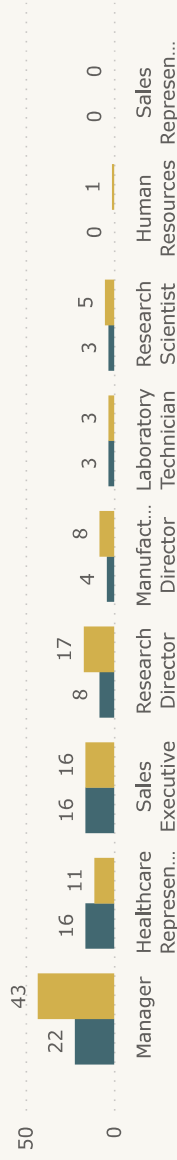
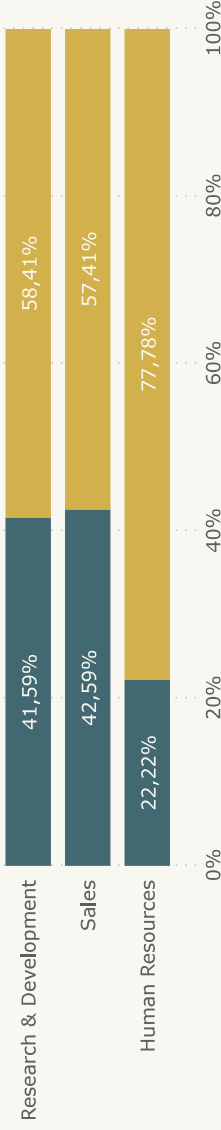
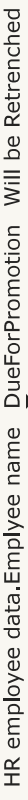
● No ● Yes



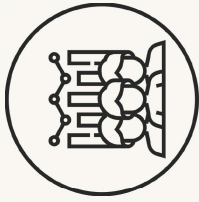
1470

882
60%

588
40%

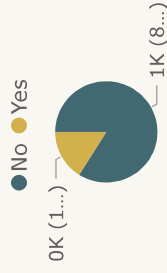


HR employee data	Employee name	DueForPromotion	Will be Retrenched
Employee Data	Adelaide L Harrop	1	1
	Aiko Blossom	1	0
	Alexis Q Grose	1	0
	Aliza X Sammons	1	0
	America V Lobel	1	1
	Amiee Z Chaffins	1	1
	Andrew Detweiler	1	1
	Brendon E Mone	1	0
	Buck H Rancourt	1	1
	Candelaria Zajicek	1	1
	Carlotta T Ryles	1	0
	Carmelia E Bergeron	1	1
	Carolyn T Loya	1	0
	Carolynn V Moynihan	1	0
	Cecily D Houser	1	0
	Celine Baskin	1	0
	Christie Rodger	1	1
	Clemente S Wiechmann	1	0
	Deanna P Scoggin	1	1
	Detra D Rymer	1	1
Devin Hales	1	0	
Dulce E Grizzard	1	1	
Edmund Mcclung	1	1	
Elsy B Latta	1	1	
Fernando S Korhonen	1	1	
Garrett Dryer	1	1	
Garrett S Nolette	1	1	
Total		72	104



HR Dashboard

Attrition



Total Employees

1 470

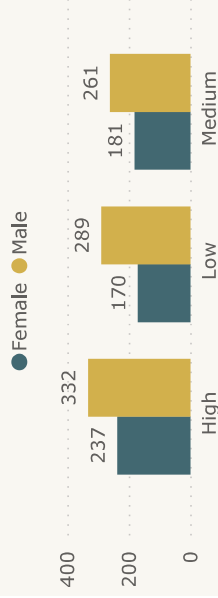
Male

882
60%

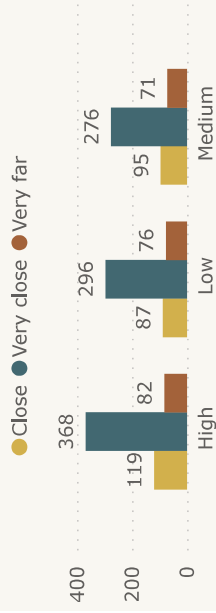
Female

588
40%

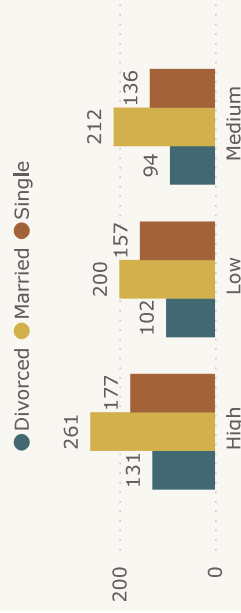
Job Satisfaction



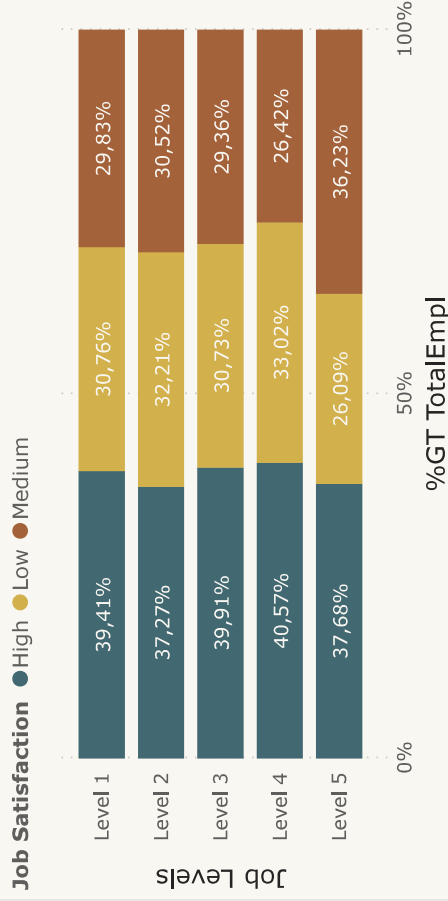
Job Satisfaction



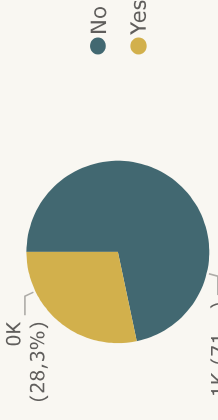
Job Satisfaction




%GT TotalEmpl by Job Levels and Job Satisfaction



Over Time



BusinessTravel



Performance Rating



JobRole	TotalEmpl	DueForPromotion	Will be Retrenched
Healthcare Representative	131	16	11
Human Resources	52	0	1
Laboratory Technician	259	3	3
Manager	102	22	43
Manufacturing Director	145	4	8
Research Director	80	8	17
Research Scientist	292	3	5
Sales Executive	326	16	16
Sales Representative	83	0	0
Total	1 470	72	104