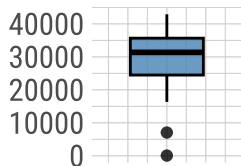
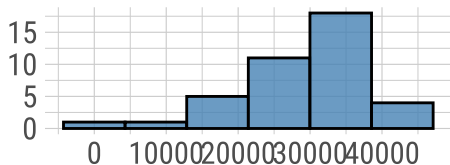


Outlier Diagnosis Plot (Starters)

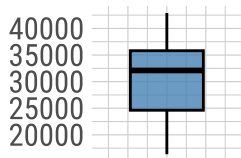
With outliers



With outliers



Without outliers



Without outliers

