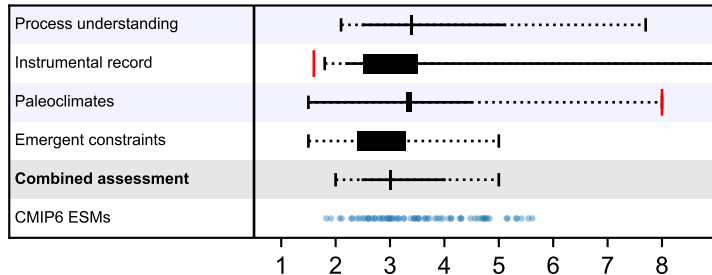






a) Equilibrium climate sensitivity estimates (° C)



 Best estimate range
 likely range
 very likely range
 extremely likely limit

b) Transient climate response estimates (° C)

