

Rasmivan CareSyntax
UX SnapShot

Table of Contents

Menu Page	3
Doctor	4
Doctor View	4
Doctor Add.....	4
Patient.....	5
Patient View:	5
Patient Add:.....	6
Patient Update:.....	7
Study	8
Study View:.....	8
Study Add:	9
Study Update:	11
Room	12
Room View:	12
Room Add:.....	12
Schedule	13
Schedule View:	13
Schedule Add:.....	13
Step 1 of 4:.....	13
Step 2 of 4:.....	13
Step 3 of 4:.....	14
Step 4 of 4:.....	14
Save:.....	14






UX Design

Menu Page



RASMIVAN CARESYNTAX PORTAL

Welcome to
Rasmivan CareSyntax

-  Doctor
-  Patient
-  Study
-  Room
-  Schedule



DOCTOR VIEW

Doctors List

Id	Doctor Name
1	Rasmi
2	Madhu
3	siva
<div><div></div><div></div><div>1</div><div></div><div></div></div>	

Add Doctor

Refresh Grid

DOCTOR

Add Doctor

The doctor details is saved successfully!!!

Doctor Name

Ilangovan

Save

Close

Add Doctor

Refresh Grid



PATIENT
VIEW

Patient List

Id	Patient Name	Sex	Date of Birth
1	Patient-1	F	2019-04-10
2	Patient-2	F	2019-04-10
<div><div></div><div></div><div>1</div><div></div><div></div></div>			

Add PatientUpdate PatientRefresh Grid

Patient Add:

PATIENT

Add Patient

Patient Name:

Sex:

Date Of Birth:

< Jun 2019 >

Mo	Tu	We	Th	Fr	Sa	Su
27	28	29	30	31	1	2
3	4	5	6	7	8	9
10	11	12	13	14	15	16
17	18	19	20	21	22	23
24	25	26	27	28	29	30
1	2	3	4	5	6	7

Clear

Save

Close

Patient Update:

PATIENT

Update Patient

Patient Id:

2

Patient Name:

Patient-2

Sex:

F


Date Of Birth:

yyyy-mm-dd

Clear

Update

Close



STUDY
VIEW

Study List

Id	Patient Name	Description	Status	Planned Start Time	Estimated End Time
1	Patient-1	This is a description for patient1	Planned	2019-06-24T04:59:54Z	
2	Patient-2	This is for Patient2	Planned	2019-06-26T05:01:06Z	

1

Add study

Update study

Refresh Grid

Study Add:

Add Study

Patient Name:

Enter patient name

✕

validate

Click on validate button to validate the entered patient name

Study Description:

Enter study description

✕

Status:

Planned

✕

Planned Start Time:

Planned start time

📅 ✕

Estimated End Time:

Estimated end time

📅 ✕

Clear

Save

Close

Designed by [Rasmivan Ilangovan](#) for CareSyntax.

<

Jun 2019

>

Sun

Mon

Tue

Wed

Thu

Fri

Sat

26

27

28

29

30

31

1

2

3

4

5

6

7

8

9

10

11

12

13

14

15

16

17

18

19

20

21

22

23

24

25

26

27

28

29

30

1

2

3

4

5

6

<

>

09

:

54

<

>

Cancel

Set

×

validate

patient name

×

×

⬆

⬆

Planned start time

📅

×

Estimated End Time:

Estimated end time

📅

×

Clear

Save

Close

Designed by [Rasmivan Ilangoan](#) for CareSyntax

Study Update:

Update Study

Patient Name:

Patient-2

×

validate

Id: 2, Name:Patient-2 -- Valid Patient

Study Description:

This is for Patient2

×

Status:

Planned

×

⬆

⬆

Planned Start Time:

6/26/2019, 6:01 AM

📅

×

Estimated End Time:

Estimated end time

📅

×

Clear

Update

Close

Designed by [Rasmivan Ilangoan](#) for CareSyntax

Room

Room View:



ROOM
VIEW

Rooms List

Id	Room Name
1	Room1
2	Room2
<div>⏮ ⏪ 1 ⏩ ⏭</div>	

Add Room

Refresh Grid

Room Add:

Add Room

The Doctor details is not saved, Error :: undefined - Invalid Room Name

Room Name

SaveClose

Schedule

Schedule View:



SCHEDULE VIEW

There are no schedulees in the system, Please add new doctos.

Add Schedule

Refresh Grid

Schedule Add:



SCHEDULE ADD

Step 1 of 4 - Select a Doctor for the Schedule

Id	Doctor Name
1	Rasmi
◀ 1 ▶	

Step 1 of 4:



SCHEDULE ADD

Step 1 of 4 - Select a Doctor for the Schedule

Id	Doctor Name
1	Rasmi
◀ 1 ▶	

Next

Step 2 of 4:

Step 2 of 4 - Select a Patient for the Schedule

Id	Patient Name	Sex	Date of Birth
1	Patient-1	M	2019-06-06
◀ 1 ▶			

Previous

Next

Step 3 of 4:

Step 3 of 4 - Select a Study for the Schedule

Id	Patient Id	Patient Name	Description	Status	Planned Start Time	Estimated End Time	Version
1	1	Patient-1	This is description for patient 1	Planned	2019-06-18T10:14:25Z		0

1

Previous

Next

Step 4 of 4:

Step 4 of 4 - Select a Room for the Schedule

Id	Room Name
1	Room-1

1

Previous

Save

Save:



SCHEDULE
ADD

The room details is saved successfully!!!

Step 4 of 4 - Select a Room for the Schedule

Id	Room Name
1	Room-1

1

Previous

Save



SCHEDULE
VIEW

Schedules List

Id	Doctor Name	Patient Name	Study Status	Room Name
1	Rasmi	Patient-1	Planned	Room-1

1

Add Schedule

Refresh Grid