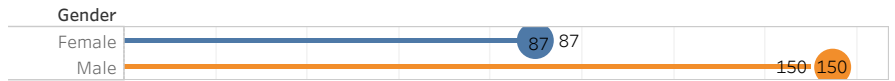


KPI

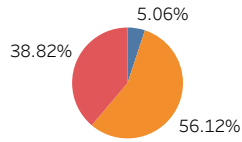
HR Analytics scorecard

Employee Count	attrition count	attrition rate	Active employees	Avg. Age
1,470	237	16.12%	1,233	37

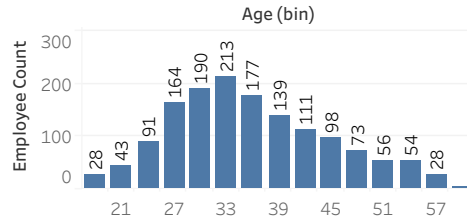
Attrition by gender



Department wise attrition



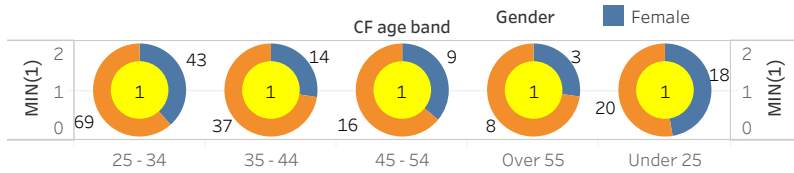
No. of employee by age group



Job Satisfaction Rating

Job Role	Job Satisfaction			
	1	2	3	4
Healthcare ..	26	19	43	43
Human Res..	10	16	13	13
Laboratorv ..	56	48	75	80
Manager	21	21	27	33
Manufactur..	26	32	49	33
Research Di..	15	16	27	22
Research Sc..	54	53	90	11
Sales Execu..	62	54	91	11
Sales Repre..	12	21	27	22
Grand Total	289	280	442	459

Attrition rate by gender for different age group



Education field wise attrition

