

HR Employee Attrition

Total Employee

1470

Total Female

588

Total Male

882

Total % Male

60.0%

Total % Female

40.0%

Best Performer

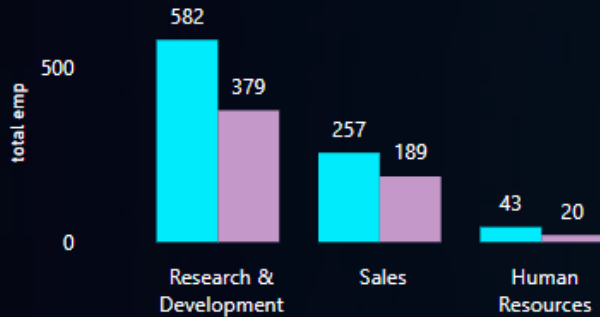
226

Bottom Performer

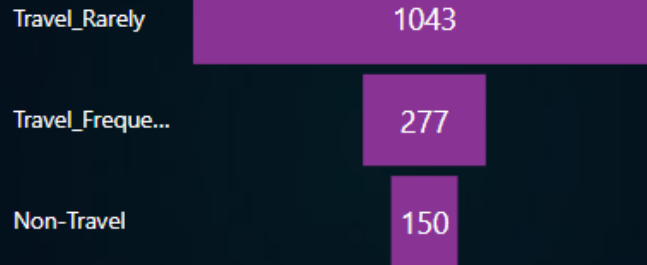
1244

Total emp by Department and Gender

Gender ● Male ● Female



total emp by BusinessTravel



Employees Marital Status

Married

673

Single

470

Divorced

327

Avg Hourly Rate

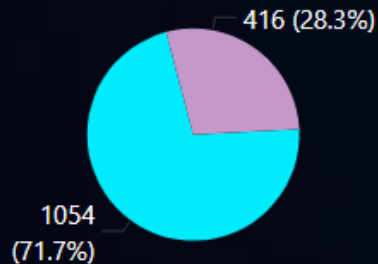
65.89

emp working with current manager since 5 years

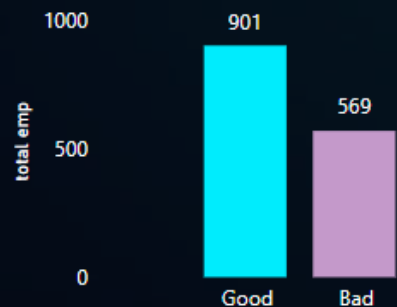
516

Total emp by OverTime

● No ● Yes



Total emp by Job Reviw



total emp by Attrition



Total emp by JobRole

