



RUSSIA HIGH SCHOOL-553Limuru

FORM 2 west - second,2023-(2023 Term 1)

553Limuru

2352214523654

BIBI@gmail.com

Form 2 west - second,2023-(2023 Term 1)-REPORT

Mean Points

Mean Marks

4.79

46.36%

-6.79

↓

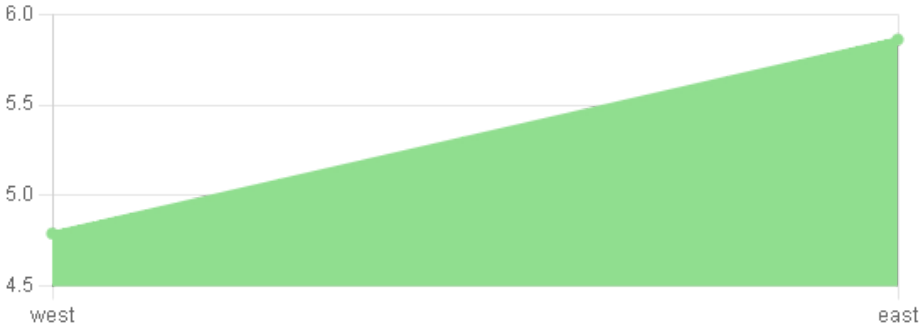
-8.27

↓

Mean Grade

C-

☰ Performance of Form streams



Students who sat for the exam

24

Students

Subject Statistics

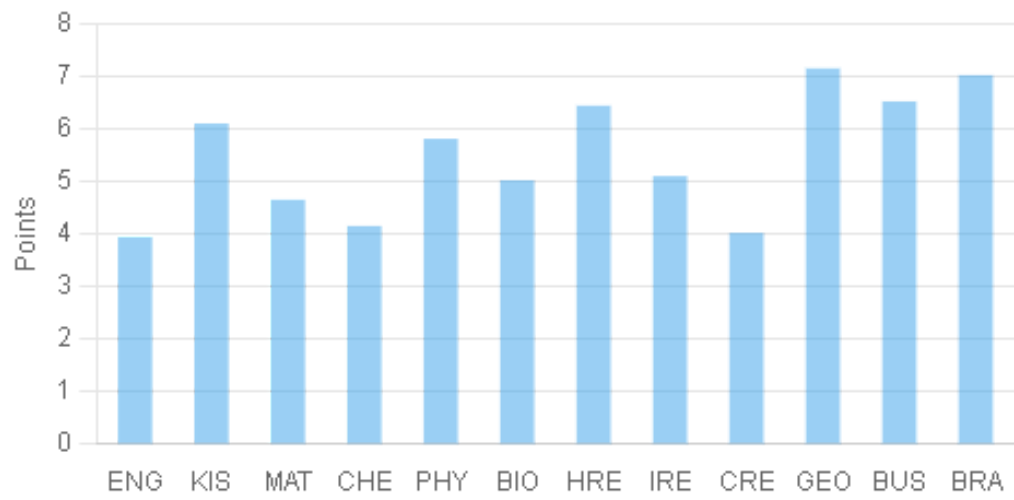
Name	Points	Change	Trend	Grade
Geography	7.13	-0.37	↓	C+
Braille	7	+1.79	↑	C+
Business Studies	6.5	+0.5	↑	C
HRE	6.42	+0.71	↑	C
Kiswahili	6.08	-0.46	↓	C
Physics	5.79	-0.5	↓	C-
IRE	5.08	-0.63	↓	C-
Biology	5	-1.46	↓	C-
Mathematics	4.63	-3.08	↓	D+
Chemistry	4.13	-2.08	↓	D
CRE	4	-2.42	↓	D
English	3.92	-3.08	↓	D

CLASS GRADE SUMMARY

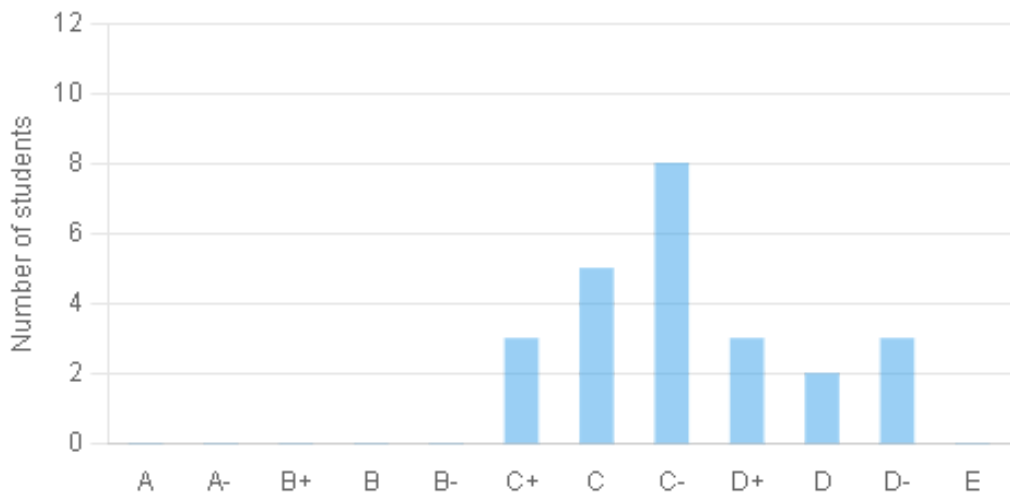
Subject	A	A-	B+	B	B-	C+	C	C-	D+	D	D-	E	X	Y	Entries	Mean Marks	MM Dev	Mean Points	MP Dev	Grade	Teacher
Form 2 West	0	0	0	0	0	5	5	8	2	2	3	0	0	1	24	46.36	-8.27	4.79	-6.79	C-	B_teacher
Geography	3	4	0	3	0	0	3	8	0	0	0	3	0	0	24	56.58	-4.84	7.13	-0.37	C+	C_teacher
Braille	4	5	0	0	0	4	2	4	0	0	2	3	0	0	24	57.46	9.88	7	1.79	C+	C_teacher
Business Studies	3	3	0	2	0	0	2	10	0	0	1	3	0	0	24	53.29	1.41	6.5	0.5	C	C_teacher
HRE	3	2	0	5	0	2	0	6	0	0	3	3	0	0	24	52.92	2.59	6.42	0.71	C	C_teacher
Kiswahili	2	3	0	2	3	0	0	7	0	2	1	4	0	0	24	50.54	-4.75	6.08	-0.46	C	C_teacher
Physics	2	3	0	3	0	2	1	5	0	0	3	5	0	0	24	48.29	-6.29	5.79	-0.5	C-	C_teacher
IRE	1	3	0	2	0	4	0	5	0	0	1	8	0	0	24	44.67	-4.91	5.08	-0.63	C-	C_teacher
Biology	3	0	0	4	0	3	0	3	0	0	4	7	0	0	24	44.13	-10.87	5	-1.46	C-	C_teacher

Subject	A	A-	B+	B	B-	C+	C	C-	D+	D	D-	E	X	Y	Entries	Mean Marks	MM Dev	Mean Points	MP Dev	Grade	Teacher
Mathematics	0	3	0	0	1	1	3	6	0	1	1	8	0	0	24	41	-22.42	4.63	-3.08	D+	C_teacher
Chemistry	2	2	0	0	0	0	0	7	0	2	1	10	0	0	24	37.13	-16.41	4.13	-2.08	D	C_teacher
CRE	0	1	0	2	0	1	0	10	0	0	1	9	0	0	24	35.92	-18.79	4	-2.42	D	C_teacher
English	0	1	0	0	2	0	1	10	0	0	0	10	0	0	24	34.38	-23.87	3.92	-3.08	D	C_teacher

CLASS SUBJECT MEANS



OVERAL CLASS STATISTICS



OVERALL
Grad Summary - Overall

Form	A	A-	B+	B	B-	C+	C	C-	D+	D	D-	E	X	Y	Entries	MEAN MARKS	MM Dev	MEAN POINTS	MP Dev	Grade	Teacher
Form 2 West	0	0	0	0	0	5	3	8	3	2	3	0	0	0	24	46.36	-8.27	4.79	-6.79	C-	B_teacher
Form 2 East	0	0	0	0	3	8	4	12	1	0	0	0	0	0	28	51.76	2.11	5.86	-9.57	C	B_teacher
Form 2	0	0	0	0	3	7	13	20	4	2	3	0	0	1	52	49.06	-3.08	5.325	-8.18	C-	

TOP STUDENTS - OVERALL

Admno	Name	Stream	Strm Rank	Ovrl Rank	MEAN MARKS	MM DEV/th>	Total Marks	TPTS	Grade
6493	Loipodubelis Saitabao Olekantai	West	1/24	4/52	59.58	1.91	715	93	C+
6514	Morphat Gachuhi	West	2/24	8/52	57.17	-4.75	686	84	C+
6491	Vincent Njenga	West	3/24	10/52	56.08	20.41	673	81	C+

English

Grade Summary English

Form	A	A-	B+	B	B-	C+	C	C-	D+	D	D-	E	X	Y	Entries	Mean Marks	MM Dev	Mean Points	MP Dev	Grade	Subject Teacher
Form 2 West	0	1	0	0	2	1	0	10	0	0	0	10	0	0	24	34.38	-23.87	3.92	-4.75	D	C_teacher
Form 2 East	3	5	0	3	3	1	0	7	1	0	3	5	0	0	28	80.86	-20.82	10.46	-4.08	A	C_teacher
Form 2	3	6	0	3	5	2	0	17	1	0	3	15	0	1	52	26.81	-13.17	1.60	-4.21	A	

Kiswahili

Grade Summary Kiswahili

Form	A	A-	B+	B	B-	C+	C	C-	D+	D	D-	E	X	Y	Entries	Mean Marks	MM Dev	Mean Points	MP Dev	Grade	Subject Teacher
Form 2 West	2	3	0	2	5	0	0	7	0	2	1	4	0	0	24	50.54	-4.75	6.75	-1.13	C	C_teacher
Form 2 East	4	4	0	3	3	3	2	6	0	0	1	6	0	0	28	96.61	-1.25	13.43	-0.71	A	C_teacher
Form 2	6	7	0	5	8	3	2	13	0	2	2	10	0	1	52	34.79	-3.50	3.04	-2.46	A	

Mathematics

Grade Summary Mathematics

Form	A	A-	B+	B	B-	C+	C	C-	D+	D	D-	E	X	Y	Entries	Mean Marks	MM Dev	Mean Points	MP Dev	Grade	Subject Teacher
Form 2 West	0	3	0	0	1	3	1	6	0	1	1	8	0	0	24	41	-22.42	4.63	-4.08	D+	C_teacher
Form 2 East	2	2	0	4	4	1	5	2	0	0	3	9	0	0	28	81.14	-29.25	10.25	-5.79	A	C_teacher
Form 2	2	5	0	4	5	4	6	8	0	1	4	17	0	1	52	28.54	-14.92	1.72	-4.47	A	

Chemistry

Grade Summary Chemistry

Form	A	A-	B+	B	B-	C+	C	C-	D+	D	D-	E	X	Y	Entries	Mean Marks	MM Dev	Mean Points	MP Dev	Grade	Subject Teacher
Form 2 West	2	2	0	0	0	0	0	7	0	2	1	10	0	0	24	37.13	-16.41	4.13	-3.08	D	C_teacher
Form 2 East	2	2	0	3	3	2	8	3	0	0	3	5	0	0	28	81.32	-11.43	10.14	-2.57	A	C_teacher
Form 2	4	4	0	3	3	2	8	10	0	2	4	15	0	1	52	27.61	-8.96	1.57	-3.41	A	

Physics

Grade Summary Physics

Form	A	A-	B+	B	B-	C+	C	C-	D+	D	D-	E	X	Y	Entries	Mean Marks	MM Dev	Mean Points	MP Dev	Grade	Subject Teacher
Form 2 West	2	3	0	3	3	1	2	5	0	0	3	5	0	0	24	48.29	-6.29	6.79	-1.50	C-	C_teacher
Form 2 East	5	1	0	5	5	0	7	1	0	0	4	5	0	0	28	94.82	-0.89	13.54	-0.89	A	C_teacher
Form 2	7	4	0	8	8	1	9	6	0	0	7	10	0	1	52	33.78	-3.79	3.08	-2.60	A	

Biology

Grade Summary Biology

Form	A	A-	B+	B	B-	C+	C	C-	D+	D	D-	E	X	Y	Entries	Mean Marks	MM Dev	Mean Points	MP Dev	Grade	Subject Teacher
Form 2 West	3	0	0	4	4	0	3	3	0	0	4	7	0	0	24	44.13	-10.87	6.33	-1.46	C-	C_teacher
Form 2 East	2	1	0	5	5	1	5	2	0	0	6	6	0	0	28	84.71	-7.40	12.04	-1.39	A	C_teacher
Form 2	5	1	0	9	9	1	8	5	0	0	10	13	0	1	52	30.21	-6.57	2.59	-2.71	A	

HRE

Grade Summary HRE

Form	A	A-	B+	B	B-	C+	C	C-	D+	D	D-	E	X	Y	Entries	Mean Marks	MM Dev	Mean Points	MP Dev	Grade	Subject Teacher
Form 2 West	3	2	0	5	4	0	2	6	0	0	3	3	0	0	24	52.92	2.59	7.75	0.37	C	C_teacher
Form 2 East	4	4	0	5	5	0	3	4	0	0	3	5	0	0	28	100.82	9.68	14.71	1.07		C_teacher
Form 2	7	6	0	10	9	0	5	10	0	0	6	8	0	1	52	36.44	1.07	3.62	-1.64		

IRE

Grade Summary IRE

Form	A	A-	B+	B	B-	C+	C	C-	D+	D	D-	E	X	Y	Entries	Mean Marks	MM Dev	Mean Points	MP Dev	Grade	Subject Teacher
Form 2 West	1	3	0	2	2	0	4	5	0	0	1	8	0	0	24	44.67	-4.91	5.75	-1.29	C-	C_teacher
Form 2 East	5	2	0	5	5	0	6	2	0	0	4	4	0	0	28	94.14	1.96	12.96	0.28	A	C_teacher
Form 2	6	5	0	7	7	0	10	7	0	0	5	12	0	1	52	32.70	-2.74	2.68	-2.25	A	

CRE

Grade Summary CRE

Form	A	A-	B+	B	B-	C+	C	C-	D+	D	D-	E	X	Y	Entries	Mean Marks	MM Dev	Mean Points	MP Dev	Grade	Subject Teacher
Form 2 West	0	1	0	2	2	0	1	10	0	0	1	9	0	0	24	35.92	-18.79	4.67	-3.16	D	C_teacher
Form 2 East	5	1	0	3	3	0	10	2	0	0	3	4	0	0	28	85.54	-12.75	11.21	-3.11	A	C_teacher
Form 2	5	2	0	5	5	0	11	12	0	0	4	13	0	1	52	28.37	-9.88	1.97	-3.57	A	

Geography

Grade Summary Geography

Form	A	A-	B+	B	B-	C+	C	C-	D+	D	D-	E	X	Y	Entries	Mean Marks	MM Dev	Mean Points	MP Dev	Grade	Subject Teacher
Form 2 West	3	4	0	3	3	3	0	8	0	0	0	3	0	0	24	56.58	-4.84	8.13	-1.04	C+	C_teacher
Form 2 East	4	1	0	6	6	0	7	1	0	0	4	5	0	0	28	101.36	-2.53	14.86	-0.82		C_teacher
Form 2	7	5	0	9	9	3	7	9	0	0	4	8	0	1	52	37.48	-3.84	3.75	-2.46		

Business Studies

Grade Summary Business Studies

Form	A	A-	B+	B	B-	C+	C	C-	D+	D	D-	E	X	Y	Entries	Mean Marks	MM Dev	Mean Points	MP Dev	Grade	Subject Teacher
Form 2 West	3	3	0	2	2	2	0	10	0	0	1	3	0	0	24	53.29	1.41	7.17	-0.50	C	C_teacher
Form 2 East	2	4	0	4	4	2	8	2	0	0	2	5	0	0	28	99.43	4.89	13.89	-0.07	A	C_teacher
Form 2	5	7	0	6	6	4	8	12	0	0	3	8	0	1	52	36.18	-0.43	3.27	-2.14	A	

Braille

Grade Summary Braille

Form	A	A-	B+	B	B-	C+	C	C-	D+	D	D-	E	X	Y	Entries	Mean Marks	MM Dev	Mean Points	MP Dev	Grade	Subject Teacher
Form 2 West	4	5	0	0	0	2	4	4	0	0	2	3	0	0	24	57.46	9.88	7.00	-0.21	C+	C_teacher
Form 2 -																					
Form 2	4	5	0	0	0	2	4	4	0	0	2	3	0	1	24	12.37	0.47	-0.25	-2.05	C+	

PERFORMANCE OVER TIME

