



city

room class

date

week number

Revenue
\$1.6bn
↓ -17.83%

Revpar
\$7,406
↓ -17.83%

ADR
\$12.7K
↑ 0.37%

DSRN
2528.0
→ 0.00%

Occupancy
58.4%
↓ -18.13%

Realisation
70.1%
↓ -0.29%

Y-Axis

adr

avg_rating

cancellation%

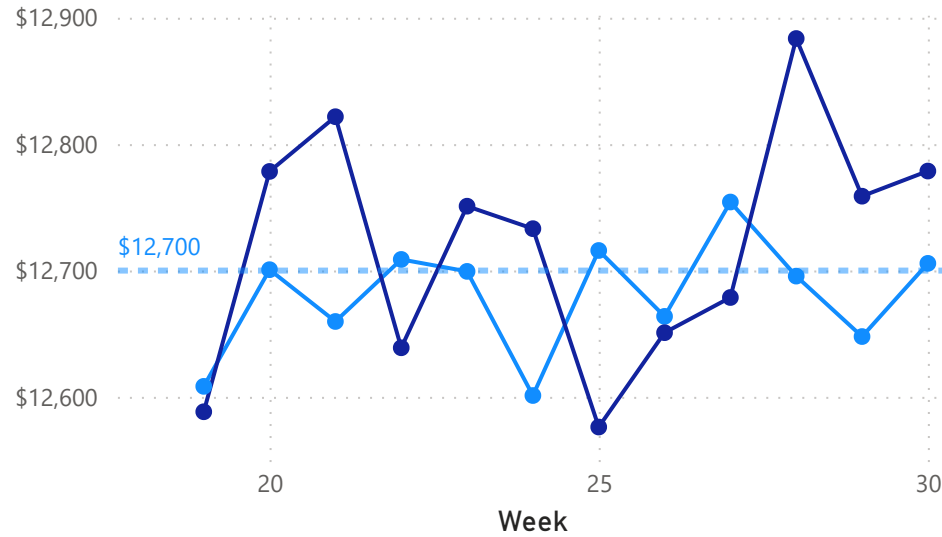
dbrn

dsrcn

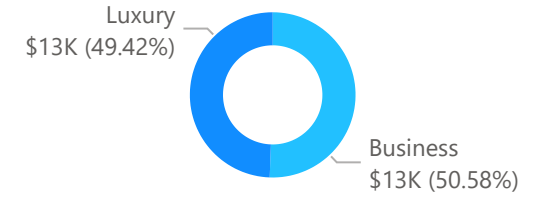
durn

KPI Trend

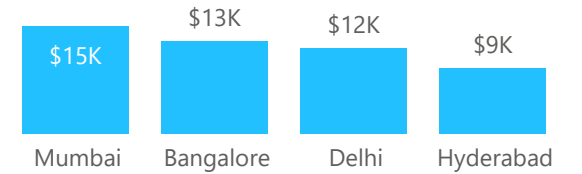
Weekday Weekend



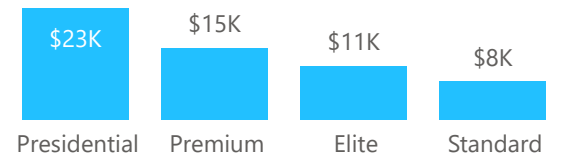
Split by Hotel Category



Split by City



Split by Room Class



Split by Room Class



property_id	property	city	revenue	adr	revpar	rating	dsrcn	dbrn	durn	occ	realisation	cancellation
19558	Atliq Grands	Bangalore	\$50.15M	\$12.4K	\$5.6K	2.36	107.0	48.0	33.5	44.8%	69.8%	24.6%
17564	Atliq Seasons	Mumbai	\$60.57M	\$16.5K	\$7.4K	2.30	97.0	43.6	30.7	44.9%	70.4%	25.1%
Total			\$1,572.72M	\$12.7K	\$7.4K	3.62	2528.0	1475.2	1034.5	58.4%	70.1%	24.9%