

4

3

2

1

F

F

E

E

D

D

C

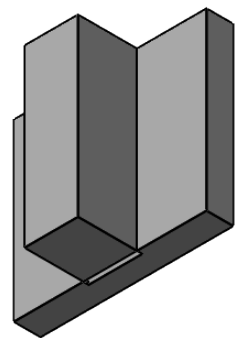
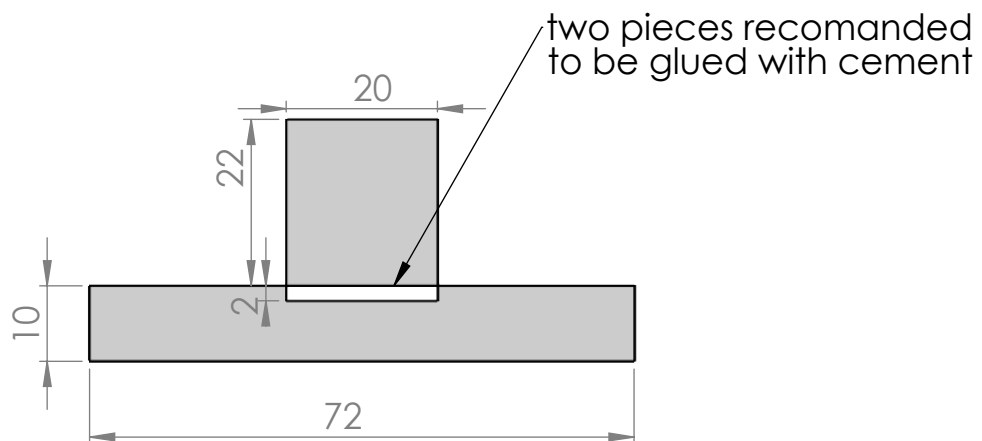
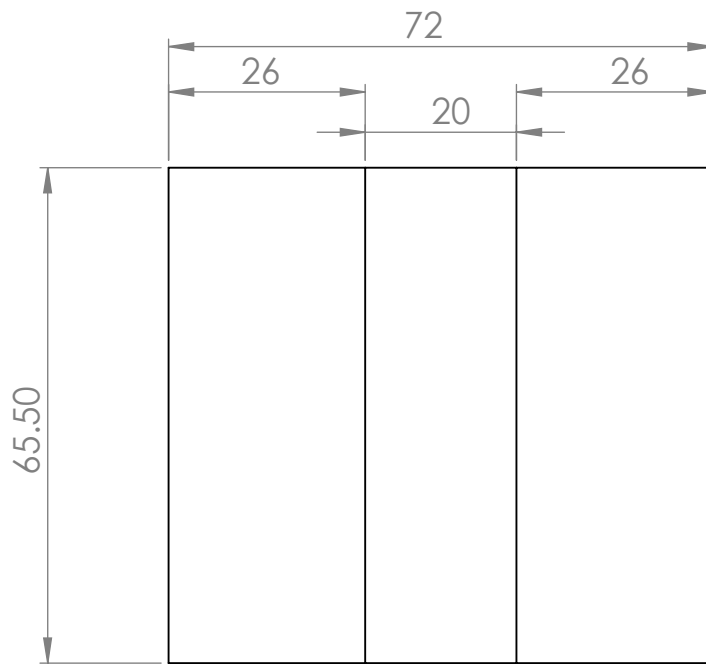
C

B

B

A

A



| | | | | | | | | | | | | | | |
|---|------|--|-----------|---------|---------------------------------|------------------------------------|--|---------------------------|--------|----------|-----------|--|--------------|--|
| UNLESS OTHERWISE SPECIFIED: DIMENSIONS ARE IN MILLIMETERS SURFACE FINISH: TOLERANCES: LINEAR: ANGULAR: | | | | FINISH: | | DEBURR AND BREAK SHARP EDGES | | DO NOT SCALE DRAWING | | REVISION | | | | |
| | | | | | | | | 2X | | | | | | |
| | NAME | | SIGNATURE | | DATE | | | | TITLE: | | | | | |
| DRAWN | XXXX | | | | 5/2/2018 | | | | | | | | | |
| CHK'D | | | | | | | | | | | | | | |
| APPV'D | | | | | | | | | | | | | | |
| MFG | | | | | | | | | | | | | | |
| Q.A | | | | | | | | | | | | | | |
| | | | | | MATERIAL: Perspex | | | DWG NO. inner wall | | A4 | | | | |
| | | | | | | | | | | | | | | |
| | | | | | | | | WEIGHT: | | | SCALE:1:1 | | SHEET 1 OF 1 | |
| | | | | | | | | | | | | | | |