

# Credit Card Customer Report

Qtr 1

Qtr 2

Qtr 3

Qtr 4

Week No

All

Revenue

55.3M

Total Income

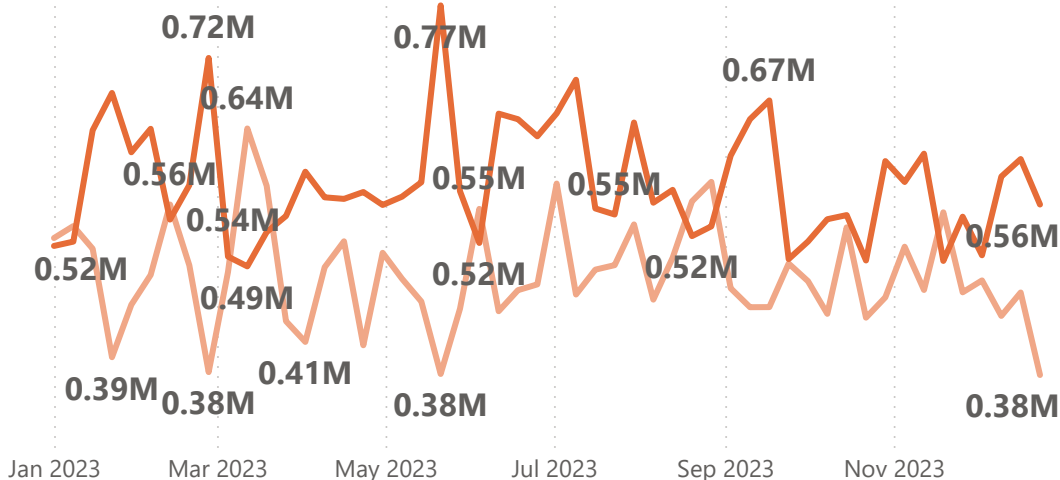
576M

Total Interest

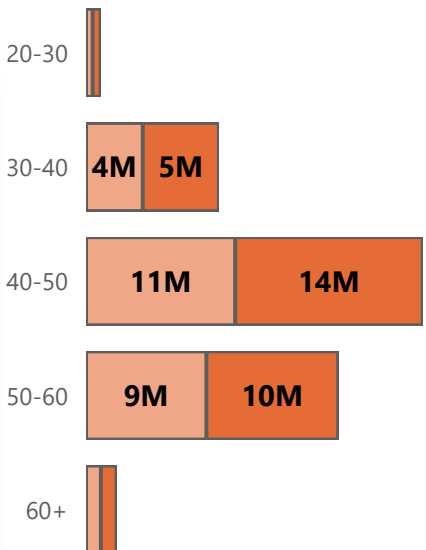
7.8M

CSS

3.19



Age Group



M

30M

F

25M

Low

Med

High

Blue


Gold

Platinum

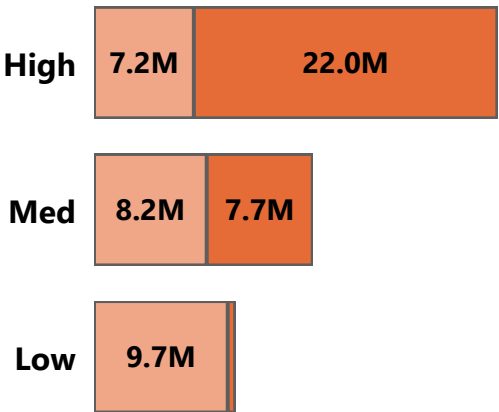
Silver

Education_Level	Sum of Revenue	Sum of Total_Trans_Amt	Sum of Income
Graduate	22.30M	17.95M	232.55M
High School	11.12M	8.93M	116.06M
Unknown	8.48M	6.83M	87.93M
Uneducated	8.19M	6.61M	85.07M
Post-Graduate	2.79M	2.24M	29.23M
Doctorate	2.42M	1.95M	25.07M
Total	55.32M	44.52M	575.91M

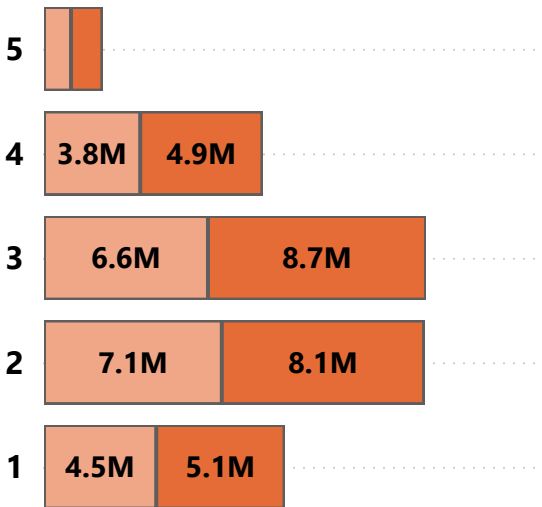
Top 5 States



Income Group



Dependent Count



Educational Background

