

## Restuarant Rating Analysis by By Ifeoluwa Ariyibi

Restaurant Name

All

Price

All

Consumer City

All

Preferred\_Cuisine

98

**Average of Overall\_Rating**  
**1.23**

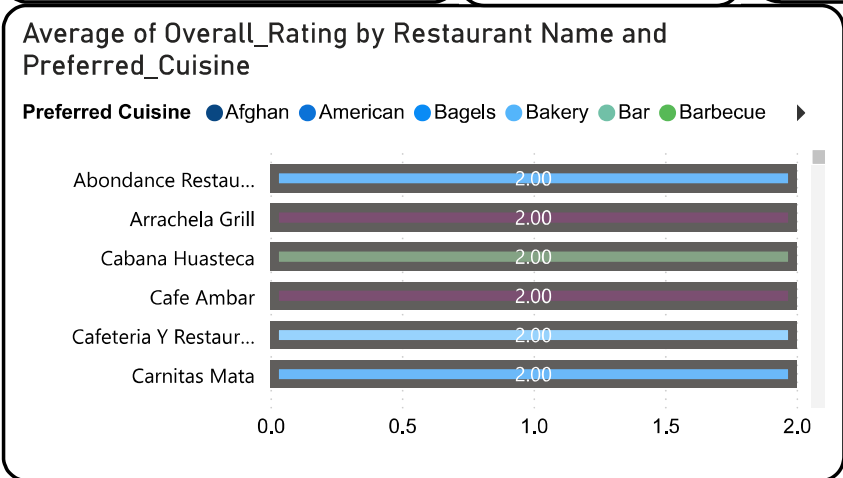
98

## 1.23

### Average of Overall\_Rating by Restaurant Name and Preferred\_Cuisine

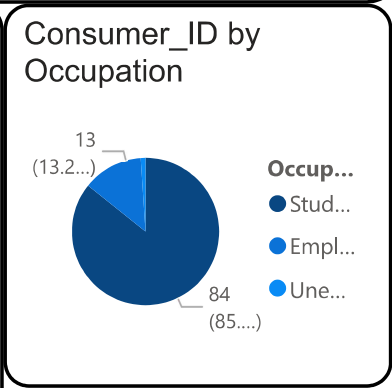
**Preferred Cuisine** ● Afghan ● American ● Bagels ● Bakery ● Bar ● Barbecue ▶

Restaurant Name	Average Overall Rating
Abundance Restau...	2.00
Arrachela Grill	2.00
Cabana Huasteca	2.00
Cafe Ambar	2.00
Cafeteria Y Restaur...	2.00
Carnitas Mata	2.00



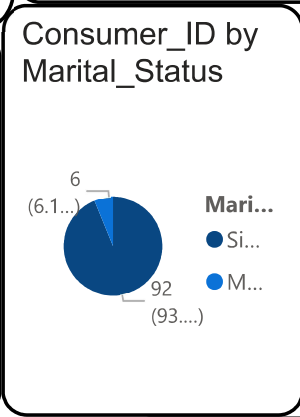
### Consumer\_ID by Occupation

Occupation	Count	Percentage
Student	84	85.4%
Employee	13	13.2%
Unemployed	3	3.4%



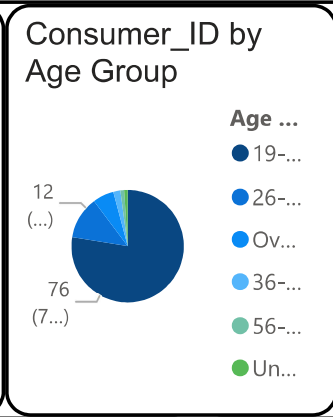
### Consumer\_ID by Marital\_Status

Marital_Status	Count	Percentage
Single	92	93.1%
Married	6	6.1%



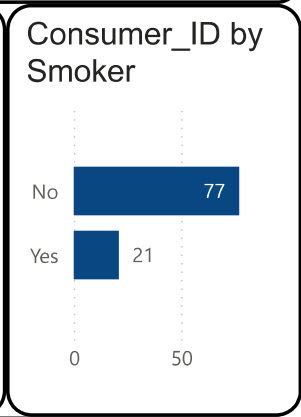
### Consumer\_ID by Age Group

Age Group	Percentage
19-25	76%
26-35	12%
Over 35	7%
36-45	2%
56-65	1%
Under 18	1%



### Consumer\_ID by Smoker

Smoker	Consumer_ID
No	77
Yes	21

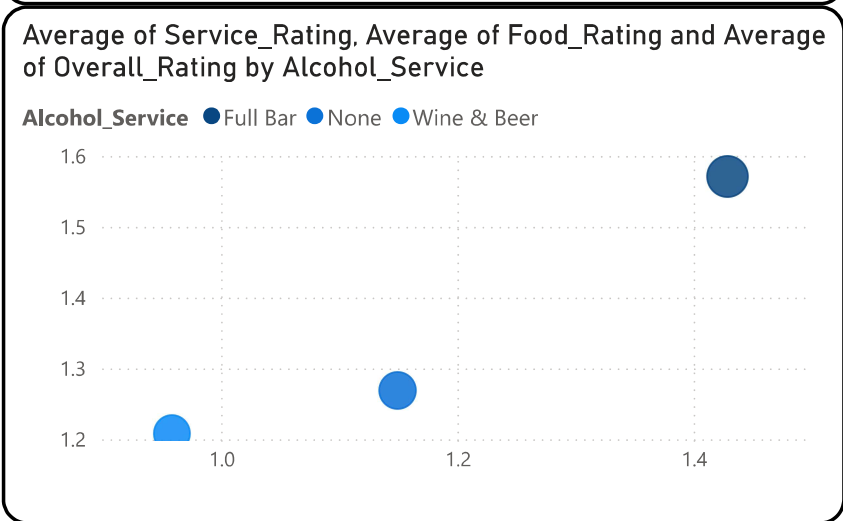


Average of Service\_Rating, Average of Food\_Rating and Average of Overall\_Rating by Alcohol\_Service

Alcohol\_Service

- Full Bar
- None
- Wine & Beer

Alcohol_Service	Average of Service_Rating, Average of Food_Rating and Average of Overall_Rating
Full Bar	1.57
None	1.27
Wine & Beer	1.20



## Restaurant Name by Restaurant City

A map of Mexico with four restaurant locations marked by blue dots and labeled with callout boxes. The locations are San Luis Potosi in the north, Ciudad Victoria in the northeast, Culiacan in the west, and Tijuana in the south. The Gulf of Mexico is labeled to the east. The map is credited to Microsoft Bing.

San Luis Potosi

Ciudad Victoria

Culiacan

Tijuana

Gulf of Mexico

MEXICO

GUATEMALA

Nicaragua

Microsoft Bing

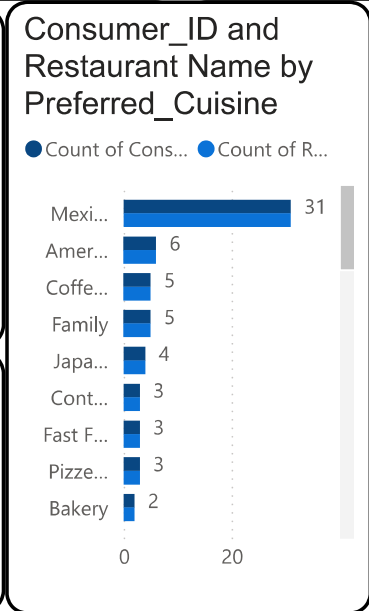
© 2024 Microsoft Corporation



### Consumer\_ID and Restaurant Name by Preferred\_Cuisine

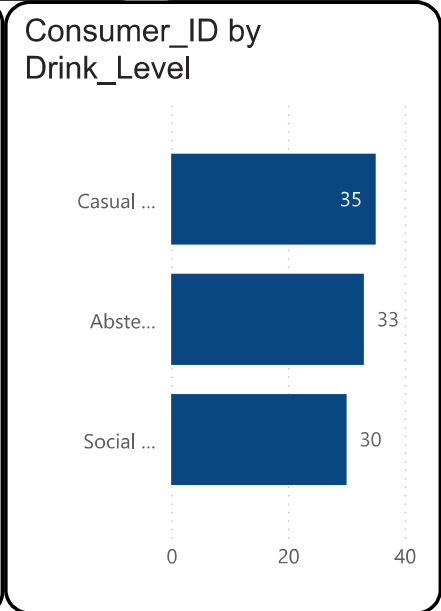
● Count of Cons... ● Count of R...

Cuisine	Count of Cons...	Count of R...
Mexi...	31	31
Amer...	6	6
Coffe...	5	5
Family	5	5
Japa...	4	4
Cont...	3	3
Fast F...	3	3
Pizze...	3	3
Bakery	2	2

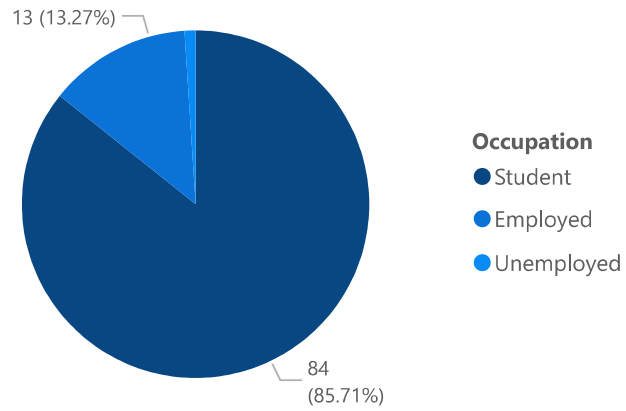


### Consumer\_ID by Drink\_Level

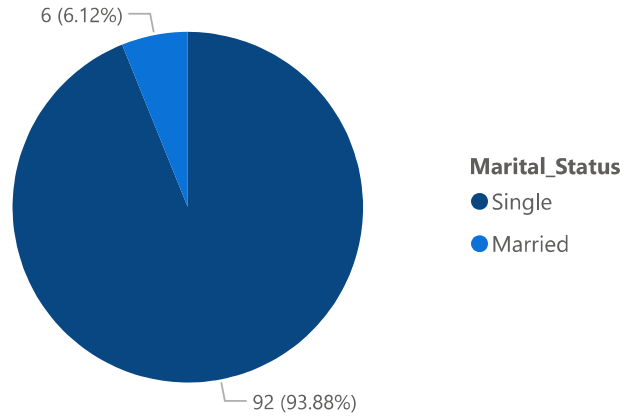
Drink_Level	Consumer_ID Count
Casual ...	35
Abste...	33
Social ...	30



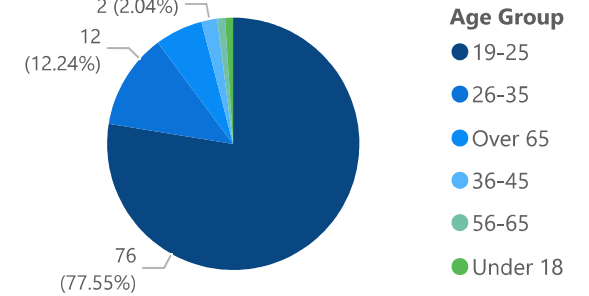
Consumer\_ID by Occupation



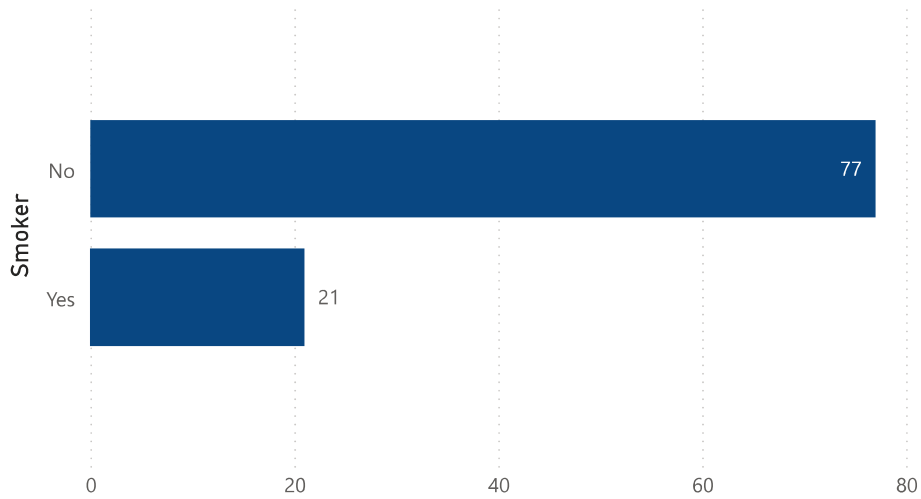
Consumer\_ID by Marital\_Status



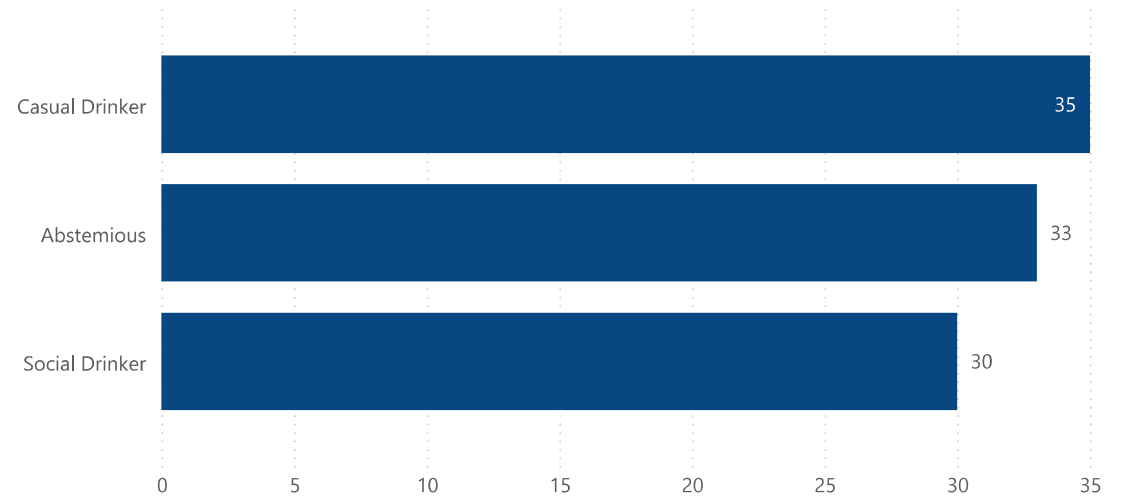
Consumer\_ID by Age Group



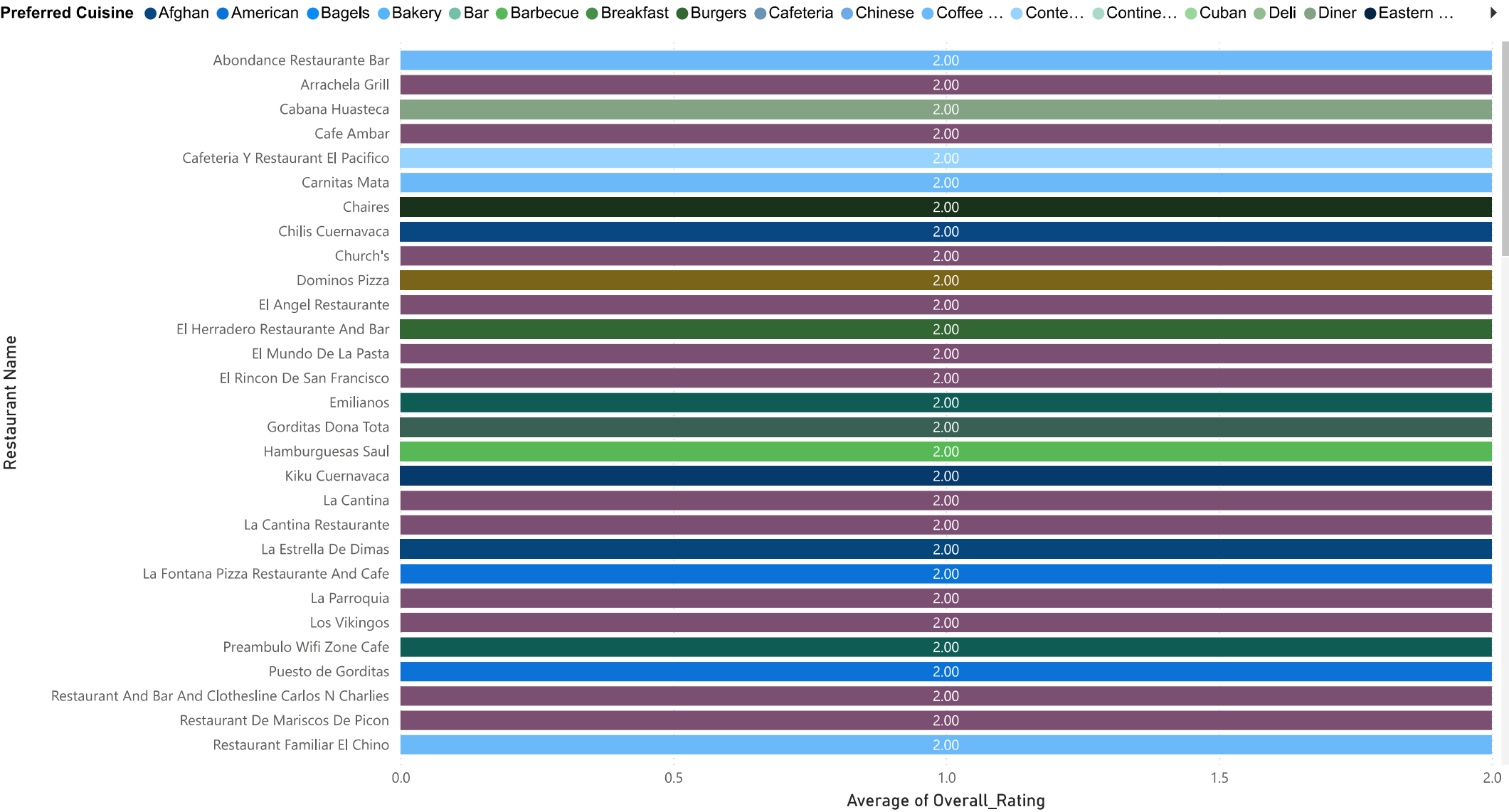
Consumer\_ID by Smoker



Consumer\_ID by Drink\_Level



Average of Overall\_Rating by Restaurant Name and Preferred\_Cuisine



Consumer\_ID and Restaurant Name by Preferred\_Cuisine

Count of Consumer\_ID Count of Restaurant Name

