


## Relatório de mercado 10/10/2022

### 1 - Ações e câmbio

#### 1.1 Fechamento do mercado

Ibovespa	-0.96%
S&P500	-0.65%
Dólar	-2.17%



#### 1.2 Gráficos Ibovespa, S&P500 e Dólar

Ibovespa

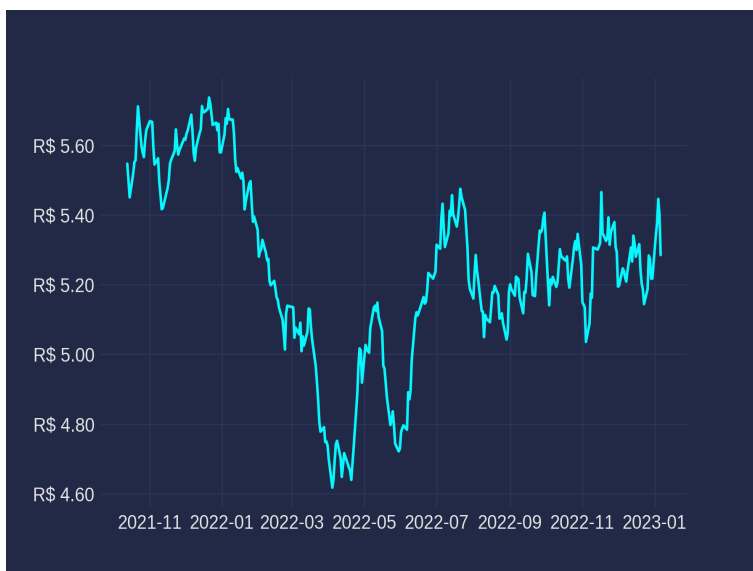


S&P500



## Relatório de mercado 10/10/2022

### Dólar



### 1.3 Rentabilidade mês a mês

	Dec	Jan	Feb	Mar	Apr	May	Jun	Jul	Aug	Sep	Oct	
Ibov	2.85%	7.22%	0.67%	6.06%	-10.1%	3.22%	-11.5%	4.69%	6.16%	0.47%	4.35%	
S&P500	4.64%	-5.51%	-2.9%	3.32%	-8.8%	0.01%	-8.39%	9.11%	-4.24%	-9.34%	0.09%	
Dólar	-0.7%	-4.0%	-4.07%	-7.81%	3.83%	-3.87%	10.77%	-0.95%	-0.18%	4.39%	-2.77%	0.71%


### 1.4 Rentabilidade no ano

Ibovespa	9.54%
S&P500	-24.9%
Dólar	-6.5%

Relatório de mercado 10/10/2022

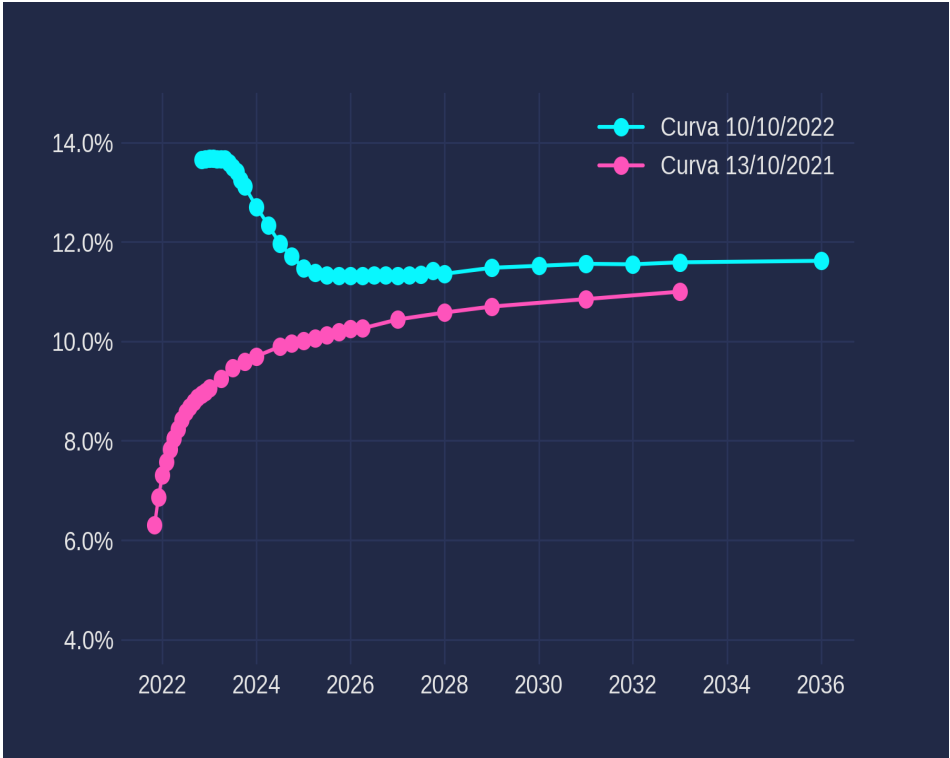
1.5 Volatilidade 12M

Ibovespa	20.46%
S&P500	22.82%
Dólar	15.65%



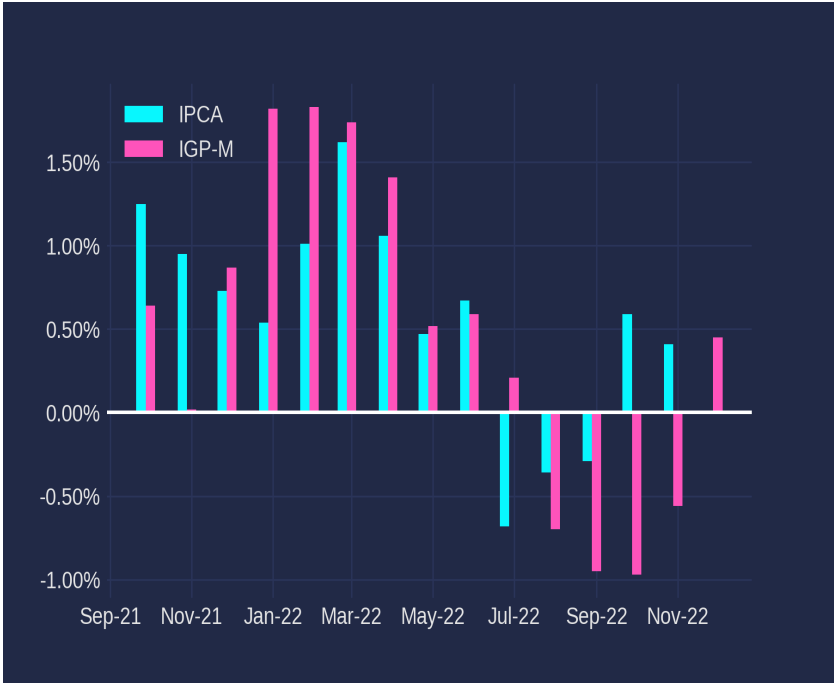
2 - Dados econômicos

2.1 Curva de juros



Relatório de mercado 10/10/2022

2.2 Inflação



2.3 Selic

