

COVID-19 CASES BY COUNTRY

May 12, 2020

PREPARED BY: IJEOMA ODOKO

DATA SOURCES:

<https://www.kaggle.com/sudalairajkumar/novel-corona-virus-2019-dataset>

COVID-19 CASES

May 12, 2020

Updated As of

Country/Region	Confirmed Cases to Date	Active Cases to Date	Closed Cases to Date	Deaths to Date	Recovered Cases to Date	% Closed Cases as Deaths	% Closed Cases as Recovered	Confirmed Cases from previous day	New Confirmed Cases	Death cases from previous day	New Deaths	Recovered Cases previous day	New Recovered cases
United States of America	1,369,334	1,056,684	312,650	82,363	230,287	26.34%	73.7%	1,347,642	21,692	80,670	1,693	232,733	-2,446
Russia	232,243	186,615	45,628	2,116	43,512	4.64%	95.4%	221,344	10,899	2,009	107	39,801	3,711
Spain	228,030	62,130	165,900	26,920	138,980	16.23%	83.8%	227,436	594	26,744	176	137,139	1,841
UK	226,476	193,771	32,705	32,692	13	99.96%	0.0%	223,073	3,403	32,065	627	13	0
Italy	221,216	81,266	139,950	30,911	109,039	22.09%	77.9%	219,814	1,402	30,739	172	106,587	2,452
France	178,343	93,457	84,886	26,994	57,892	31.80%	68.2%	177,541	802	26,646	348	56,829	1,063
Brazil	178,214	93,156	85,058	12,461	72,597	14.65%	85.3%	169,594	8,620	11,653	808	67,384	5,213
Germany	173,171	18,233	154,938	7,738	147,200	4.99%	95.0%	172,576	595	7,661	77	145,617	1,583
Turkey	141,475	38,692	102,783	3,894	98,889	3.79%	96.2%	139,771	1,704	3,841	53	95,780	3,109
Iran	110,767	15,677	95,090	6,733	88,357	7.08%	92.9%	109,286	1,481	6,685	48	87,422	935
China	82,926	104	82,822	4,633	78,189	5.59%	94.4%	82,919	7	4,633	0	78,171	18
India	74,292	47,457	26,835	2,415	24,420	9.00%	91.0%	70,768	3,524	2,294	121	22,549	1,871
Canada	72,419	33,064	39,355	5,300	34,055	13.47%	86.5%	71,264	1,155	5,115	185	33,007	1,048
Peru	72,059	46,678	25,381	2,057	23,324	8.10%	91.9%	68,822	3,237	1,961	96	22,406	918
Belgium	53,779	31,286	22,493	8,761	13,732	38.95%	61.1%	53,449	330	8,707	54	13,697	35
Netherlands	43,183	37,505	5,678	5,529	149	97.38%	2.6%	42,987	196	5,475	54	149	0
Saudi Arabia	42,925	27,404	15,521	264	15,257	1.70%	98.3%	41,014	1,911	255	9	12,737	2,520
Mexico	38,324	8,463	29,861	3,926	25,935	13.15%	86.9%	36,327	1,997	3,573	353	23,100	2,835
Pakistan	34,336	24,787	9,549	737	8,812	7.72%	92.3%	32,081	2,255	706	31	8,555	257
Chile	31,721	17,261	14,460	335	14,125	2.32%	97.7%	30,063	1,658	323	12	13,605	520
Ecuador	30,419	24,659	5,760	2,327	3,433	40.40%	59.6%	29,509	910	2,145	182	3,433	0
Switzerland	30,380	1,713	28,667	1,867	26,800	6.51%	93.5%	30,344	36	1,845	22	26,800	0
Portugal	27,913	23,737	4,176	1,163	3,013	27.85%	72.2%	27,679	234	1,144	19	2,549	464
Sweden	27,272	18,988	8,284	3,313	4,971	39.99%	60.0%	26,670	602	3,256	57	4,971	0
Qatar	25,149	22,116	3,033	14	3,019	0.46%	99.5%	23,623	1,526	14	0	2,840	179
Belarus	24,873	17,757	7,116	142	6,974	2.00%	98.0%	23,906	967	135	7	6,531	443
Singapore	24,671	20,799	3,872	21	3,851	0.54%	99.5%	23,822	849	21	0	3,225	626
Ireland	23,242	4,644	18,598	1,488	17,110	8.00%	92.0%	23,135	107	1,467	21	17,110	0
World	4,261,955	2,476,577	1,785,378	291,964	1,493,414	16.35%	83.6%	4,177,504	84,451	286,330	5,634	1,456,209	37,205

COVID-19 CASES

May 12, 2020

Updated As of

Confirmed Cases, Deaths, New Confirmed Cases, New Deaths by Country/Region



POWERED BY
esri



CUMULATIVE COVID-19 CASES BY DATE

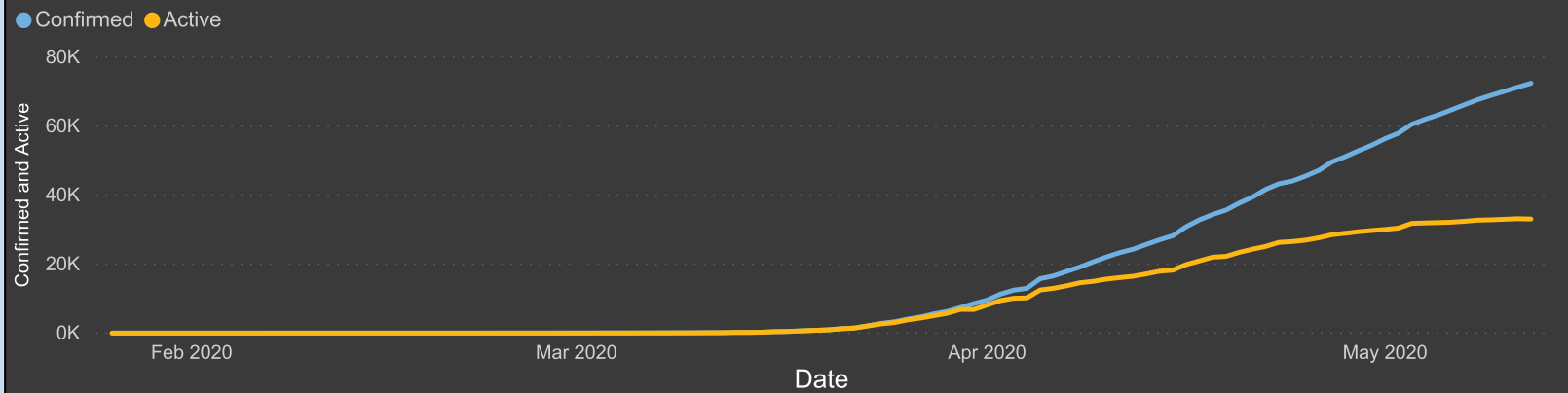
May 12, 2020

Updated As of

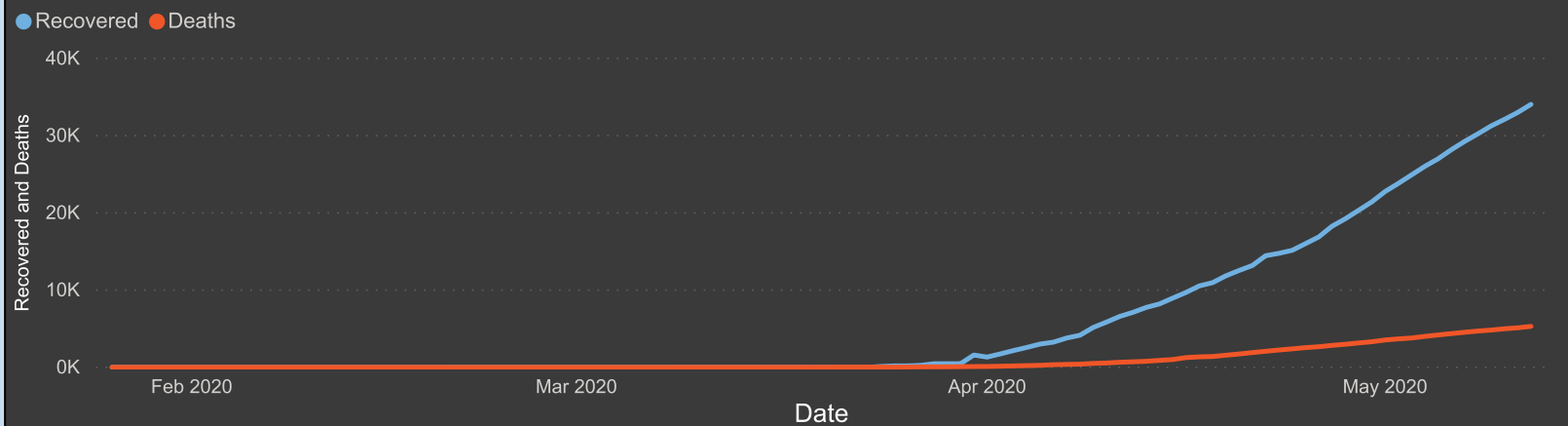
Country/Region

- ☐ Azerbaijan
- ☐ Afghanistan
- ☐ Albania
- ☐ Algeria
- ☐ American Samoa
- ☐ Andorra
- ☐ Angola
- ☐ Anguilla
- ☐ Antigua and Barbuda
- ☐ Argentina
- ☐ Armenia
- ☐ Aruba
- ☐ Australia
- ☐ Austria
- ☐ Azerbaijan
- ☐ Bahamas
- ☐ Bahrain
- ☐ Bangladesh
- ☐ Barbados
- ☐ Belarus
- ☐ Belgium
- ☐ Belize
- ☐ Benin
- ☐ Bermuda
- ☐ Bhutan
- ☐ Bolivia
- ☐ Bosnia and Herzegovina
- ☐ Botswana
- ☐ Brazil
- ☐ British Virgin Islands

Confirmed Cases and Active Cases by Date



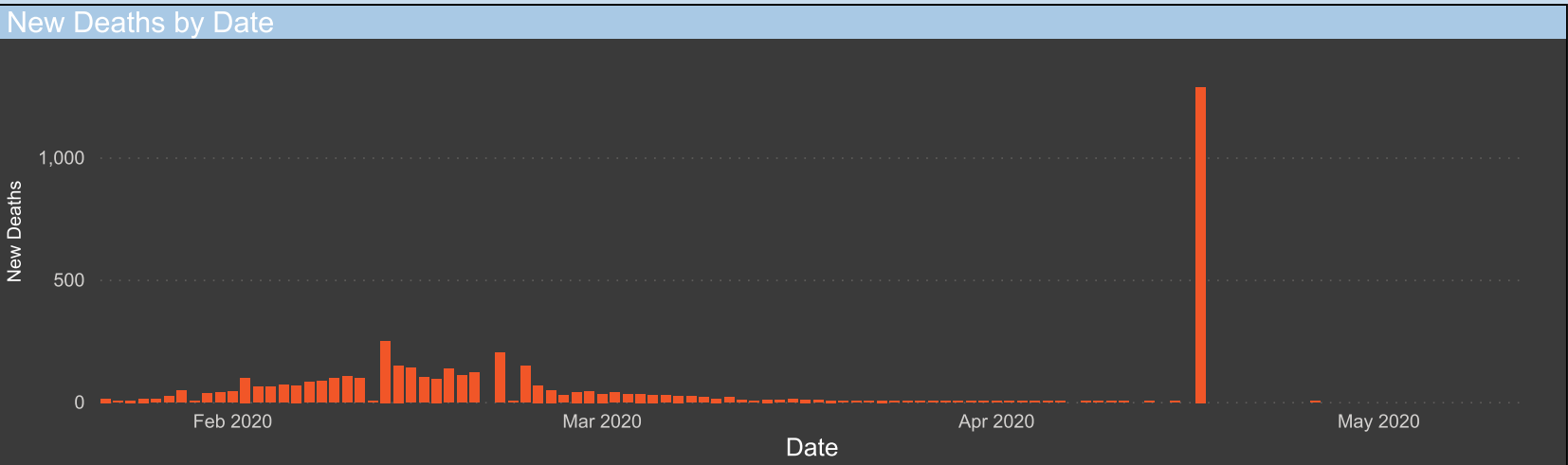
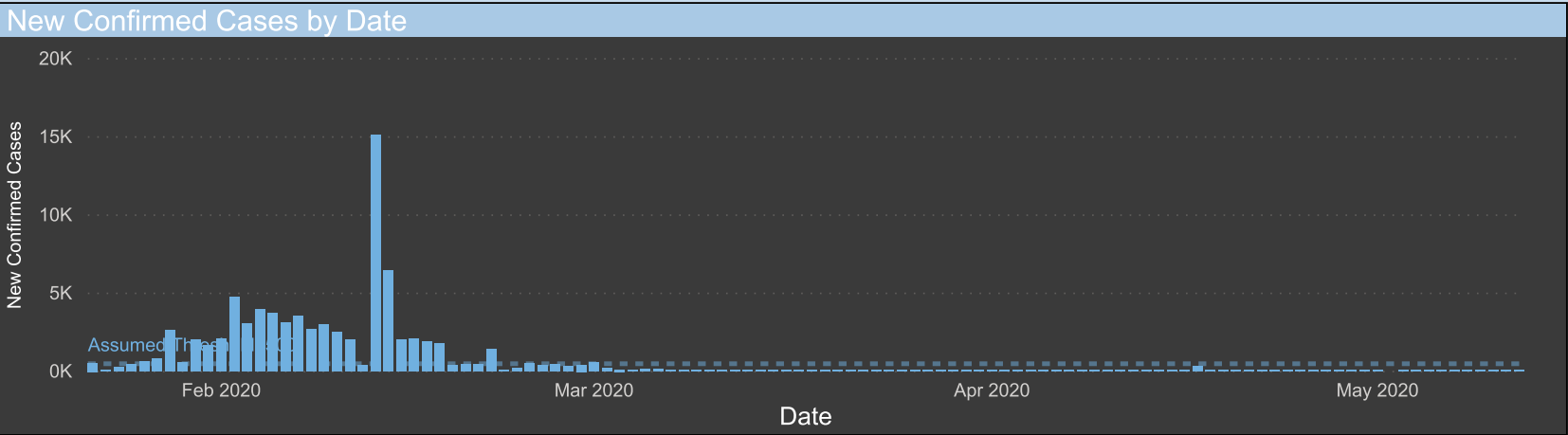
Recovered and Deaths by Date



NEW COVID-19 CASES BY DATE

May 12, 2020
Updated As of

- Country/Region
- ☐ Azerbaijan
 - ☐ Afghanistan
 - ☐ Albania
 - ☐ Algeria
 - ☐ American Samoa
 - ☐ Andorra
 - ☐ Angola
 - ☐ Anguilla
 - ☐ Antigua and Barbuda
 - ☐ Argentina
 - ☐ Armenia
 - ☐ Aruba
 - ☐ Australia
 - ☐ Austria
 - ☐ Azerbaijan
 - ☐ Bahamas
 - ☐ Bahrain
 - ☐ Bangladesh
 - ☐ Barbados
 - ☐ Belarus
 - ☐ Belgium
 - ☐ Belize
 - ☐ Benin
 - ☐ Bermuda
 - ☐ Bhutan
 - ☐ Bolivia
 - ☐ Bosnia and Herzegovina
 - ☐ Botswana
 - ☐ Brazil
 - ☐ British Virgin Islands



COVID-19 CLOSED CASES

3,313

Confirmed Cases to Date

1,432

Closed Cases to Date

29.68%

% Closed Cases as Deaths

70.3%

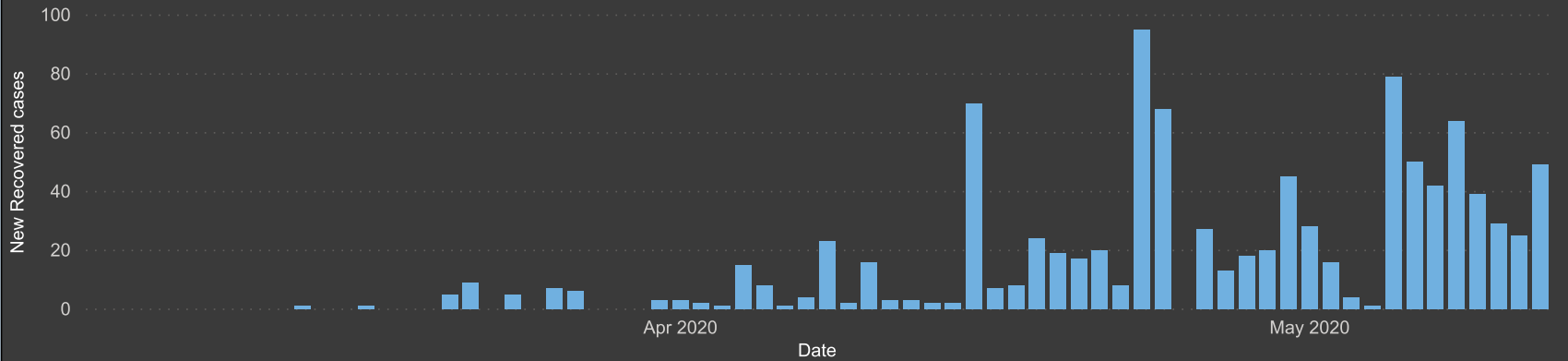
% Closed Cases as Recovered

May 12, 2020

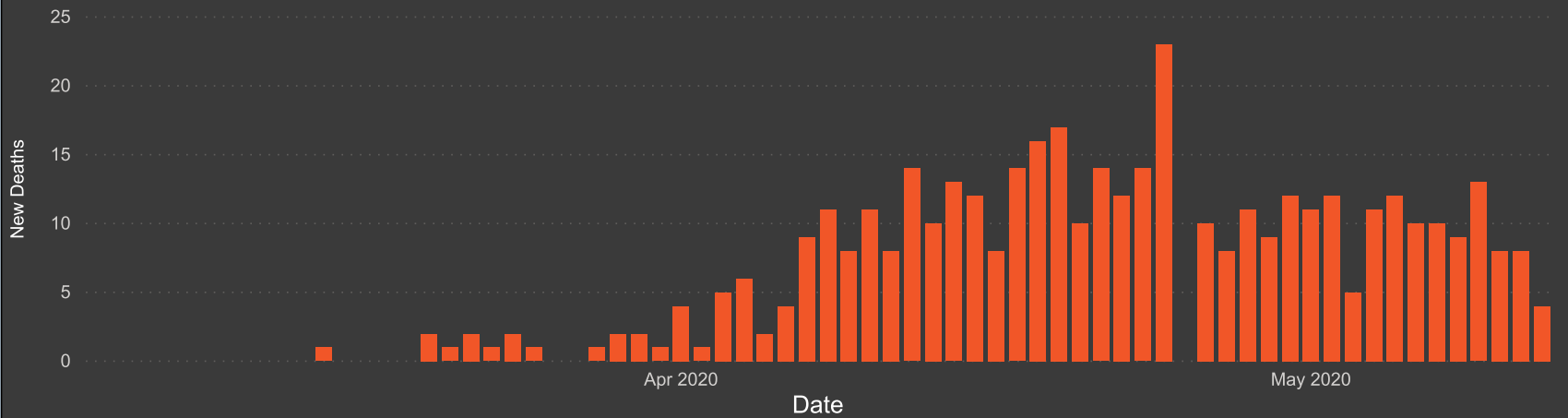
Updated As of

- Country/Region
- ☐ Azerbaijan
 - ☐ Afghanistan
 - ☐ Albania
 - ☐ Algeria
 - ☐ American Samoa
 - ☐ Andorra
 - ☐ Angola
 - ☐ Anguilla
 - ☐ Antigua and Barbuda
 - ☐ Argentina
 - ☐ Armenia
 - ☐ Aruba
 - ☐ Australia
 - ☐ Austria
 - ☐ Azerbaijan
 - ☐ Bahamas
 - ☐ Bahrain
 - ☐ Bangladesh
 - ☐ Barbados
 - ☐ Belarus
 - ☐ Belgium
 - ☐ Belize
 - ☐ Benin
 - ☐ Bermuda
 - ☐ Bhutan
 - ☐ Bolivia
 - ☐ Bosnia and Herzegovina
 - ☐ Botswana
 - ☐ Brazil

New Recovered cases by Date



New Deaths by Date



COVID-19 Cases by Country or Region

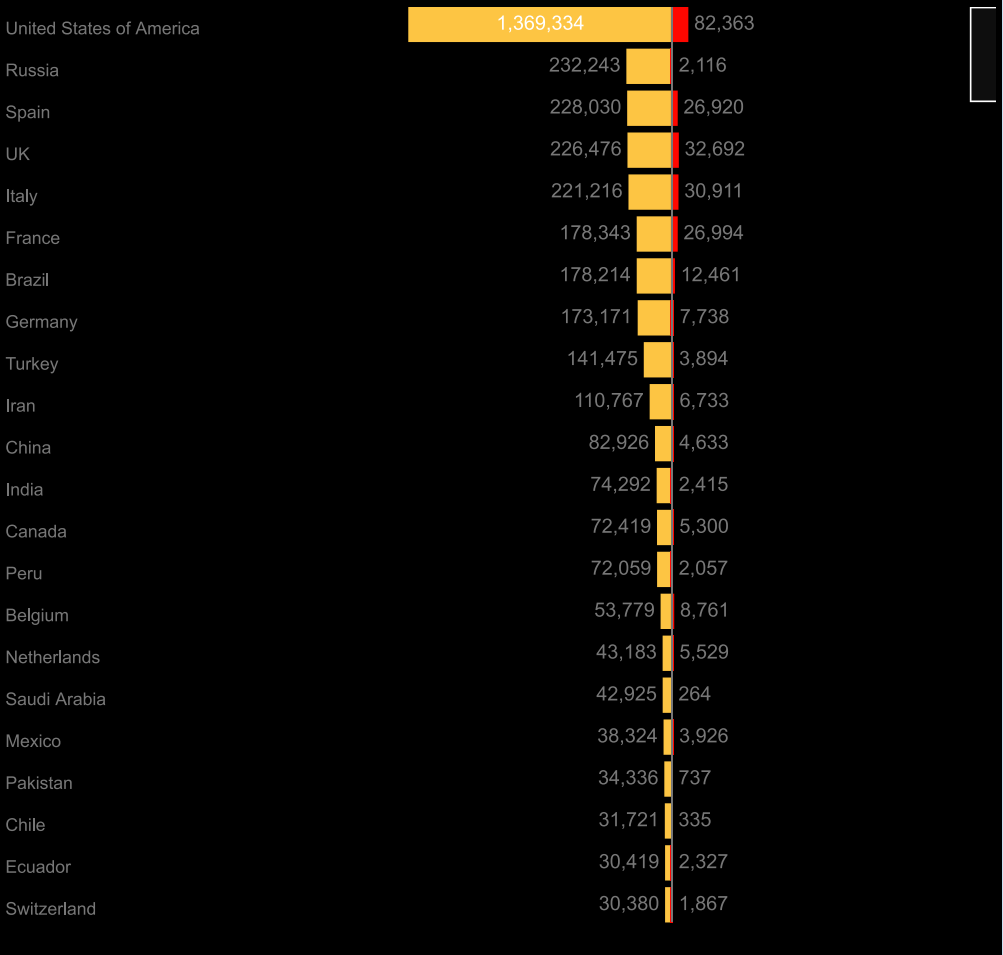
4,261,955
Confirmed Cases

291,964
Deaths

1,493,414
Recovered Cases

May 12, 2020
Updated As of

Confirmed Cases and Deaths by Country/Region



Recovered Cases and Deaths by Country/Region

