

HR Dashboard

Full Insight

Total Employees

1,470

Male

882
60%

Female

588
40%

Due for promotion

72

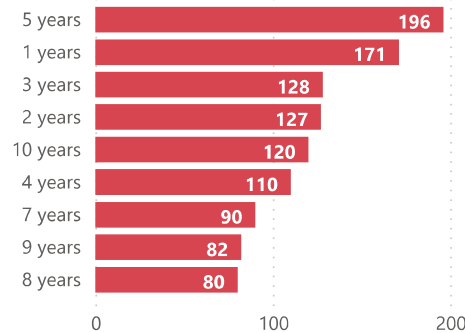
4.9%

Not due for promotion

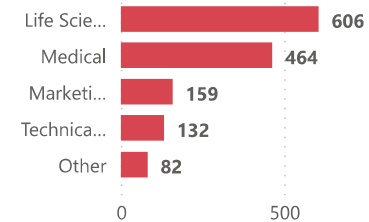
1,398

95.1%

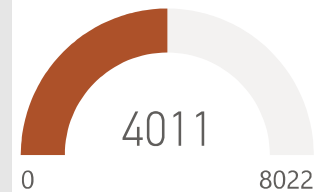
Service year



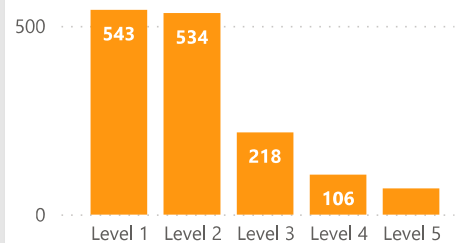
Total Emp by EducationField



Job Satisfaction



Total Emp by Job Levels



Total Emp by Distance status

