







Covid-19 Visualization

Group 1 - Data Modeling

Group Members:

-  Diksha Rajesh Agrawal
-  Ankit Ankit
-  Mayank Goswami
-  Venkata Narasimha Sri Dattu Manapragada
-  Chockalingam Meyyappan
-  Alex Wang

Story Telling

1. Does responsive time effect the number of confirmed cases?
2. How long did it take for people to treat corona virus seriously?
3. Does Covid-19 affect crime rate?

COVID-19 Impact	
Grain	One row represents the daily impact of COVID-19 for a location worldwide.
Data	1. Testing Kits 2. Crime 3. Symptoms 4. Government Response Data

